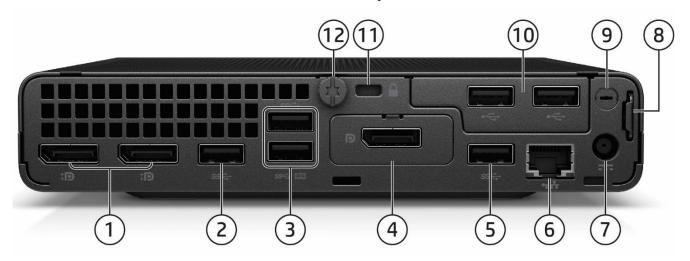
HP EliteDesk 805 G6 Desktop Mini Business PC



- Type-C[™] SuperSpeed USB 10Gbps signaling rate (charge support up to 5V/3A)
- 2. Type-A SuperSpeed USB 10 Gbps signaling rate
- 3. Type-A SuperSpeed USB 10 Gbps signaling rate (charge support up to 5V/3A)
- 4. Universal Audio Jack with CTIA headset support
- 5. Dual-state power button
- 6. Hard Drive activity light



HP EliteDesk 805 G6 Desktop Mini Business PC



- 1. (2) DisplayPort™ 14
- 2. Type-A SuperSpeed USB 10Gbps signaling rate
- 2x Type-A SuperSpeed USB 5Gbps signaling rate 3. (Supporting wake from S4 with keyboard/mouse connected and enabled in BIOS)
- (1) Flex Port 1*, choice of:
 - DisplayPort™ 1.4 (shown here installed)
 - HDMI 2.0a
 - VGA
 - 2.5 GbE Ethernet NIC
- (2) Type A SuperSpeed USB 5Gbps signaling rate
- Type-C® SuperSpeed USB 10Gbps signaling rate port w/Alt Mode DisplayPort™
- Fiber NIC (1Gbps or 100 MBps)

- 6. **RJ-45 Network Adapter**
- 7. Power connector
- Retractable Padlock Loop 8.
- 9. External WLAN antenna opening
- 10. (1) Flex Port 2, choice of:
 - VR Ready NVIDIA GTX 1660 Ti discrete GPU
 - (2) Type-A Hi-Speed USB 480Mbps signaling rate port (shown here installed)
 - Serial
- 11. Standard cable lock slot (10mm)
- 12. Cover release thumbscrew

Type-A SuperSpeed USB 10Gbps signaling rate

Not Shown

Slots (1) internal M.2 WLAN (2230 connector)

(2) internal M.2 SSD storage (2280 connector)

Bays (1) 2.5- inch SATA drive Bay Mounting VESA 100 mounting system integrated on


bottom of PC chassis

Support for:

- VESA Sleeve standalone
- Quick Release Bracket
- B300/B500 Mounting bracket
- Integrated Work Center Stand


*NOTE: Availability depends on model

HP EliteDesk 805 G6 Small Form Factor Business PC



- 1. 9.5mm slim optical drive (optional)
- 2. SD 4 media card reader (optional)
- 3. USB-C® SuperSpeed USB 10Gbps signaling rate (charge support up to 5V/3A)
- 4. (2) Type A SuperSpeed USB 10Gbps signaling rate
- (2) Type A SuperSpeed USB 5Gbps signaling rate (fast charging)
- 6. Universal Audio Jack with CTIA headset support
- 7. Dual-state power button
- 8. Hard Drive activity light

HP EliteDesk 805 G6 Small Form Factor Business PC



- 1. Audio line-out connector
- 2. (2) DisplayPort™ 1.4
- 3. Optional serial port (shown here installed)
- 4. Standard lock slot
- 5. Optional Flex Port, choice of:
 - DisplayPort™ 1.4
 - HDMI 2.0a (shown here installed)
 - VGA
 - Serial
- (2) Type A SuperSpeed USB 5Gbps signaling rate
- Type-C[®] SuperSpeed USB 10Gbps signaling rate port w/Alt Mode DisplayPort™

- 6. RJ-45 Network Adapter
- 7. 2x Type A Hi-Speed USB 480MBps signaling rate (one with wake from keyboard)
- 8. 3x Type A SuperSpeed USB 5Gbps signaling rate
- 9. Power connector

Slots

- (1) PCI Express x16 graphics connectors
- (1) PCI Express x4
- (1) internal M.2 WLAN (2230 connector)
- (2) internal M.2 SSD storage (2280 connector)

Rave

- (1) 3.5" internal storage drive bay (convertible to two 2.5", requiring adapter supplied from factory only)
- (1) 9.5mm slim optical drive bay



Standard Features and Configurable Components (availability may vary by country)

AT A GLANCE

- Choice of two form factors: Small Form Factor and Desktop Mini
- HP developed and engineered UEFI V2.7 BIOS supporting security, manageability and software image stability
- AMD® Ryzen™ PRO 4000 series processors with Radeon™ Vega Graphics¹
- Support for up to 7 monitors on DM² and 6 monitors on SFF via two standard DisplayPort™ 1.2, a configurable flex port for video and a discrete graphics card.⁷
- Configurable flex port provides the following choices: HDMI 2.0a, VGA, DisplayPort™ 1.4, USB Type-C™ with DisplayPort™ 1.2 for all platforms; 2nd serial or dual USB Type-A for SFF, USB Type-C™ with DisplayPort™ 1.2 with 100W Power Delivery for DM and discrete graphics with Display Port™ 1.4 for DM with 35W (see Ports section for port availability by platform).
- 2nd flex port available for DMs with the choice of Serial and dual USB Type-A.
- Intel® Wi-Fi® 6 + BT5 (802.11AX 2x2)³
- DDR4 Synchronous Dynamic Random Access Memory (SDRAM) (Transfer rates up to 3200 MT/s)⁶
- Compatibility with HP Mini-In-One 24 Display⁴ (DM)
- Configurable NVIDIA® GeForce®VR ready discrete graphics card with (3) Mini DisplayPort™ and (1) micro-HDMI video port for DM to support up to (7) monitors with minimum 4K resolution.⁷
- Configurable NVIDIA® Quadro® discrete graphics card with (3) Mini DisplayPort™ for SFF to support up to (6) monitors with minimum 4K resolution.^{2,7}
- Compatible with HP Reverb VR Headset (DM)
- Models can be configured with multiple data drives in a RAID array and support RAID 1 configured from factory.
- Industry-standard AMD® DASH manageability with full featured KVM
- Enhanced security with HP Security Suite (Refer to Security Section for details)
- ENERGY STAR® certified. EPEAT® 2019 registered where applicable. EPEAT® registration varies by country. See http://www.epeat.net for registration status by country. According to IEEE 1680.1-2018.
- CCC, CECP and SEPA Certified
- TCO certified
- PC chassis and all internal components and modules are manufactured with low halogen content⁵
- Dust filter available (SFF and DM 35W)
- Protected by HP Services, including limited warranties up to 3-3-3 (terms and conditions vary by country; certain restrictions and exclusions apply); Care Packs available with up to 5 years Next Business Day Onsite Hardware Support
- Compliance with CE (Class B) / FCC (Class B) / UL (UL60950-1/UL62368-1) / CSA (CSA C22.2 No.62368-1-14) / ICES-003 / CCC / VCCI (Class B) / KCC (Class B)
- Fiber NIC (100Mbps and 1Gbps) cards would not be available in some selected European countries and Korea.
- 1. Multicore is designed to improve performance of certain software products. Not all customers or software applications will necessarily benefit from use of this technology. Performance and clock frequency will vary depending on application workload and your hardware and software configurations. AMD's numbering is not a measurement of clock speed.
- 2. Only available on Desktop Minis with 35W processor.
- 3. Wireless access point and Internet service required and sold separately. Availability of public wireless access points limited. Wi-Fi® 6 is backwards compatible with prior 802.11 specs. The specifications for Wi-Fi® 6 (802.11ax) may affect the ability of the PC to communicate with other 802.11ax devices.
- 4. HP Mini-in-One 24 Display sold separately. PC must be configured with optional USB Type-C™ with DisplayPort™ 1.2 with 100W Power Delivery
- 5. External power supplies, power cords, cables and peripherals are not Low Halogen. Service parts obtained after purchase may not be low halogen.
- 6. Transfer rates determined by processor and memory configuration
- 7. Configurable VGA port does not support 4K resolution.

NOTE: See important legal disclosures for all listed specs in their respective features sections.



Standard Features and Configurable Components (availability may vary by country)

PRODUCT NAME

HP EliteDesk 805 G6 Desktop Mini Business PC HP EliteDesk 805 G6 Small Form Factor Business PC

OPERATING SYSTEM

Preinstalled Windows® 10 Pro 64¹ - HP recommends Windows 10 Pro¹

Windows® 10 Pro 64 (National Academic License)2

Windows® 10 Home 641

Windows® 10 Home Single Language 64¹ Windows® 10 Enterprise 64 (Web support)¹

FreeDos

1. Not all features are available in all editions or versions of Window. Systems may require upgraded and/or separately purchased hardware, drivers, software or BIOS update to take full advantage of Windows functionality. Windows 10 is automatically updated, which is always enabled. ISP fees may apply and additional requirements may apply over time for updates. See http://www.windows.com/.

2. Some devices for academic use will automatically be updated to Windows 10 Pro Education with the Windows 10 Anniversary Update. Features vary; see https://aka.ms/ProEducation for Windows 10 Pro Education feature information.

SUPPORTED VERSIONS

HP tested Windows 10, version 1809 on this platform. For testing information on newer versions of Windows 10, please see https://support.hp.com/document/c05195282

CHIPSET

	<u>DM</u>	<u>SFF</u>
AMD® PRO 565	X	X



Standard Features and Configurable Components (availability may vary by country)

PROCESSORS¹

AMD® Ryzen™ 4000 series Desktop Processors with PRO technologies and integrated AMD® Radeon™ Graphics	<u>DM</u>	<u>SFF</u>
AMD Ryzen™ 7 PRO 4750G Processor (8C/16T, 12 MB cache, 4.4GH Boost) 65W	Х	Х
AMD Ryzen™ 7 PRO 4750GE Processor (8C/16T, 12MB cache, 4.3GHz Boost) 35W	Х	
AMD Ryzen™ 5 PRO 4650G Processor (6C/12T, 11MB cache, 4.2GHz Boost) 65W	X	Х
AMD Ryzen™ 5 PRO 4650GE Processor (6C/12T, 11MB cache, 4.2GHz Boost) 35W	Х	
AMD Ryzen™ 3 PRO 4350G Processor (4C/8T, 6MB cache, 4.0GHz Boost) 65W	X	Х
AMD Ryzen™ 3 PRO 4350GE Processor (4C/8T, 6MB cache, 4.0GHz Boost) 35W	Х	

^{1.} Multi-core is designed to improve performance of certain software products. Not all customers or software applications will necessarily benefit from use of this technology. Performance and clock frequency will vary depending on application workload and your hardware and software configurations. AMD's numbering is not a measurement of clock speed.



Standard Features and Configurable Components (availability may vary by country)

GRAPHICS

System Integrated Graphics	<u>DM</u>	<u>SFF</u>
AMD® Radeon™ Graphics	Х	Х
Optional Discrete Graphics Solutions	<u>DM</u>	<u>SFF</u>
AMD® Radeon™ RX 550X 4GB 1DP 1 HDMI Graphics Card		X
AMD® Radeon™ R7 430 2GB GDDR5 64bit DP+VGA1		Х
AMD® Radeon™ R7 430 2GB GDDR5 64bit 2DP		X
NVIDIA® Quadro® P400 2GB mdp to DVI GFX		Х
NVIDIA® Quadro® P400 2GB mdp to DP GFX		Х
NVIDIA® GeForce® GT1660Ti 6GB 3mDP Micro HDMI ²	Х	

^{1.}Not available in all regions.

^{2.} Only available on the Desktop Mini with 35W Processor

dapters and Cables	<u>DM</u>	<u>SFF</u>
HP DisplayPort™ Cable	Х	X
HP DisplayPort™ to DVI-D Adapter	X	X
HP DisplayPort™ to HDMI 4K Adapter	X	X
HP DisplayPort™ to VGA Adapter	X	X
HP USB to Serial Port Adapter	Х	Х
HP USB-C® to HDMI 4K Adapter	X	X
HP USB-C® to DisplayPort Adapter	X	X
HP DVI Cable	X	X
Micro HDMI to HDMI Adapter	X	
Mini DisplayPort to DisplayPort Adapter	Х	

STORAGE

3.5 inch SATA Hard Disk Drives (HDD)	<u>DM</u>	<u>SFF</u>
HDD 500GB 7200RPM 3.5in		X
HDD 1TB 7200RPM SATA-3 3.5in		X
HDD 2TB 7200RPM SATA-3 3.5in		Х

.5 inch SATA Hard Disk Drives (HDD)	<u>DM</u>	<u>SFF</u>
HDD 1TB 5400RPM 2.5in	Х	X
HDD 2TB 5400RPM 2.5in	Х	X
HDD 500GB 7200RPM 2.5in	Х	X
HDD 1TB 7200RPM 2.5in	Х	X
HDD 500GB 7200RPM 2.5in Self Encrypted Drive OPAL2	Х	X
HDD 500GB 7200RPM 2.5in Federal Information Processing Standard	Х	X



Standard Features and Configurable Components (availability may vary by country)

PCIe NMVe Solid State Drives (SSD)	<u>DM</u>	<u>SFF</u>
256GB M.2 2280 PCIe NVMe SSD	Х	Х
512GB M.2 2280 PCIe NVMe SSD	Х	Х
128GB M.2 2280 PCIe NVMe Three Layer Cell SSD	X	Х
256GB M.2 2280 PCIe NVMe Three Layer Cell SSD	Х	Х
512GB M.2 2280 PCIe NVMe Three Layer Cell SSD	Х	Х
1TB M.2 2280 PCIe NVMe Three Layer Cell SSD	Х	Х
2TB M.2 2280 PCIe NVMe Three Layer Cell SSD	Х	Х
256GB M.2 2280 PCIe NVMe Self Encrypted OPAL2 Three Layer Cell SSD	X	Х
512GB M.2 2280 PCIe NVMe Self Encrypted OPAL2 Three Layer Cell SSD	Х	Х

Optical Disc Drives	<u>DM</u>	<u>SFF</u>
HP 9.5mm Slim DVD-ROM Drive		X
HP 9.5mm Slim DVD Writer Drive		X
HP 9.5mm Slim Blu-Ray Writer Drive		X

Media Card Reader	<u>DM</u>	<u>SFF</u>
SD 4.0 with 5-in-1 Interface (Supports SD, SDXC, SDHC, UHS-I, UHS-II)		X

NOTE: For hard drives and solid state drives, GB = 1 billion bytes. TB = 1 trillion bytes. Actual formatted capacity is less. Up to 36 GB (for Windows 10) of system disk is reserved for the system recovery software.

MEMORY^{1,2}

Max Memory Configuration	<u>DM</u>	<u>SFF</u>
DDR4-3200 (Transfer rates up to 3200 MT/s), 64 GB, 2 SODIMM	X	
DDR4-3200 (Transfer rates up to 3200 MT/s), 128 GB, 4 DIMM		X

^{1.} All memory slots are customer accessible/upgradeable.

^{2.} Actual transfer rate will vary and is determined by the system's configured processor. See processor specifications for supported memory data rate.

emory Configuration	<u>DM</u>	<u>SFF</u>
4 GB (1 x 4 GB)	Х	Х
8 GB (2 x 4 GB)	Х	Х
8 GB (1 x 8 GB)	Х	Х
16 GB (2 x 8 GB)	Х	Х
16 GB (1 x 16 GB)	Х	Х
32 GB (2 x 16 GB)	Х	Х
32 GB (4 x 8 GB)		Х
32 GB (1 x 32 GB)	Х	Х
64 GB (4 x 16 GB)		Х
64 GB (2 x 32 GB)	Х	Х
128 GB (4 x 32 GB)		Х



Standard Features and Configurable Components (availability may vary by country)

NETWORKING/COMMUNICATIONS

Ethernet (RJ-45)	<u>DM</u>	<u>SFF</u>
Realtek® RTL8111FP (standard)¹	X	X
Intel® I210-T1 PCIe x1 Gigabit Network Interface Card (optional)		Х

1. Supports full-featured AMD DASH and hardware enforced KVM

Wireless ¹	<u>DM</u>	<u>SFF</u>
Realtek 8852AE Wi-Fi 6 and Bluetooth® M.2 Combo Card ²	Х	
Realtek RTL8822CE Wi-Fi 5 (2x2) and Bluetooth® 5 Combo	X	X
Realtek RTL8822CE Wi-Fi 5 (2x2) and Bluetooth® 5 Combo with external antenna	Х	

^{1.} Wireless access point and internet service required and sold separately. Availability of public wireless access points limited. Wi-Fi 5 (802.11 ac) is backwards compatible with prior 802.11 specs.

KEYBOARDS AND POINTING DEVICES

boards	<u>DM</u>	<u>SFF</u>
HP Wired Desktop 320K Keyboard	Х	Х
HP USB Premium Keyboard	Х	Х
HP USB and PS/2 Washable Keyboard	Х	Х
HP USB Smart Card (CCID) Keyboard	Х	Х
HP USB Keyboard	Х	Х
HP PS/2 Business Slim Keyboard		Х
HP Wireless Business Slim Keyboard and Mouse	Х	Х
HP USB Business Slim Antimicrobial Keyboard ¹	Х	Х
HP Wireless Premium Keyboard and Mouse	Х	X
HP USB Keyboard and Mouse Healthcare Edition	Х	Х
HP Wireless Premium Keyboard	х	Х

1. China only

Mouse	<u>DM</u>	<u>SFF</u>
HP Wired Desktop 320M Mouse	Х	Х
HP PS/2 Mouse		Х
HP USB Optical Wired Mouse	Х	Х
HP USB Premium Mouse	Х	Х
HP 1000dpi Laser Mouse USB	Х	Х
HP USB and PS/2 Washable Mouse	Х	Х
Antimicrobial USB Mouse ¹	Х	Х
HP Hardened Optical USB Mouse ¹	Х	Х
HP USB Fingerprint Reader Mouse	Х	Х



^{2.} Wi-Fi 6 is backwards compatible with prior 802.11 specs. The specifications for Wi-Fi® 6 (802.11ax) are draft and are not final. If the final specifications differ from the draft specifications, it may affect the ability of the notebook to communicate with other 802.11ax devices. Only available in countries where 802.11ax is supported.

Standard Features and Configurable Components (availability may vary by country)

1. China only

SECURITY

	<u>DM</u>	<u>SFF</u>
TPM 2.0 (FW: 7.85) endpoint security controller (Infineon SLB9670) shipped with Windows 10. Common Criteria EAL4+ Certified. FIPS 140-2 Level 2 Certified.	X	х
Intrusion Sensor (Optional)		Х
Intrusion Sensor (integrated in the system board, can be enabled/disabled through BIOS)	X	
Support for chassis cable lock devices	X (10 mm barrel or smaller)	х
Support for chassis padlocks devices	X	Х
SATA port disablement (via BIOS)	X	Х
Serial, USB enable/disable (via BIOS)	X	Х
Removable media write/boot control	Х	Х
Power-on password (via BIOS)	Х	Х
Setup password (via BIOS)	Х	Х

PORTS

1/0	Ports – Internal Ports	<u>DM</u>	<u>SFF</u>
	Internal SATA storage connector(s)	N/A	(3)
	Internal SATA storage connector (Data and Power)	(1)	N/A

NOTE: For Desktop Mini with M.2 Storage config, there will be no SATA drive bracket. If you plan to use or upgrade the storage with any 2.5" SATA drive, please select a DM SATA Drive Bracket (available as both factory configured and after market option). (Not applicable to all regions.)

I/O Ports – Standard	<u>DM</u>	<u>SFF</u>
Hi-Speed USB 480Mbps signaling rate port		2 rear
Type-A SuperSpeed USB 5 Gbps signaling rate port	(2) (rear)	(2) (front);3 (rear)
Type-A SuperSpeed USB 10 Gbps signaling rate port	(2) (front);2 (rear)	(2) (front)
Type-C® SuperSpeed USB 10 Gbps signaling rate port (15W)	(1)(front)	(1) (front)
Video	(2) DisplayPort™ 1.4 (rear)	(2) DisplayPort™ 1. 4 (rear)
Audio	(1) Universal Audio Jack with CTIA headset support (front)	(1) Universal Audio Jack with CTIA headset support (front); (1) Audio-out (rear)
Network Interface	RJ45	RJ45



Standard Features and Configurable Components (availability may vary by country)

I/O Ports – Optional	<u>DM</u>	<u>SFF</u>
Serial (RS-232)	N/A	1 (rear)
Serial (RS-232) and PS/2 combination	N/A	1 (rear) ¹

1. Occupies PCIe slot

(1) Flexible Port 1 – Optional (rear), choice of one of the following	<u>DM</u>	<u>SFF</u>
Type-A SuperSpeed USB 5 Gbps signaling rate port	2	2
Type-C® SuperSpeed USB 10Gbps signaling rate port	(1) w/DisplayPort™1.2 Alt Mode and power intake via USB Type-C® Power Delivery up to 100W	(1) w/ DisplayPort™ 1.2 Alt Mode
Video	(1) DisplayPort™ 1.4 <u>or</u> HDMI 2.0 <u>or</u> VGA	(1) DisplayPort™ 1.4 <u>or</u> HDMI 2.0 <u>or</u> VGA
Serial (RS-232)	N/A	(1)
Fiber NIC	(1) 100Mbps NIC (1) 1 Gbps NIC	N/A
RJ-45 Ethernet NIC	(1) 2.5Gbps	N/A

(1) Flexible Port 2 – Optional (rear), choice of one of the following:	<u>DM</u>	<u>SFF</u>
Type-A Hi-Speed USB 480Mbps signaling rate port	(2)	N/A
Serial (RS-232)	(1)	N/A
Discrete Graphics ¹	(1)	N/A

1. Only available on the Desktop Mini with 35W Processor

Slots	<u>DM</u>	<u>SFF</u>
M.2 PCIe	(1) M.2 PCIe x1 2230 (for WLAN) (2) M.2 PCIe x4 2280 (for storage)	(1) M.2 PCIe x1 2230 (for WLAN) (2) M.2 PCIe x4 2280 (for storage)
PCI Express v3.0 x4	N/A	1
PCI Express v3.0 x16	N/A	1
Bays	<u>DM</u>	<u>SFF</u>

bays	<u>UM</u>	<u> </u>
9.5mm Slim ODD	N/A	1
Secure Digital (SD) Reader	N/A	1
2.5" internal storage drive	1 (optional)	21
3.5" internal storage drive	N/A	1

^{1.} SFF can be configured with either (1) 3.5" or (2) 2.5" internal storage drive (2.5" requiring adapter supplied from factory only) SATA 2.5" internal storage drive cannot be selected if 2nd M.2 SSD or discrete graphic card, or 95W processor is selected



Standard Features and Configurable Components (availability may vary by country)

USB SPECIFICATION AND MARKETING NAME MAPPING TABLE

Marketing Name	Technical Terminology
Hi-Speed USB 480Mbps signaling rate	USB 2.0
SuperSpeed USB 5Gbps signaling rate	USB 3.2 Gen 1
SuperSpeed USB 10Gbps signaling rate	USB 3.2 Gen 2
SuperSpeed USB 20Gbps signaling rate	USB 3.2 Gen 2x2



Standard Features and Configurable Components (availability may vary by country)

SOFTWARE COMPONENTS AND APPLICATIONS WITH WINDOWS

BIOS

HP BIOSphere Gen61 HP DriveLock & Automatic DriveLock **BIOS Update via Network** Power On Authentication HP Secure Erase² Absolute Persistence Module³ **Pre-boot Authentication** HP Wake on WLAN

Software

HP Smart Support⁴

myHP

HP Support Assistant⁵ **HP Noise Cancellation Software Hp Privacy Settings HP Setup Integrated 00BE HP PC Hardware Diagnostics Windows**

Manageability Features

HP Driver Packs (download)6 HP System Software Manager (SSM) (download) HP BIOS Config Utility (BCU) (download) **HP Client Catalog (download)** HP Manageability Integration Kit Gen4 (download)7 Ivanti Management Suite (download)8 HP Client Management Script Library (download) HP Image Assistant Gen5 (download)

Client Security Software

HP Client Security Manager Gen659 **HP Power On Authentication** Windows Defender¹⁰

Security Management

Trusted Platform Module TPM 2.0 Embedded Security Chip shipped with Windows 10. Common Criteria EAL4+ Certified. SATA 0.1 port disablement (via BIOS) Serial, USB enable/disable (via BIOS) Power-on password (via BIOS) Setup password (via BIOS)

Support for chassis padlocks and cable lock devices

HP Sure Start Gen611

HP Sure Click¹²

HP Sure Run Gen3¹³

HP Sure Recover Gen314

HP Sure Sense¹⁵

- 1. HP BIOSphere Gen6 is available on select HP Pro and Elite PCs. See product specifications for details. Features may vary depending on the platform and configurations.
- 2. Secure Erase for the methods outlined in the National Institute of Standards and Technology Special Publication 800-88. "Clear" sanitation method. HP Secure Erase does not support platforms with Intel® Optane™



Standard Features and Configurable Components (availability may vary by country)

- 3. Absolute agent is shipped turned off and will be activated when customers activate a purchased subscription. Subscriptions can be purchased for terms ranging multiple years. Service is limited, check with Absolute for availability outside the U.S. The Absolute Recovery Guarantee is a limited warranty. Certain conditions apply. For full details visit: http://www.absolute.com/company/legal/agreements/computrace-agreement. Data Delete is an optional service provided by Absolute Software. If utilized, the Recovery Guarantee is null and void. In order to use the Data Delete service, customers must first sign a Pre-Authorization Agreement and either obtain a PIN or purchase one or more RSA SecurID tokens from Absolute Software.
- 4. HP Smart Support is available to commercial customers through your HP Service Representative and HP Factory Configuration Services; or it can be downloaded at: http://www.hp.com/smart-support. HP Smart Support automatically collects the telemetry necessary upon initial boot of the product to deliver device-level configuration data and health insights.
- 5. HP Support Assistant requires Windows and Internet access.
- 6. HP Driver Packs not preinstalled, however available for download at http://www.hp.com/go/clientmanagement.
- 7. HP Manageability Integration Kit can be downloaded from http://www8.hp.com/us/en/ads/clientmanagement/overview.html.
- 8. Ivanti Management Suite subscription required.
- 9 HP Client Security Manager Gen6 requires Windows and is available on the select HP Pro and Elite PCs.
- 10. Windows Defender Opt in and internet connection required for updates.
- 11. HP Sure Start Gen6 is available on select HP PCs with Intel processors
- 12. HP Sure Click requires Windows 10 Pro or Enterprise. See https://bit.ly/2PrLT6A_SureClick for complete details.
- 13. HP Sure Run Gen3 is available on select Windows 10 based HP Pro, Elite and Workstation PCs with select Intel® or AMD processors.
- 14. HP Sure Recover Gen3 is available on select HP PCs and requires an open network connection. You must back up important files, data, photos, videos, etc. before using HP Sure Recover to avoid loss of data.
- 15. HP Sure Sense requires Windows 10 Pro or Enterprise.



Standard Features and Configurable Components (availability may vary by country)

ENVIRONMENTAL & INDUSTRY

ENERGY STAR® certified models available

ENERGY STAR® certified. EPEAT® 2019 registered where applicable. EPEAT® registration varies by country. See http://www.epeat.net for registration status by country. According to IEEE 1680.1-2018.

Low halogen (chassis, all internal components and modules)² TAA compliant models available

1. External power supplies, power cords, cables and peripherals are not Low Halogen. Service parts obtained after purchase may not be Low Halogen.

UNIT ENVIRONMENT AND OPERATING CONDITIONS

General Unit Operating Guidelines

- Keep the computer away from excessive moisture, direct moisture and the extremes of heat and cold, to ensure that unit
 is operated within the specified operating range.
- Leave a 10.2 cm (4 in) clearance on all vented sides of the computer to permit the required airflow.
- Never restrict airflow into the computer by blocking any vents or air intakes.
- Do not stack computers on top of each other or place computers so near each other that they are subject to each other's re-circulated or preheated air.
- Occasionally clean the air vents on the front, back, and any other vented side of the computer. Lint, dust and other foreign
 matter can block the vents and limit the airflow.
- If the computer is to be operated within a separate enclosure, intake and exhaust ventilation must be provided on the enclosure, and the same operating guidelines listed above will still apply.

Temperature Range Operating: 50° to 95° F (10° to 35° C)¹

Non-operating: -22° to 140° F (-30° to 60° C)

Relative Humidity Operating: 10% to 90% (non-condensing at ambient)

Non-operating: 5% to 95% (non-condensing at ambient)

Maximum Altitude Operating: 5000m

(unpressurized) Non-operating: 50000ft (15240 m)

1. Operating temperature is de-rated 1.0 deg C per 300 m (1000 ft) to 3000 m (10,000 ft) above sea level, no direct sustained sunlight. Maximum rate of change is 10 deg C/Hr. The upper limit may be limited by the type and number of options installed.

HP EliteDesk 805 Desktop Mini G6 Business PC

Eco-Label Certifications & declarations	This product has received or is in the process of being certified to the following approvals and may be labeled with one or more of these marks: • IT ECO declaration • US ENERGY STAR® • EPEAT® Gold registered in the United States. See http://www.epeat.net for registration status in your country. • TCO Certified 8.0		
	*Based on US EPEAT® registration according to IEEE 1680.1-2018 EPEAT®. Status varies by country. Visit http://www.epeat.net for more information.		
Sustainable Impact Specifications	 Low halogen¹ Ocean-Bound Plastic in speaker enclosure² Outside Box and corrugated cushions are 100% sustainably sourced and recyclable³ 75% post-consumer recycled plastic⁴ Molded Paper Pulp Cushion inside box is 100% sustainably sourced and recyclable⁵ 		



Standard Features and Configurable Components (availability may vary by country)

	 External power supplies, WWAN modules, power cords, cables and peripherals excluded. Service parts obtained after purchase may not be Low Halogen. Percentage of ocean-bound plastic contained in each component varies by product 100% outer box packaging and corrugated cushions made from sustainably sourced certified and recycled fibers. Recycled plastic content percentage is based on the definition set in the IEEE 1680.1-2018 standard. Molded pulp cushions are made from 100% recycled wood fiber and organic materials. 				
System Configuration	The configuration used for the Energy Consumption and Declared Noise Emissions data for the Desktop model is based on a "Typically Configured Desktop".				
Energy Consumption (in accordance with US ENERGY STAR® test method)	115VAC, 60Hz	230VAC, 50Hz		100VAC, 50Hz	
Normal Operation (Short idle)	9.9 W	10 W		9.6 W	
Normal Operation (Long idle)	9.1 W	9.2 W		9 W	
Sleep	0.8 W	0.8 W		0.8 W	
Off	0.7 W	0.7 W		0.7 W	
	NOTE: Energy efficiency data listed is for an ENERGY STAR® compliant product if offered within the model family. HP computers marked with the ENERGY STAR® Logo are compliant with the applicable U.S. Environmental Protection Agency (EPA) ENERGY STAR® specifications for computers. If a model family does not offer ENERGY STAR® compliant configurations, then energy efficiency data listed is for a typically configured PC featuring a hard disk drive, a high efficiency power supply, and a Microsoft Windows® operating system.				
Heat Dissipation*	115VAC, 60Hz	230VAC, 5	OHz	100VAC, 50Hz	
Normal Operation (Short idle)	33.63 BTU/hr	33.93 BTU/hr		32.88 BTU/hr	
Normal Operation (Long idle)	31.17 BTU/hr	31.5 BTU/hr		30.54 BTU/hr	
Sleep	2.7 BTU/hr	2.7 BTU/hr		2.6 BTU/hr	
Off	2.31 BTU/hr	2.4 BTU/hr		2.23 BTU/hr	
	NOTE: Heat dissipation is calculated based on the measured watts, assuming the service level is attained for one hour.				
Declared Noise Emissions (in accordance with ISO 7779 and ISO 9296)	Sound Power (L _{WAd} , bels)		Sound Pressure (L _{pAm} , decibels)		
Typically Configured — Idle	3.1		19		
Fixed Disk – Random writes	2.9 20			20	
Longevity and Upgrading	This product can be upgraded, possibly extending its useful life by several years. Upgradeable features and/or components contained in the product may include:				
P. W. Co.	Spare parts are available throughout the warranty period and or for up to "5" years after the end of production.				
Batteries	his battery(s) in this product comply with EU Directive 2006/66/EC Batteries used in the product do not contain: Mercury greater the1ppm by weight Cadmium greater than 20ppm by weight				





Standard Features and Configurable Components (availability may vary by country)

	Battery size: Not Applilcable Battery type: Not Applilcable				
Additional Information	This product is in compliance with the Restrictions of Hazardous Substances (RoHS) directive - 2011/65/EC.				
	• This HP pro	duct is designed to comply with the Waste Electrical a	and Electronic Equipment (WEEE)		
	Directive – 2	002/96/EC.			
		t is in compliance with California Proposition 65 (Stat	e of California; Safe Drinking Water		
		forcement Act of 1986).			
		t is in compliance with the IEEE 1680.1 (EPEAT) stand	lard at the <gold> level, see</gold>		
	www.epeat.r		- wheed - an ICO114CO and ICO1042		
		ts weighing over 25 grams used in the product are mate on tale plastic (by			
		ct is 92.8% recycle-able when properly disposed of at			
Packaging Materials	External:	PAPER/Corrugated	450 g		
· uemaging · interiors	Internal:	PAPER/Molded Pulp	74 g		
		PLASTIC/Polyethylene low density - LDPE	5 q		
Material Usage	This product	does not contain any of the following substances in e			
riaterial osage		al Specification for the Environment at	Acess of regulatory limits (refer to		
		hp.com/hpinfo/globalcitizenship/environment/pdf/gs	se ndf)·		
	• Asbestos				
	Certain Azo	Colorants			
	Certain Azo Colorants Certain Brominated Flame Retardants – may not be used as flame retardants in plastics				
	• Cadmium				
	Chlorinated Hydrocarbons				
	Chlorinated Paraffins				
	• Formaldehyde				
	Halogenated Diphenyl Methanes				
	Lead carbonates and sulfates				
	Lead and Lead compounds				
	Mercuric Oxide Batteries				
	Nickel – finishes must not be used on the external surface designed to be frequently handled or				
	carried by the user.				
	Ozone Depleting Substances Polytrominated Binkonyls (DRBs)				
	 Polybrominated Biphenyls (PBBs) Polybrominated Biphenyl Ethers (PBBEs) 				
	Polybrominated Biphenyl Oxides (PBBOs)				
	Polychlorinated Biphenyl (PCB)				
	Polychlorinated Terphenyls (PCT)				
	Polyvinyl Chloride (PVC) — except for wires and cables, and certain retail packaging has been				
	voluntarily removed from most applications.				
	Radioactive Substances				
	Tributyl Tin (TBT), Triphenyl Tin (TPT), Tributyl Tin Oxide (TBTO)				
Packaging Usage	HP follows these guidelines to decrease the environmental impact of product packaging:				
	• Eliminate the use of heavy metals such as lead, chromium, mercury and cadmium in packaging materials.				
	Eliminate the use of ozone-depleting substances (ODS) in packaging materials.				
	Design packaging materials for ease of disassembly.				
	Maximize the use of post-consumer recycled content materials in packaging materials.				
	Use readily recyclable packaging materials such as paper and corrugated materials.				
	Reduce size and weight of packages to improve transportation fuel efficiency. Plastic packaging materials are marked according to ISO 11469 and DIN 6120 standards.				
	Plastic packaging materials are marked according to ISO 11469 and DIN 6120 standards.				





Standard Features and Configurable Components (availability may vary by country)

End-of-life Management and Recycling	HP Inc. offers end-of-life HP product return and recycling programs in many geographic areas. To recycle your product, please go to: http://www.hp.com/go/reuse-recycle or contact your nearest HP sales office. Products returned to HP will be recycled, recovered or disposed of in a responsible manner.
	The EU WEEE directive (2002/95/EC) requires manufacturers to provide treatment information for each product type for use by treatment facilities. This information (product disassembly instructions) is posted on the Hewlett Packard web site at: http://www.hp.com/go/recyclers. These instructions may be used by recyclers and other WEEE treatment facilities as well as HP 0EM customers who integrate and re-sell HP equipment.
HP Inc. Corporate	For more information about HP's commitment to the environment:
Environmental	
Information	Global Citizenship Report
	http://www.hp.com/hpinfo/globalcitizenship/gcreport/index.html
	Eco-label certifications
	http://www8.hp.com/us/en/hp-information/environment/ecolabels.html
	ISO 14001 certificates:
	http://www.hp.com/hpinfo/globalcitizenship/environment/pdf/PC_GBU_Product_Design_ISO_14K_ Certificate.pdf
	and http://www.hp.com/hpinfo/globalcitizenship/environment/pdf/cert.pdf

HP EliteDesk 805 Small Form Factor G6 Business PC

Energy Consumption (in accordance with US	115VAC, 60Hz	230VAC, 50Hz	100VAC, 50Hz
System Configuration	The configuration used for the Energy Consumption and Declared Noise Emissions data for the Desktop model is based on a "Typically Configured Desktop".		
	1. External power supplies, WWAN modules, power cords, cables and peripherals excluded. Service parts obtained after purchase may not be Low Halogen. 2. Percentage of ocean-bound plastic contained in each component varies by product 3. 100% outer box packaging and corrugated cushions made from sustainably sourced certified and recycled fibers. 4. Plastic cushions are made from >90% recycled plastic. 5. Recycled plastic content percentage is based on the definition set in the IEEE 1680.1-2018 standard. 6. Molded pulp cushions are made from 100% recycled wood fiber and organic materials.		
Sustainable Impact Specifications	 80 Plus® Platinum power supplies available External Power Supply 90% Efficiency Low halogen¹ Ocean-Bound Plastic in speaker enclosure² Outside Box and corrugated cushions are 100% sustainably sourced and recyclable³ Recycled Plastic cushions⁴ 40% post-consumer recycled plastic⁵ Molded Paper Pulp Cushion inside box is 100% sustainably sourced and recyclable⁶ 		
& declarations	labeled with one or more of these marks: • IT ECO declaration • US ENERGY STAR® • EPEAT® Gold registered in the United States. See http://www.epeat.net for registration status in your country. • TCO Certified 8.0 *Based on US EPEAT® registration according to IEEE 1680.1-2018 EPEAT®. Status varies by country. Visit http://www.epeat.net for more information.		



Standard Features and Configurable Components (availability may vary by country)

ENERGY STAR® test method)				
Normal Operation (Short idle)	14.5 W	14.6	W	14.5 W
Normal Operation (Long idle)	13.5 W	13.6	W	13.1 W
Sleep	0.8 W	0.8 W		0.8 W
Off	0.7 W	0.7	W	0.7 W
	NOTE: Energy efficiency data listed is fo family. HP computers marked with the Environmental Protection Agency (EPA) offer ENERGY STAR® compliant configur featuring a hard disk drive, a high efficients.	NERGY STAR® Logo ENERGY STAR® spe ations, then energy	o are compliant with ecifications for comp y efficiency data list	n the applicable U.S. outers. If a model family does not ed is for a typically configured PC
Heat Dissipation*	115VAC, 60Hz	230VAC	, 50Hz	100VAC, 50Hz
Normal Operation (Short idle)	49.6 BTU/hr	49.9 B1	ΓU/hr	49.6 BTU/hr
Normal Operation (Long idle)	46.2 BTU/hr	46.5 B1	ΓU/hr	44.8 BTU/hr
Sleep	2.7 BTU/hr	2.7 BT		2.7 BTU/hr
Off	2.4 BTU/hr	2.4 BT	U/hr	2.4 BTU/hr
	NOTE: Heat dissipation is calculated based on the measured watts, assuming the service level is attained for one hour.			
Declared Noise				
Emissions	Sound Power		Sound Pressure	
(in accordance with ISO 7779 and ISO 9296)	(L _{WAd} , bels)		(L _{pAm} , decibels)	
Typically Configured – Idle	3.3		24	
Fixed Disk – Random writes	3.3 25			
Longevity and Upgrading	This product can be upgraded, possibly extending its useful life by several years. Upgradeable features and/or components contained in the product may include:			
	Spare parts are available throughout the warranty period and or for up to "5" years after the end of production.			
Batteries	This battery(s) in this product comply with EU Directive 2006/66/EC			
	Batteries used in the product do not contain: Mercury greater the1ppm by weight			
	Cadmium greater than 20ppm by weight Battery size: CR2032 (coin cell)			
	Battery type: Lithium			
Additional Information	This product is in compliance with the Restrictions of Hazardous Substances (RoHS) directive -			
	2011/65/EC. • This HP product is designed to comply with the Waste Electrical and Electronic Equipment (WEEE)			
	Directive – 2002/96/EC. • This product is in compliance with California Proposition 65 (State of California; Safe Drinking Water			
	and Toxic Enforcement Act of 1986). • This product is in compliance with the IEEE 1680.1 (EPEAT) standard at the <gold> level, see</gold>			
	www.epeat.net			
	 Plastics parts weighing over 25 grams used in the product are marked per ISO11469 and ISO1043. This product contains 42.2% post-consumer recycled plastic (by wt.) 			



Standard Features and Configurable Components (availability may vary by country)

	• This product is 94.0% recycle-able when properly disposed of at end of life.			
Dooks sing Materials	External:	DADED/D	1010 -	
Packaging Materials	Externat:	PAPER/Paper	1019 g	
	Internals	PAPER/Molded Pulp	414 g	
Material Usage	Internal: PLASTIC/Polyethylene low density - LDPE 29 g This product does not contain any of the following substances in excess of regulatory limits (the HP General Specification for the Environment at http://www.hp.com/hpinfo/globalcitizenship/environment/pdf/gse.pdf): • Asbestos • Certain Azo Colorants • Certain Brominated Flame Retardants – may not be used as flame retardants in plastics • Cadmium			
	 Chlorinated Hydrocarbons Chlorinated Paraffins Formaldehyde Halogenated Diphenyl Methanes Lead carbonates and sulfates Lead and Lead compounds Mercuric Oxide Batteries Nickel – finishes must not be used on the external surface designed to be frequently handled or 			
	carried by the user. Ozone Depleting Substances Polybrominated Biphenyls (PBBs) Polybrominated Biphenyl Ethers (PBBEs) Polybrominated Biphenyl Oxides (PBBOs) Polychlorinated Biphenyl (PCB) Polychlorinated Terphenyls (PCT) Polyvinyl Chloride (PVC) — except for wires and cables, and certain retail packaging has been voluntarily removed from most applications. Radioactive Substances Tributyl Tin (TBT), Triphenyl Tin (TPT), Tributyl Tin Oxide (TBTO)			
Dackaging Usago	for all all and a second			
Packaging Usage	 Eliminate the materials. Eliminate the Design paches Maximize the Use readily Reduce size 	nese guidelines to decrease the environmental impact of the use of heavy metals such as lead, chromium, mercury the use of ozone-depleting substances (ODS) in packagin kaging materials for ease of disassembly. The use of post-consumer recycled content materials in packaging materials such as paper and corrupted and weight of packages to improve transportation fuelkaging materials are marked according to ISO 11469 and	y and cadmium in packaging g materials. packaging materials. gated materials. efficiency.	



Standard Features and Configurable Components (availability may vary by country)

End-of-life Management and Recycling

HP Inc. offers end-of-life HP product return and recycling programs in many geographic areas. To recycle your product, please go to: http://www.hp.com/go/reuse-recycle or contact your nearest HP sales office. Products returned to HP will be recycled, recovered or disposed of in a responsible manner.

The EU WEEE directive (2002/95/EC) requires manufacturers to provide treatment information for each product type for use by treatment facilities. This information (product disassembly instructions) is posted on the Hewlett Packard web site at: http://www.hp.com/go/recyclers. These instructions may be used by recyclers and other WEEE treatment facilities as well as HP OEM customers who integrate and re-sell HP equipment.

Global Citizenship Report

http://www.hp.com/hpinfo/globalcitizenship/gcreport/index.html

Eco-label certifications

http://www8.hp.com/us/en/hp-information/environment/ecolabels.html

ISO 14001 certificates:

http://www.hp.com/hpinfo/globalcitizenship/environment/pdf/PC_GBU_Product_Design_ISO_14K_ Certificate.pdf

and

http://www.hp.com/hpinfo/globalcitizenship/environment/pdf/cert.pdf



Standard Features and Configurable Components (availability may vary by country)

SERVICE AND SUPPORT

On-site Warranty¹⁵: Three-year (3-3-3) limited warranty delivers three years of on-site, next business day¹⁶ service for parts and labor and includes free support 24 x 7¹⁷. Three-year onsite and labor are not available in all countries. Service offers terms up to 5 years by choosing an optional HP Care Pack. To choose the right level of service for your HP product, visit HP Care Pack Central: http://www.hp.com/go/cpc.¹⁸

- 15. Terms and conditions may vary by country. Certain restrictions and exclusions apply. Other warranty variations may be offered in your region.
- 16. On-site service may be provided pursuant to a service contract between HP and an authorized HP third-party provider, and is not available in certain countries. Global service response times are based on commercially reasonable best effort and may vary by country.
- 17. Technical telephone support applies only to HP-configured and third-party HP qualified hardware and software. Toll-free calling and 24 x 7 support may not be available in some countries.
- 18. Service levels and response times for HP Care Packs may vary depending on your geographic location. Service starts on date of hardware purchase. Restrictions and limitations apply. For details, visit www.hp.com/go/cpc. HP services are governed by the applicable HP terms and conditions of service provided or indicated to Customer at the time of purchase. Customer may have additional statutory rights according to applicable local laws, and such rights are not in any way affected by the HP terms and conditions of service or the HP Limited Warranty provided with your HP Product.

CERTIFICATION AND COMPLIANCE

Energy Efficiency Compliance

ENERGY STAR® certified. EPEAT® 2019 registered where applicable. EPEAT® registration varies by country. See http://www.epeat.net for registration status by country. According to IEEE 1680.1-2018.



Technical Specifications – Processors

PROCESSORS

AMD® Ryzen™ 4000 Series Processors

All HP EliteDesk 805 G6 Business PC are designed to ensure stability.

Architecture: "Zen 2" Process Node: 7nm

AMD® PRO Technologies

AMD® Memory Guard – Helps defend against cold boot attacks with real time encryption of memory AMD® PRO manageability – DASH including KVM Redirection Profile with hardware enforcement



Technical Specifications – Processors

GRAPHICS

AMD Radeon™ Vega 7 Graphics

Multi Display Support Maximum of 3 displays supported by the integrated graphics

DisplayPort Two DisplayPort outputs are standard. One DisplayPort output is optional.

AMD® PRO APUs and AMD® Ryzen™ APUs support

DP1.4 features including DP++, Audio, MST, HBR2, HDCP2.3 and a maximum resolution of

5128x3880@30Hz or 3840x2160@60Hz.

VGA Port (Optional) Maximum Resolution of 2048x1536 at 60Hz

HDMI (Optional) AMD® PRO APUs support HDMI 2.0 features and AMD® Ryzen™ APUs support HDMI 2.0a features.

All support HDCP2.3, audio and a maximum resolution of 4096x2160@60Hz

USB-C (Optional) Supports DisplayPort Alt Mode

Memory 512MB when less than 8GB of system memory is installed

1GB when 8GB or more of system memory is installed

Maximum Color Depth up to 10 bits **Graphics/Video API Support** AMD® PRO APUs:

> DirectX 12 OpenCL 1.2 OpenGL 4.1

Dedicated decoding of the H.264 format at up to 4K and 60Hz.

Encoding H.264 video supported at 1080p120, 1440p60, and 2160p60

AMD® Rvzen™ APUs:

DirectX 12 Vulkan 1.0 OpenCL 2.0 OpenGL 4.5

Hardware-based decode of HEVC/H.265 main10 profile videos at resolutions up to 3840x2160 at

60Hz with 10-bit color for HDR content.

Dedicated decoding of the H.264 format at up to 4K and 60Hz.

Decoding the VP9 format at resolutions up to 3840x2160 using a hybrid approach where the

video and shader engines collaborate to offload work from the CPU.

Encode HEVC/H.265 at 1080p240, 1440p120, and 2160p60.

Encoding H.264 video is also supported at 1080p120, 1440p60, and 2160p60



Technical Specifications – Processors

AMD® Radeon™ RX 550X 4GB PCIe x16

Engine Clock1183MHzMemory Clock6 GbpsMemory Size(width)4 GB(128-bit)

Memory Type GDDR5

 Max. Resolution(HDMI)
 4096x2160 @ 60Hz

 Max. Resolution(DP)
 5120x2880 @ 60Hz

Multi Display Support 2 displays
HDCP Compliance Yes
Rear I/O connectors(bracket) HDMI, DP

Cooling(active/passive) Active fan-sink (Active cooling with dynamic speed)

Total power consumption(W) <50W

PCB form-factor with bracket LP (low profile) PCB with FH/LP bracket

AMD® Radeon™ R7 430 2GB GDDR5 DP+VGA Graphics Card

Engine Clock780 MHzMemory Clock1100 MHzMemory Size(width)2 GB (64-bit)Memory Type256M x 32 GDDR5Max. Resolution(VGA)2048x1536

Max. Resolution(DP) 4096x2160@60Hz

Multi Display Support2 displaysHDCP ComplianceYesRear I/O connectors(bracket)DP+VGA

Cooling(active/passive) Active fan-sink (Active cooling with dynamic speed)

Total power consumption(W) <50W

PCB form-factor with bracket LP PCB with FH/LP bracket

AMD® Radeon™ R7 430 2GB 2DP Graphics Card

Engine Clock780 MHzMemory Clock1100 MHzMemory Size(width)2 GB(64-bit)Memory Type256M x 32 GDDR5Max. Resolution(DP)4096x2160@60Hz

Multi Display Support2 displaysHDCP ComplianceYesRear I/O connectors(bracket)DPx2

Cooling(active/passive) Active fan-sink (Active cooling with dynamic speed)

Total power consumption(W) <50W

PCB form-factor with bracket LP PCB with FH/LP bracket

Engine Clock 780 MHz



Technical Specifications – Processors

GFX Nvd GeF GTX1660Ti 6GB Graphics Card

Engine Clock1140 MHzMemory Clock6001 MHzMemory Size(width)6GB (192-bit)

 Memory Type
 2CH x 256M x 16 GDDR6

 Max. Resolution(DP)
 5120 x 3200 @60Hz

Multi Display Support 4 displays

HDCP Compliance Yes

Rear I/O connectors(bracket) mDPx3 + Micro HDMIx1

Cooling(active/passive) Active

Total power consumption(W) <60W

PCB form-factor with bracket Customized

Nvidia® GeFORCE® GTX1660 Ti

Architecture Discrete GPU

Nvidia® GPU drives the integrated panel and all of the graphics output ports

DisplayPort Maximun pixel clock :1.3 GHz pixels per second

Maximun bandwidth: 25.92 Gbps per connector (FEC Disable)

HDMI Supports HDMI 2.0 features

Supports HDCP 2.2, HDR

Memory 6GByte, 192bit wide GDDR6

Maximum Color Depth up to 12 bits/color

Graphics/Video API Support DirectX 12

OpenGL 4.6

Display Port Support DP1.4(DSC1.2a)

Maximum pixel clock: 1.3 GHz pixels per second

Maximum bandwidth: 25.92 Gbps per connector (FEC Disable)

Max. Resolution (HDMI) 4096 x 2160@60Hz

Max. Resolution (DP) 5120 x 3200@60Hz Example of maximum resolutions with CVT-RB timings

Port Availability (3) Mini DP 1.4 ports and (1) Micro HDMI 2.0 port

NVIDIA® Quadro P400 2GB Graphics Card

Engine Clock1252 MHzMemory Clock2000 MHzMemory Size(width)2GB (64-bit)Memory Type256M x 32 GDDR5

Max. Resolution(DP)3 displaysMulti Display SupportYesHDCP CompliancemDPx3

Rear I/O connectors(bracket) Active fan-sink (Active cooling with dynamic speed)

Cooling(active/passive) <30W

Total power consumption(W) LP PCB with LP bracket

PCB form-factor with bracket 1252 MHz



Technical Specifications – Storage

STORAGE

3.5 inch SATA HARD DISC DRIVES (HDD)

500GB 7200RPM 3.5in SATA HDD

Capacity500GBRotational Speed7,200 rpmInterfaceSATA 6.0 Gb/s

Buffer Size 32MB

Logical Blocks976,773,168Seek Time11 ms (Average)Height1in/2.54cm

Width Media diameter: 3.5 in/8.89 cm

Physical size: 4 in/10.2 cm

Operating Temperature 41° to 131° F (5° to 55° C)

NOTE: For hard drives and solid state drives, GB = 1 billion bytes. TB = 1 trillion bytes. Actual formatted capacity is less. Up to 36 GB (for Windows 10) of system disk is reserved for the system recovery software.

1TB 7200RPM 3.5in SATA HDD

Capacity 1TB

Rotational Speed 7,200 rpm Interface SATA 6 Gb/s

Buffer Size 64MB

 Logical Blocks
 1,953,525,168

 Seek Time
 11 ms (Average)

 Height
 1in/2.54cm

Width Media diameter: 3.5 in/8.89 cm

Physical size: 4 in/10.2 cm

Operating Temperature 41° to 131° F (5° to 55° C)

NOTE: For hard drives and solid state drives, GB = 1 billion bytes. TB = 1 trillion bytes. Actual formatted capacity is less. Up to 36 GB (for Windows 10) of system disk is reserved for the system recovery software.

2TB 7200RPM 3.5in SATA HDD

Capacity 2TB

Rotational Speed 7,200 rpm **Interface** SATA 6 Gb/s **Buffer Size** 64MB

 Logical Blocks
 1,953,525,168

 Seek Time
 11 ms (Average)

 Height
 1.028in/26.11mm

Width (nominal) 4.0in/101.6mm

Operating Temperature 41° to 131° F (5° to 55° C)



Technical Specifications – Storage

NOTE: For hard drives and solid state drives, GB = 1 billion bytes. TB = 1 trillion bytes. Actual formatted capacity is less. Up to 36 GB (for Windows 10) of system disk is reserved for the system recovery software.

2.5 inch SATA HARD DISC DRIVES (HDD)

1TB 5400RPM 2.5in SATA HDD

Capacity 1TB **Rotational Speed** 5,400 rpm Interface SATA 6 Gb/s **Buffer Size** Up to 128MB Logical Blocks 1,953,525,168 **Seek Time** 12ms (Average) Height 0.283in/7.2mm (Max.) Width (nominal) 2.75in/70mm (nominal) **Operating Temperature** 41° to 131° F (5° to 55° C)

NOTE: For hard drives and solid state drives, GB = 1 billion bytes. TB = 1 trillion bytes. Actual formatted capacity is less. Up to 36 GB (for Windows 10) of system disk is reserved for the system recovery software.

2TB 5400RPM 2.5in SATA HDD

Capacity2TBRotational Speed5,400 rpmInterfaceSATA 6 Gb/sBuffer Size128MB

Logical Blocks3,907,050,336Seek Time12 ms (Average)

Height0.374in/9.5mm (nominal)Width (nominal)2.75in/70mm (nominal)Operating Temperature41° to 131° F (5° to 55° C)

NOTE: For hard drives and solid state drives, GB = 1 billion bytes. TB = 1 trillion bytes. Actual formatted capacity is less. Up to 36 GB (for Windows 10) of system disk is reserved for the system recovery software.

500GB 7200RPM 2.5in SATA HDD

Capacity500GBRotational Speed7,200 rpmInterfaceSATA 6 Gb/sBuffer Size16MB

Logical Blocks 976,773,168
Seek Time 12 ms (Average)

 Height
 0.267in/7.2mm (Maximum)

 Width
 2.75in/70mm (nominal)

 Operating Temperature
 41° to 131° F (5° to 55° C)

NOTE: For hard drives and solid state drives, GB = 1 billion bytes. TB = 1 trillion bytes. Actual formatted capacity is less. Up to 36 GB (for Windows 10) of system disk is reserved for the system recovery software.



Technical Specifications – Storage

1TB 7200RPM 2.5in SATA HDD

Capacity 1TB

Rotational Speed7,200 rpmInterfaceSATA 6 Gb/sBuffer Size128MB

 Logical Blocks
 1,953,525,168

 Seek Time
 12 ms (Average)

 Height
 0.283in/7.2 mm (Max)

 Width
 2.75in/70mm (nominal)

 Operating Temperature
 41° to 131° F (5° to 55° C)

NOTE: For hard drives and solid state drives, GB = 1 billion bytes. TB = 1 trillion bytes. Actual formatted capacity is less. Up to 36 GB (for Windows 10) of system disk is reserved for the system recovery software.

500GB 7200RPM 2.5in Self Encrypted OPAL2 SATA HDD

Capacity 500GB

Architecture Self-Encrypting (SED) Solid State Drive with SATA interface

Interface SATA 6 Gb/s
Buffer Size 128MB
Logical Blocks 976,773,168
Seek Time 12 ms (Average)
Height 0.283 in/7.2 mm (Max)

Width 2.75in/70mm (nominal)
Operating Temperature 41° to 131° F (5° to 55° C)

NOTE: For hard drives and solid state drives, GB = 1 billion bytes. TB = 1 trillion bytes. Actual formatted capacity is less. Up to 36 GB (for Windows 10) of system disk is reserved for the system recovery software.

500GB 7200RPM 2.5in Self Encrypted Federal Information Processing Standard SATA HDD

Capacity 500GB

Architecture Self-Encrypting (SED) Solid State Drive with SATA interface

InterfaceSATA 6 Gb/sBuffer size128MBLogical blocks976,773,168Seek time12 ms (Average)Height0.283in/7.2mm (max.)Width2.75in/70mm (nominal)Operating Temperature41° to 131° F (5° to 55° C)

NOTE: For hard drives and solid state drives, GB = 1 billion bytes. TB = 1 trillion bytes. Actual formatted capacity is less. Up to 36 GB (for Windows 10) of system disk is reserved for the system recovery software.



Technical Specifications – Storage

M.2 PCIe NMVe SOLID STATE DRIVES (SSD)

256GB M.2 2280 PCIe NVMe SSD

Drive Weight < 10q Capacity 256GB Height 2.38mm Length 80mm Width 22mm Interface PCIE Gen3 **Maximum Sequential Read** Up to 1600MB/s **Maximum Sequential Write** Up to 780MB/s **Logical Blocks** 500,118,192

Operating Temperature 0° to 70°C (32° to 158°F) [ambient temp]

Features APST; ASPM L1.2; NVME spec 1.2

NOTE: For hard drives and solid state drives, GB = 1 billion bytes. TB = 1 trillion bytes. Actual formatted capacity is less. Up to 36 GB (for Windows 10) of system disk is reserved for the system recovery software.

512GB M.2 2280 PCIe NVMe SSD

Drive Weight < 10q Capacity 512GB Height 2.38mm Length 80mm Width 22mm Interface PCIE Gen3 **Maximum Sequential Read** Up to 1600MB/s **Maximum Sequential Write** Up to 860MB/s **Logical Blocks** 1,000,215,216

Operating Temperature 0° to 70°C (32° to 158°F) [ambient temp]

Features APST; ASPM L1.2; NVME spec 1.2

NOTE: For hard drives and solid state drives, GB = 1 billion bytes. TB = 1 trillion bytes. Actual formatted capacity is less. Up to 36 GB (for Windows 10) of system disk is reserved for the system recovery software.

128GB M.2 2280 PCIe NVMe Three Layer Cell SSD

Drive Weight < 10q Capacity 128GB Height 2.38mm 80mm Length Width 22mm Interface PCIE Gen3 **Maximum Sequential Read** Up to 2800MB/s **Maximum Sequential Write** Up to 600MB/s **Logical Blocks** 250,069,680

Operating Temperature 0° to 70°C (32° to 158°F) [ambient temp]



Technical Specifications – Storage

Features APST; ASPM L1.2; NVME spec 1.2

NOTE: For hard drives and solid state drives, GB = 1 billion bytes. TB = 1 trillion bytes. Actual formatted capacity is less. Up to 36 GB (for Windows 10) of system disk is reserved for the system recovery software.

256GB M.2 2280 PCIe NVMe Three Layer Cell SSD

Drive Weight < 10g
Capacity 256GB
Height 2.38mm
Length 80mm
Width 22mm
Interface PCIE Gen3

Maximum Sequential ReadUp to 2700MB/sMaximum Sequential WriteUp to 1000MB/sLogical Blocks500,118,192

Operating Temperature 0° to 70°C (32° to 158°F) [ambient temp]

Features APST; ASPM L1.2; NVME spec 1.2

NOTE: For hard drives and solid state drives, GB = 1 billion bytes. TB = 1 trillion bytes. Actual formatted capacity is less. Up to 36 GB (for Windows 10) of system disk is reserved for the system recovery software.

512GB M.2 2280 PCIe NVMe Three Layer Cell SSD

Drive Weight< 10g</td>Capacity512GBHeight2.38mmLength80mmWidth22mmInterfacePCIE Gen3

Maximum Sequential ReadUp to 2900MB/sMaximum Sequential WriteUp to 1100MB/sLogical Blocks1,000,215,216

Operating Temperature 0° to 70°C (32° to 158°F) [ambient temp]

Features APST; ASPM L1.2; NVME spec 1.2

NOTE: For hard drives and solid state drives, GB = 1 billion bytes. TB = 1 trillion bytes. Actual formatted capacity is less. Up to 36 GB (for Windows 10) of system disk is reserved for the system recovery software.

1TB M.2 2280 PCIe NVMe Three Layer Cell SSD

Drive Weight < 10a Capacity 1TB Height 2.38mm Length 80mm Width 22mm PCIE Gen3 Interface **Maximum Sequential Read** Up to 3480MB/s **Maximum Sequential Write** Up to 3037MB/s



Technical Specifications – Storage

Logical Blocks 2,000,409,264

Operating Temperature 0° to 70°C (32° to 158°F) [ambient temp]

Features TRIM; ASPM L1.2

NOTE: For hard drives and solid state drives, GB = 1 billion bytes. TB = 1 trillion bytes. Actual formatted capacity is less. Up to 36 GB (for Windows 10) of system disk is reserved for the system recovery software.

2TB M.2 2280 PCIe NVMe Three Layer Cell SSD

Drive Weight < 10a Capacity 2TB Height 2.38mm 80mm Length Width 22mm Interface PCIE Gen3 **Maximum Sequential Read** Up to 3000MB/s **Maximum Sequential Write** Up to 2900MB/s **Logical Blocks** 3,907,029,168

Operating Temperature 0° to 70°C (32° to 158°F) [ambient temp]

Features TRIM; ASPM L1.2

NOTE: For hard drives and solid state drives, GB = 1 billion bytes. TB = 1 trillion bytes. Actual formatted capacity is less. Up to 36 GB (for Windows 10) of system disk is reserved for the system recovery software.

256GB M.2 2280 PCIe NVMe Self Encrypted OPAL2 Three Layer Cell SSD

Drive Weight < 10q Capacity 256GB Height 2.38mm Length 80mm Width 22mm Interface PCIE Gen3 **Maximum Sequential Read** Up to 2700MB/s **Maximum Sequential Write** Up to 1000MB/s **Logical Blocks** 500,118,192

Operating Temperature 0° to 70°C (32° to 158°F) [ambient temp]

Features APST; ASPM L1.2; NVME spec 1.2; TCG-OPAL2 security

NOTE: For hard drives and solid state drives, GB = 1 billion bytes. TB = 1 trillion bytes. Actual formatted capacity is less. Up to 36 GB (for Windows 10) of system disk is reserved for the system recovery software.

512GB M.2 2280 PCIe NVMe Self Encrypted OPAL2 Three Layer Cell SSD

Drive Weight < 10g
Capacity 512GB
Height 2.38mm
Length 80mm
Width 22mm
Interface PCIE Gen3



Technical Specifications – Storage

Maximum Sequential Read Up to 2900MB/s **Maximum Sequential Write** Up to 1100MB/s **Logical Blocks** 1,000,215,216

Operating Temperature 0° to 70°C (32° to 158°F) [ambient temp]

Features APST; ASPM L1.2; NVME spec 1.2; TCG-OPAL2 security

NOTE: For hard drives and solid state drives, GB = 1 billion bytes. TB = 1 trillion bytes. Actual formatted capacity is less. Up to 36 GB (for Windows 10) of system disk is reserved for the system recovery software.

OPTICAL DISC DRIVES

HP 9.5mm Slim DVD-ROM Drive

Height 9.5 mm height

Orientation Either horizontal or vertical

Interface type SATA/ATAPI

Dimensions (W x H x D) 5.04 x 0.37 x 5.0 in (128 x 9.5 x 127 mm) without bezel

Up to 0.31 lb (140g) without bezel Weight (max)

Read Speeds DVD+R/-R/+RW/

> -RW/+R DL /-R DL Up to 8X DVD-ROM Up to 8X CD-ROM, CD-R Up to 24X CD-RW Up to 24X

Access time

(typical reads, including

Power

settling)

Source Slimline SATA DC power receptacle

DC Power Requirement 5 VDC ± 5%-100 mV ripple p-p DC Current 5 VDC (< 1000 mA typical, 1600 mA maximum)

Random: DVD-ROM: 170 ms (typical), CD-ROM: 170 ms (typical)

Full stroke: DVD-ROM: 320 ms (typical), CD-ROM: 320 ms (typical)

Environmental conditions

Temperature 41° to 122° F (5° to 50° C)

(operating - non-

Relative Humidity 10% to 80%

condensing) Maximum Wet Bulb Temperature 84° F (29° C)

HP 9.5mm Slim DVD Writer Drive

Height 9.5 mm height

Orientation Either horizontal or vertical

Interface type SATA/ATAPI

Disc recording capacity Up to 8.5 GB DL or 4.7 GB standard

Dimensions (W x H x D) 5.04 x 0.37 x 5.0 in (128 x 9.5 x 127 mm) without bezel

Weight (max) 0.31 lb (140 g)

Write Speeds DVD-R DL - Up to 6X

> DVD+R - Up to 8X DVD+RW - Up to 8X DVD+R DL - Up to 6X DVD-R - Up to 8X DVD-RW - Up to 6X CD-R - Up to 24X CD-RW - Up to 10X

Read Speeds DVD-RW, DVD+RW - Up to 8X



Technical Specifications – Storage

DVD-R DL, DVD+R DL - Up to 8X DVD+R, DVD-R - Up to 8X DVD-ROM DL, DVD-ROM - Up to 8X

CD-ROM, CD-R - Up to 24X

CD-RW - Up to 24X

(typical reads, including

Access time

Random DVD-ROM: 170 ms (typical), CD-ROM: 170 ms (typical) Full Stroke DVD-ROM: 320 ms (typical), CD-ROM: 320 ms (typical)

settling) Stop Time 6 seconds (typical)

Power Source Slimline SATA DC power receptacle

DC Power Requirement 5 VDC ± 5%-100 mV ripple p-p DC Current 5 VDC (< 1000 mA typical, 1600 mA maximum)

Environmental conditions

Temperature 41° to 122° F (5° to 50° C) Relative Humidity 10% to 80%

(operating - noncondensing)

Maximum Wet Bulb Temperature 84° F (29° C)

HP 9.5mm Slim Blu-Ray Writer Drive

Height 9.5 mm height

Orientation Either horizontal or vertical

Interface type SATA/ATAPI

Disc recording capacity Up to 128 GB QL, 100 GB TL, 50 GB DL or 25 GB standard SL **Dimensions (W x H x D)** 5.04 x 0.37 x 5.0 in (128 x 9.5 x 127 mm) without bezel

Weight (max) Write Speeds

0.29 lb (132 g)
BD-R SL/DL Up to 6X
BD-R TL/QL Up to 4X
BD-RE Up to 2X

DVD-RE UP to 8X
DVD-R DL - Up to 6X
DVD-RW Up to 6X
DVD+R Up to 8X
DVD+R DL - Up to 6X
DVD+RW Up to 8X
DVD+RW Up to 8X
DVD-RAM Up to 5X
CD-R Up to 24X
CD-RW Up to 10X

Read Speeds BD-ROM Up to 6X

BD-R Up to 6X

BD-RE SL/DL Up to 6X
BD-RE TL Up to 4X
DVD-ROM Up to 8X
DVD-R SL/DL Up to 8X
DVD-R Up to 8X
DVD-RW Up to 8X
DVD+R SL/DL Up to 8X
DVD+R SL/DL Up to 8X
DVD+R Up to 8X
DVD+R Up to 8X

BDMV (AACS Compliant Disc) Up to 6x/2x (Read/Play) DVD-RAM Up to 5x

DVD-Video (CSS Compliant Disc)

Up to 8x/4x (Read/Play) CD-R/RW/ROM Up to 24x

CD-DA (DAE) Up to 24X/10X (Read/Play)



Technical Specifications – Storage

Access time Random BD-ROM: 205 ms (typical), DVD-ROM: 185 ms (typical),

(typical reads, including CD-ROM: 165 ms (typical)

settling) Full Stroke BD-ROM: 350 ms (typical), DVD-ROM: 345 ms (typical),

CD-ROM: 340 ms (typical)

Power Source Slimline SATA DC power receptacle

DC Power Requirement 5 VDC ± 5%-100 mV ripple p-p DC Current 5 VDC -1200 mA typical, 2000 mA maximum

Environmental conditions Temperature 41° to 122° F (5° to 50° C)

(operating - non- Relative Humidity 10% to 80%

condensing) Maximum Wet Bulb Temperature 84° F (29° C)





Technical Specifications – Networking and Communications

NETWORKING AND COMMUNICATIONS

Realtek RTK8111FP 10/100/1	000 Integrated NIC
Connector	RJ-45
System Interface	PCIe + SMBus
Data rates supported	10 Mbit/s operation (10BASE-T; IEEE 802.3i; IEEE 802.3 clauses 13-14)
	100 Mbit/s operation (100BASE-TX; IEEE 802.3u; IEEE 802.3 clauses 21-30)
	1000 Mbit/s operation (1000BASE-T; IEEE 802.3ab; IEEE 8023 clauses 40)
	Auto-Negotiation (Automatic Speed Selection)
	Full Duplex Operation at all Speeds, Half Duplex operation at 10 and 100 Mbit/s
IEEE Compliance	IEEE 802.1p QoS (Quality of Service) Support
	IEEE 802.1q VLAN support
	IEEE 802.3x Flow Control (IEEE 802.3 clauses 31-32; configurable)
	IEEE 802.3az EEE (Energy Efficient Ethernet)
Performance	TCP/IP/UDP Checksum Offload (configurable)
	Protocol Offload (ARP & NS)
	Large send offload and Giant send offload
	Receiving Side Scaling
	Jumbo Frame 9K
Power consumption	Cable Disconnection: 25mW
	100Mbps Full Run: 450mW
	1000bp Full Run: 1000mW
	WoL Enable(S3/S4/S5): 50mW
	WoL Disable(S3/S4/S5): 25mW
Power	ACPI compliant – multiple power modes
Management	Situation-sensitive features reduce power consumption
-	Advanced link down power saving for reducing link down power consumption
Management Interface	Auto MDI/MDIX Crossover cable detection
IT Manageability	Wake-on-LAN from standby and hibernation (Magic Packet and Microsoft Wake-Up Frame);
	Wake-on-LAN from off (Magic Packet only)
	PXE 2.1 Remote Boot
	Statistics Gathering (SNMP MIB II, Ethernet-like MIB, Ethernet MIB (802.3x, clause 30)
	Comprehensive diagnostic and configuration software suite
	Virtual Cable Doctor for Ethernet cable status
Security & Manageability	Support DASH 1.2 compliant

Realtek RTL8852AE 802.11ax 2x2 Wi-Fi® + BT5.2 (802.11ax 2x2, supporting gigabit data rate)

NOTE: Wi-Fi 5 or 6 is designed to support gigabit data rate when transferring files between two devices connected to the same router. Requires a wireless router, sold separately, that supports 80MHz and higher channels.

Wireless LAN Standards	IEEE 802.11a
	IEEE 802.11b
	IEEE 802.11g
	IEEE 802.11n
	IEEE 802.11ac
	IEEE 802.11ax
	IEEE 802.11d
	IEEE 802.11e
	IEEE 802.11h
	IEEE 802.11i
	IEEE 802.11k
	IEEE 802.11r
	IEEE 802.11v



Interoperability	Wi-Fi CERTIFIED™ modules			
Frequency Band	802.11b/g/n/ax			
rrequency band	• 2.402 – 2.482 GHz			
	802.11a/n/ac/ax			
	• 4.9 – 4.95 GHz (Japan)			
	• 5.15 – 5.25 GHz			
	• 5.25 – 5.35 GHz			
	• 5.47 – 5.725 GHz			
	• 5.825 – 5.850 GHz			
Data Rates	• 802.11b: 1, 2, 5.5, 11 Mbps			
	• 802.11g: 6, 9, 12, 18, 24, 36, 48, 54 Mbps			
	• 802.11a: 6, 9, 12, 18, 24, 36, 48, 54 Mbps			
	• 802.11n: MCS 0 ~ MCS 15, (20MHz, and 40MHz)			
	• 802.11ac: MCS0 ~ MCS9, (1SS, and 2SS) (20MHz, 40MHz & 80MHz)			
	• 802.11ax: MCS0 ~ MCS11, (1SS and 2SS) (20MHz, 40MHz, ,80MHz)			
Modulation	Direct Sequence Spread Spectrum			
	BPSK, QPSK, CCK, 16-QAM, 64-QAM, 256-QAM, 1024QAM			
Security ³	• IEEE and Wi-Fi CERTIFIED™ 64 / 128 bit WEP encryption for a/b/g mode only			
•	AES-CCMP: 128 bit in hardware			
	802.1x authentication			
	• WPA, WPA2: 802.1x. WPA-PSK, WPA2-PSK, TKIP, and AES.			
	WPA2 certification			
	WPA3 certification			
	• IEEE 802.11i			
	• WAPI			
Network Architecture	Ad-hoc (Peer to Peer)			
Models	Infrastructure (Access Point Required)			
Roaming	IEEE 802.11 compliant roaming between access points			
Output Power ²	• 802.11b: +18.5dBm minimum			
	• 802.11g: +17.5dBm minimum			
	• 802.11a: +18.5dBm minimum			
	• 802.11n HT20(2.4GHz): +15.5dBm minimum			
	• 802.11n HT40(2.4GHz): +14.5dBm minimum			
	• 802.11n HT20(5GHz): +15.5dBm minimum			
	• 802.11n HT40(5GHz): +14.5dBm minimum			
	 802.11n HT40(5GHz): +14.5dBm minimum 802.11ac VHT80(5GHz): +11.5dBm minimum 			
	 802.11n HT40(5GHz): +14.5dBm minimum 802.11ac VHT80(5GHz): +11.5dBm minimum 802.11ax HT40(2.4GHz): +10dBm minimum 			
	 802.11n HT40(5GHz): +14.5dBm minimum 802.11ac VHT80(5GHz): +11.5dBm minimum 802.11ax HT40(2.4GHz): +10dBm minimum 802.11ax VHT160(5GHz): +10dBm minimum 			
Power Consumption	 802.11n HT40(5GHz): +14.5dBm minimum 802.11ac VHT80(5GHz): +11.5dBm minimum 802.11ax HT40(2.4GHz): +10dBm minimum 802.11ax VHT160(5GHz): +10dBm minimum Transmit mode: 2.5 W 			
Power Consumption	802.11n HT40(5GHz): +14.5dBm minimum 802.11ac VHT80(5GHz): +11.5dBm minimum 802.11ax HT40(2.4GHz): +10dBm minimum 802.11ax VHT160(5GHz): +10dBm minimum Transmit mode: 2.5 W Receive mode: 2 W			
Power Consumption	 802.11n HT40(5GHz): +14.5dBm minimum 802.11ac VHT80(5GHz): +11.5dBm minimum 802.11ax HT40(2.4GHz): +10dBm minimum 802.11ax VHT160(5GHz): +10dBm minimum Transmit mode: 2.5 W Receive mode: 2 W Idle mode: (PSP) 180 mW (WLAN Associated) 			
Power Consumption	 802.11n HT40(5GHz): +14.5dBm minimum 802.11ac VHT80(5GHz): +11.5dBm minimum 802.11ax HT40(2.4GHz): +10dBm minimum 802.11ax VHT160(5GHz): +10dBm minimum Transmit mode: 2.5 W Receive mode: 2 W Idle mode: (PSP) 180 mW (WLAN Associated) Idle mode: 50 mW (WLAN unassociated) 			
Power Consumption	 802.11n HT40(5GHz): +14.5dBm minimum 802.11ac VHT80(5GHz): +11.5dBm minimum 802.11ax HT40(2.4GHz): +10dBm minimum 802.11ax VHT160(5GHz): +10dBm minimum Transmit mode: 2.5 W Receive mode: 2 W Idle mode: (PSP) 180 mW (WLAN Associated) Idle mode: 50 mW (WLAN unassociated) Connected Standby/Modern Standby: 10mW 			
Power Consumption	 802.11n HT40(5GHz): +14.5dBm minimum 802.11ac VHT80(5GHz): +11.5dBm minimum 802.11ax HT40(2.4GHz): +10dBm minimum 802.11ax VHT160(5GHz): +10dBm minimum Transmit mode: 2.5 W Receive mode: 2 W Idle mode: (PSP) 180 mW (WLAN Associated) Idle mode: 50 mW (WLAN unassociated) 			
·	802.11n HT40(5GHz): +14.5dBm minimum 802.11ac VHT80(5GHz): +11.5dBm minimum 802.11ax HT40(2.4GHz): +10dBm minimum 802.11ax VHT160(5GHz): +10dBm minimum Transmit mode: 2.5 W Receive mode: 2 W Idle mode: (PSP) 180 mW (WLAN Associated) Idle mode: 50 mW (WLAN unassociated) Connected Standby/Modern Standby: 10mW Radio disabled: 8 mW			
Power Consumption Power Management	802.11n HT40(5GHz): +14.5dBm minimum 802.11ac VHT80(5GHz): +11.5dBm minimum 802.11ax HT40(2.4GHz): +10dBm minimum 802.11ax VHT160(5GHz): +10dBm minimum Transmit mode: 2.5 W Receive mode: 2 W Idle mode: (PSP) 180 mW (WLAN Associated) Idle mode: 50 mW (WLAN unassociated) Connected Standby/Modern Standby: 10mW Radio disabled: 8 mW ACPI and PCI Express compliant power management			
Power Management	802.11n HT40(5GHz): +14.5dBm minimum 802.11ac VHT80(5GHz): +11.5dBm minimum 802.11ax HT40(2.4GHz): +10dBm minimum 802.11ax VHT160(5GHz): +10dBm minimum Transmit mode: 2.5 W Receive mode: 2 W Idle mode: (PSP) 180 mW (WLAN Associated) Idle mode: 50 mW (WLAN unassociated) Connected Standby/Modern Standby: 10mW Radio disabled: 8 mW ACPI and PCI Express compliant power management 802.11 compliant power saving mode			
·	802.11n HT40(5GHz): +14.5dBm minimum 802.11ac VHT80(5GHz): +11.5dBm minimum 802.11ax HT40(2.4GHz): +10dBm minimum 802.11ax VHT160(5GHz): +10dBm minimum Transmit mode: 2.5 W Receive mode: 2 W Idle mode: (PSP) 180 mW (WLAN Associated) Idle mode: 50 mW (WLAN unassociated) Connected Standby/Modern Standby: 10mW Radio disabled: 8 mW ACPI and PCI Express compliant power management 802.11 compliant power saving mode 802.11b, 1Mbps: -93.5dBm maximum			
Power Management	 802.11n HT40(5GHz): +14.5dBm minimum 802.11ac VHT80(5GHz): +11.5dBm minimum 802.11ax HT40(2.4GHz): +10dBm minimum 802.11ax VHT160(5GHz): +10dBm minimum Transmit mode: 2.5 W Receive mode: 2 W Idle mode: (PSP) 180 mW (WLAN Associated) Idle mode: 50 mW (WLAN unassociated) Connected Standby/Modern Standby: 10mW Radio disabled: 8 mW ACPI and PCI Express compliant power management 802.11 compliant power saving mode 802.11b, 1Mbps: -93.5dBm maximum 802.11b, 11Mbps: -84dBm maximum 			
Power Management	802.11n HT40(5GHz): +14.5dBm minimum 802.11ac VHT80(5GHz): +11.5dBm minimum 802.11ax HT40(2.4GHz): +10dBm minimum 802.11ax VHT160(5GHz): +10dBm minimum Transmit mode: 2.5 W Receive mode: 2 W Idle mode: (PSP) 180 mW (WLAN Associated) Idle mode: 50 mW (WLAN unassociated) Connected Standby/Modern Standby: 10mW Radio disabled: 8 mW ACPI and PCI Express compliant power management 802.11 compliant power saving mode 802.11b, 1Mbps: -93.5dBm maximum 802.11b, 11Mbps: -84dBm maximum 802.11a/g, 6Mbps: -86dBm maximum			
Power Management	 802.11n HT40(5GHz): +14.5dBm minimum 802.11ac VHT80(5GHz): +11.5dBm minimum 802.11ax HT40(2.4GHz): +10dBm minimum 802.11ax VHT160(5GHz): +10dBm minimum Transmit mode: 2.5 W Receive mode: 2 W Idle mode: (PSP) 180 mW (WLAN Associated) Idle mode: 50 mW (WLAN unassociated) Connected Standby/Modern Standby: 10mW Radio disabled: 8 mW ACPI and PCI Express compliant power management 802.11 compliant power saving mode 802.11b, 1Mbps: -93.5dBm maximum 802.11b, 11Mbps: -84dBm maximum 			



	1			
	-64dBm maximum			
	802.11ac, MCS0: -84dBm maximum 802.11ac, MCS9: -59dBm maximum			
	,			
	802.11ax, MCS11(HE40): -57dBm maximum 802.11ax, MCS11(HE80): -54dBm maximum			
• • • • • • • • • • • • • • • • • • • •	· · · · · · · · · · · · · · · · · · ·			
Antenna type	High efficiency antenna with spatial diversity, mounted in the display enclosure			
	Two embedded dual band 2.4/5 GHz antennas are provided to the card to supp MIMO communications and Bluetooth communications			
Farms Factor				
Form Factor	PCI-Express M.2 M			
Dimensions	1. Type 2230: 2.3			
Weight	1. Type 2230: 2.8g	7 x 12.0 x 16.0 mm		
weight	2. Type 126: 1.3g	9		
Operating Voltage	3.3v +/- 9%			
Temperature	Operating	14° to 158° F (–10° to 70° C)		
remperature	Non-operating	-40° to 176° F (-40° to 80° C)		
Humidity	Operating	10% to 90% (non-condensing)		
- indimiturely	Non-operating	5% to 95% (non-condensing)		
Altitude	Operating	0 to 10,000 ft (3,048 m)		
nttitude	Non-operating	0 to 50,000 ft (3,048 ff)		
LED Activity		o OFF; LED Off – Radio ON		
•	1	•		
HP Integrated Module with Blu	etooth 4.0/4.1/4.2/	5.0 Wireless Technology		
Bluetooth® Specification	4.0/4.1/4.2/5.0 Cor	mpliant		
Frequency Band	2402 to 2480 MHz			
Number of Available Channels	Legacy: 0~79 (1 MF	Hz/CH)		
	BLE: 0~39 (2 MHz/CH)			
Data Rates and Throughput	Legacy: 3 Mbps data rate; throughput up to 2.17 Mbps			
	BLE: 1 Mbps data rate; throughput up to 0.2 Mbps			
	Legacy: Synchronous Connection Oriented links up to 3, 64 kbps, voice channels			
		ous Connection Less links 2178.1 kbps/177.1 kbps asymmetric (3-DH5) or		
	864 kbps symmetri			
Transmit Power		mponent shall operate as a Class II Bluetooth device with a maximum		
		+ 9.5 dBm for BR and EDR.		
Power Consumption	Peak (Tx) 330 mW			
i ower consumption	Peak (Rx) 230 mW			
	Selective Suspend 17 mW			
Bluetooth® Software Supported	Microsoft Windows Bluetooth® Software			
Link Topology	I-lici Osoft Williaows	Bluctooth Software		
Power Management	Microsoft Windows	ACPI, and USB Bus Support		
Certifications		5C, Section 15.247 & 15.249		
Certifications	FCC (47 CFR) Part 1	5C, Section 15.247 & 15.249		
Power Management	ETS 300 328, ETS 300 826			
Certifications	Low Voltage Directive IEC950			
	UL, CSA, and CE Mark			
Bluetooth Profiles Supported	BT4.1-ESR 5/6/7 Co	ompliance		
	LE Link Layer Ping			
	LE Dual Mode			
	LE Link Layer			
	LE Low Duty Cycle Directed Advertising			
	LE L2CAP Connection	on Oriented Channels		



Train Nudging & Interlaced Scan
BT4.2 ESR08 Compliance
LE Secure Connection- Basic/Full
LE Privacy 1.2 –Link Layer Privacy
LE Privacy 1.2 –Extended Scanner Filter Policies
LE Data Packet Length Extension
FAX Profile (FAX)
Basic Imaging Profile (BIP)2
Headset Profile (HSP)
Hands Free Profile (HFP)
Advanced Audio Distribution Profile (A2DP)
BT5.1
ESR9/10 Compliance
LE Advertisement Extensions
Channel Selection Algo
Limited High Duty Cycle Non-Connectable Advertising
2Mbps LE
LE Long Range

Realtek RTL8822CE 802.11ac 2x2 Wi-Fi + BT5				
Wireless LAN Standards	IEEE 802.11a			
	IEEE 802.11b			
	IEEE 802.11g			
	IEEE 802.11n			
	IEEE 802.11ac			
	IEEE 802.11d			
	IEEE 802.11e			
	IEEE 802.11h			
	IEEE 802.11i			
	IEEE 802.11k			
	IEEE 802.11r			
	IEEE 802.11v			
Interoperability	Wi-Fi® CERTIFIED™			
Frequency Band	802.11b/g/n			
	• 2.402 – 2.482 GHz			
	802.11a/n/ac			
	• 4.9 – 4.95 GHz (Japan)			
	• 5.15 – 5.25 GHz			
	• 5.25 – 5.35 GHz			
	• 5.47 – 5.725 GHz			
	• 5.825 – 5.850 GHz			
Data Rates	• 802.11b: 1, 2, 5.5, 11 Mbps			
	• 802.11g: 6, 9, 12, 18, 24, 36, 48, 54 Mbps			
	• 802.11a: 6, 9, 12, 18, 24, 36, 48, 54 Mbps			
	• 802.11n: MCS 0 ~ MCS 15, (20MHz, and 40MHz)			
	• 802.11ac : MCS0 ~ MCS9, (1SS, and 2SS) (20MHz, 40MHz, and 80MHz)			
Modulation	Direct Sequence Spread Spectrum			
	BPSK, QPSK, CCK, 16-QAM, 64-QAM, 256-QAM			
Security ³	• IEEE and WiFi compliant 64 / 128 bit WEP encryption for a/b/g mode only			
	AES-CCMP: 128 bit in hardware			
	802.1x authentication			
	• WPA, WPA2: 802.1x. WPA-PSK, WPA2-PSK, TKIP, and AES.			
	WPA2 certification			
	• IEEE 802.11i			



	• WAPI					
Network Architecture	Ad-hoc (Peer to Peer)					
Models	Infrastructure (Acc	cess Point Required)				
Roaming		liant roaming between access points				
Output Power ²	• 802.11b : +14dBm minimum					
	• 802.11g: +12dB					
	• 802.11a: +12dB					
	• 802.11n HT20(2.4GHz): +12dBm minimum					
		.4GHz):+12dBm minimum				
		GHz): +10dBm minimum				
	• 802.11n HT40(5GHz): +10dBm minimum					
		(5GHz): +10dBm minimum				
Power Consumption	• Transmit mode2					
	• Receive mode					
		180 mW (WLAN Associated)				
		V (WLAN unassociated)				
	Connected Stand Dadie disabled Stand					
Daway Managament	Radio disabled 8 ACDI and DCI Evers	mw ess compliant power management				
Power Management	•	, ,				
Deseiver Consisivitus		power saving mode 93.5dBm maximum				
Receiver Sensitivity ³						
	802.11b, 11Mbps: -84dBm maximum					
		802.11a/g, 6Mbps: -86dBm maximum 802.11a/g, 54Mbps: -72dBm maximum				
	802.11n, MCS07: -67dBm maximum					
	-	802.11n, MCS15: -64dBm maximum				
	802.11ac, MCS0: -84dBm maximum 802.11ac, MCS9: -59dBm maximum					
Antenna type		tenna with spatial diversity, mounted in the display enclosure				
	Two embedded dual band 2.4/5 GHz antennas are provided to the card to support WLAN					
		tions and Bluetooth communications				
Form Factor		liniCard with CNVi Interface				
Dimensions	1. Type 2230 : 2.3					
	2. Type 1216: 1.67	7 x 12.0 x 16.0 mm				
Weight	1. Type 2230 : 2.8	g				
	2. Type 126: 1.3g					
Operating Voltage	3.3v +/- 9%					
Temperature	Operating	14° to 158° F (–10° to 70° C)				
	Non-operating	-40° to 176° F (-40° to 80° C)				
Humidity	Operating	10% to 90% (non-condensing)				
	Non-operating	5% to 95% (non-condensing)				
Altitude	Operating	0 to 10,000 ft (3,048 m)				
	Non-operating 0 to 50,000 ft (15,240 m)					
LED Activity	LED Amber – Radio OFF;					
	LED Off – Radio ON					
HP Integrated Module with Blueto	oth 4.0/4.1/4.2/5.0 W	lireless Technology				
Bluetooth® Specification	4.0/4.1/4.2/5.0 Cor	4.0/4.1/4.2/5.0 Compliant				
Frequency Band	2402 to 2480 MHz					
Number of Available Channels	Legacy: 0~79 (1 MHz/CH)					
note note to the state of the s	BLE: 0~39 (2 MHz/CH)					
Data Rates and Throughput	Legacy: 3 Mbps dat	a rate; throughput up to 2.17 Mbps				



	BLE: 1 Mbps data rate; throughput up to 0.2 Mbps		
	Legacy: Synchronous Connection Oriented links up to 3, 64 kbps, voice channels Legacy: Asynchronous Connection Less links 2178.1 kbps/177.1 kbps asymmetric (3-DH5) or 864 kbps symmetric (3-EV5)		
Transmit Power	The Bluetooth component shall operate as a Class II Bluetooth device with a maximum transmit power of + 4 dBm for BR and EDR.		
Power Consumption	Peak (Tx) 330 mW Peak (Rx) 230 mW Selective Suspend 17 mW		
Bluetooth® Software Supported Link Topology	Microsoft Windows Bluetooth® Software		
Power Management	ETS 300 328, ETS 300 826		
Certifications	FCC (47 CFR) Part 15C, Section 15.247 & 15.249		
Power Management	ETS 300 328, ETS 300 826		
Certifications	Low Voltage Directive IEC950		
	UL, CSA, and CE Mark		
Bluetooth Profiles Supported	BT4.1-ESR 5/6/7 Compliance		
	LE Link Layer Ping		
	LE Dual Mode		
	LE Link Layer		
	LE Low Duty Cycle Directed Advertising LE L2CAP Connection Oriented Channels		
	Train Nudging & Interlaced Scan		
	BT4.2 ESR08 Compliance		
	LE Secure Connection- Basic/Full		
	LE Privacy 1.2 –Link Layer Privacy		
	LE Privacy 1.2 –Extended Scanner Filter Policies		
	LE Data Packet Length Extension		
	FAX Profile (FAX)		
	Basic Imaging Profile (BIP)2		
	Headset Profile (HSP)		
	Hands Free Profile (HFP)		
	Advanced Audio Distribution Profile (A2DP)		



Technical Specifications – Input/Output Devices

I/O DEVICES

Mechanical

HP USB Premium Keyboard

Keys 104, 105 layout (depending upon country)

Physical Characteristics Dimensions (L x W x H) 17.04 x 5.55 x 0.52 in (433 x 141 x13.2 mm)

Weight 1.54 lb (698g)

Operating voltage 5 VDC, +/-5%

Power consumption 35mA (All LED on)

Electrical System interface USB Type A plug connector

ESD Contact Discharge: 8 KV Air Discharge: 15 KV

EMI - RFI Conforms to FCC rules for a Class B computing device

Keycaps Low-profile design

Switch actuation 60±10g nominal peak force with tactile feedback

Switch life 10 million keystrokes (Life tester)

Switch type Contamination-resistant switch membrane

Key-leveling mechanisms For all double-wide and greater-length keys

Cable length 6 ft (1.8 m)

Acoustics 43-dBA maximum sound pressure level

Operating temperature 50° to 122° F (10° to 50° C)

Non-operating temperature -22° to 140° F (-30° to 60° C)

Operating humidity 10% to 90% (non-condensing at ambient)
Non-operating humidity 20% to 80% (non-condensing at ambient)

Environmental Operating shock 40 g, six surfaces

Non-operating shock 80 g, six surfaces

Operating vibration 2-g peak acceleration

Non-operating vibration 4-g peak acceleration

Drop (out of box) 26 in (66 cm) on carpet, six-drop sequence

Drop (in box) 30 in (76.2 cm) on concrete, 16-drop sequence

Approvals UL, FCC, CE Mark, TUV GS, VCCI, BSMI, C-Tick, KC

Ergonomic Compliance TUVGS

Kit Contents Keyboard, QSP Warranty Card Product Notice



Technical Specifications – Input/Output Devices

HP USB Premium Mouse

Dimensions (H x L x W) 4.21 x 2.64 x 1.52 in (107 x 67 x 38.7 mmm)

Weight 0.19lb (90g)

Operating temperature 50° to 122°F (10° to 50° C) Non-operating temperature -22° to 140°F (-30° to 60° C)

Operating humidity 10% to 90% (non-condensing at ambient)

Non-operating humidity 20% to 80% (non condensing at ambient)

Environmental Operating shock 50 g, 6 surfaces

Non-operating shock 80 g, 6 surfaces

Operating vibration 2 g peak acceleration Non-operating vibration 4 g peak acceleration

Operating voltage 5 VDC, +/-5%

Electrical Power consumption 12mA

Connector USB 2.0

Type 3D mouse (3 keys and wheel)

Resolution 800, 1200, 1600 DPI Sensor Pixart PAN3606DL

Tracking acceleration 8G(max), 1G=9.8m/s2

Tracking speed Cable length 6 ft (1.8 m)

Color Jack Black

Regulatory approvals Compliant UL, FCC, CE Mark, TUV GS, VCCI, BSMI, C-Tick, KC

HP Wired Desktop 320M Mouse

Dimensions (H x L x W) 35.5mm x 103.8mm x 63.4mm

Weight 75.8 +/- 10 g

ColorBlackConnectorUSB

Cable Length 1800mm

Sustainability Low halogen PCBA

Resolution 1000 DPI sensitivity

Buttons Two primary buttons and clickable scroll wheel

HP Wired Desktop 320K Keyboard

Dimensions (H x L x W) 16.7mm x 426.2mm x 110.9mm

Weight 413 +/- 30 q

ColorBlackConnectorUSB

Cable Length 1800mm



Mechanical

Technical Specifications – Input/Output Devices

Keys 104, 105, 107, 109

Operating Voltage 5V

Power Consumption 50mA – 100mA

Switch Life 10M

Switch Type Plunger

Operating Temperature 10°C to 50°C **Non- Operating** 30°C to 65°C

Temperature

Operating Humidity 10% to 90% Non- Operating Humidity 0% to 90%

Sustainability Greater than 50% post-consumer recycled plastic content and low halogen PCBA

HP USB Mouse

Mechanical

Dimensions (H x L x W) 37mm*115mm*62.9mm

Weight 90 +10g/- 5 g

Color Black
Connector USB

Resolution 800 DPI sensitivity

Buttons Two primary buttons and clickable scroll wheel



Technical Specifications – Audio/Multimedia

AUDIO/MULTIMEDIA

HP EliteDesk 805 G6 Small Form Factor Business PC

Type Integrated

HD Stereo Codec Conexant Zuma CX20632 / Realtek ALC 3867

Audio I/O Ports Front: 1 - Headset connector supports a CTIA style headset and is re-taskable as a Line-in, Line-

out, Microphone-in or Headphone-out port

1 - Headphone port Rear: Line-out

Line-in which is retaskable as a Microphone Input

All ports are 3.5mm and support stereo

Internal Speaker Amplifier 2W class D mono amplifier for the internal speaker only. External speakers must be powered

externally

Multi-streaming Capable Playback multi-streaming allows for independent audio streams to be sent to/from the front and

rear jacks or integrated speaker

Sampling Independent sampling rates for DAC's and ADC's; supports resolutions from 16 to 24-bit; 44.1 kHz

to 192 kHz for DAC and 44.1 kHz to 96 kHz for ADC

Wavetable Synthesis Yes - Uses OS soft wavetable

Analog Audio Yes

of Channels on Line-Out Stereo (Left & Right channels)

Internal Speaker Yes

HP EliteDesk 805 G6 Desktop Mini Business PC

Type Integrated

HD Stereo Codec Conexant Zuma ALC3205 / Realtek ALC 3867

Audio I/O Ports Front: 1 - Headset connector supports a CTIA style headset and is re-taskable as a Line-in, Line-

out, Microphone-in or Headphone-out port

1 - Headphone port

All ports are 3.5mm and support stereo

Internal Speaker Amplifier 2W class D mono amplifier for the internal speaker only. External speakers must be powered

Multi-streaming Capable Playback multi-streaming allows for independent audio streams to be sent to/from the front and

rear jacks or integrated speaker

Sampling Independent sampling rates for DAC's and ADC's; supports resolutions from 16 to 24-bit; 44.1 kHz

to 192 kHz for DAC and 44.1 kHz to 96 kHz for ADC

Wavetable Synthesis Yes - Uses OS soft wavetable

Analog Audio Yes

of Channels on Line-Out Stereo (Left & Right channels)

Internal Speaker Yes



Technical Specifications – Power

POWER

HP EliteDesk 805 G6 Small Form Factor Business PC UNIT ENVIRONMENT AND OPERATING CONDITIONS

Temperature Range Operating: 5°C ~50°C

Non-Operating: -40°C ~66°C

Relative Humidity Operating 5% to 90% relative humidity at max inlet temperature

Non-Operating 5% to 90% relative humidity at max inlet temperature

Maximum Altitude Operating: 5000m

(unpressurized) Non-operating: 50,000 ft (15240 m)

HP EliteDesk 805 G6 Desktop Mini Business PC UNIT ENVIRONMENT AND OPERATING CONDITIONS

Temperature Range Operating: 5°C ~35°C

Non-Operating: -40°C ~66°C

Relative Humidity Operating 5% to 90% relative humidity at max inlet temperature

Non-Operating 5% to 90% relative humidity at max inlet temperature

Maximum Altitude Operating: 5000m

(unpressurized) Non-operating: 50,000 ft (15240 m)

DM SFF

80 PLUS Platinum		180W active PFC 87/90/87% efficient at 20/50/100% load (115V) 90/92/89% efficient at 20/50/100% load (230V 210W active PFC 90/92/89% efficient at 20/50/100% load(115V) 91/93/90% efficient at 20/50/100% load(230V)
	External power supply 65W EPS, 88% average efficiency at 115V & 89% at 230Vac 90W EPS, 88% average efficiency at 115V & 89% at 230Vac 150W EPS, 88% average efficiency at 115V & 89% at	Internal power supply
Operating Voltage Range	90Vac~264Vac	90Vac~264Vac
Rated Voltage Range	100Vac~240Vac	100Vac~240Vac
Rated Line Frequency	50HZ~60HZ	50HZ~60HZ
Operating Line Frequency	47HZ~63HZ	47HZ~63HZ
Rated Input Current with Energy Efficient* Power Supply	65W≦1.6A 90W≦1.7A 150WW≦2.5A	180W ≦ 2.3A 210W ≦ 2.5A



Technical Specifications – Power

DC Output	+19.5V	+12V
Current Leakage (NFPA 99: 2012)	Less than 500 microamps of leakage current at 120 Vac with the ground wire disconnected, as required for Non-patient Electrical Appliances and Equipment used in a patient care facility or that contact patients in normal use. Per section 10.3.5.1. Less than 100 microamps of leakage current at 120 Vac with the ground wire intact with normal polarity, as required for Non-patient Electrical Appliances and Equipment used in a patient care facility or that contact patients in normal use. Per section 10.3.5.1.	Less than 500 microamps of leakage current at 120 Vac with the ground wire disconnected, as required for Non-patient Electrical Appliances and Equipment used in a patient care facility or that contact patients in normal use. Per section 10.3.5.1. Less than 100 microamps of leakage current at 120 Vac with the ground wire intact with normal polarity, as required for Non-patient Electrical Appliances and Equipment used in a patient care facility or that contact patients in normal use. Per section 10.3.5.1.
Power Supply Fan	N/A	50mm variable speed
Power cord length	6.0 ft. (1.83 m)	6.0 ft. (1.83 m)
Dimensions	65W: 90 x 51 x 28.5mm & 102 x 55 x 30mm 90W: 126 x 50 x 30mm 150W: 148 x 75.5 x 25.4mm	200mm x 85mm x 53mm

The harmonic input current requirements must be met under the following operating conditions:

Load Requirements: 50% and 100%

Input Voltage: 230Vac/50Hz.

For active power factor correction the power factor at 50% &100% loads shall be greater than 0.9 over the entire nominal input voltage range (100-127VAC and 200-240VAC).

Condition	Standard Efficiency	82/85/82%	85/88/85%	87/90/87%	90/92/89%	Input Voltage
10% of Rated Load	-	75%	81%	84%	86%	115Vac/60HZ
20% of Rated Load	-	82%	85%	87%	90%	115Vac/60HZ
500/ - f D-+- d I d	-	85%	88%	90%	92%	115Vac/60HZ
50% of Rated Load	PF>0.9	PF>0.9	PF>0.9	PF>0.9	PF>0.95	
100% of Rated Load	70%	82%	85%	87%	89%	115Vac/60HZ
100% of Rateu Load	PF>0.9	PF>0.9	PF>0.9	PF>0.9	PF>0.9	230Vac/50HZ



Technical Specifications – Weights and Dimensions

WEIGHTS & DIMENSIONS

	<u>DM</u>	<u>SFF</u>
Chassis (W x D x H) Not including bezel	6.97 x 6.89 x 1.35 in 177 x 175 x 34.2 mm	3.84 x 10.63 x 11.93 in 97.5 x 270 x 303 mm
System Volume	64 cu in 1.05 L	747cu in 7.8L
Max System Weight	1.45kg	4.89KG
Max Supported Weight (desktop orientation)	0	77 lb 35kg
Stand Dimensions	160x117x18.5mm	200 x 152 x 372 mm
Packaging (W x D x H)	19.57 x 5.04 x 8.78 in 497 x 128 x 223 mm	15.71 x 9.06 x 19.65 in 399 x 230 x 499 mm
Shipping Weight	2.95 kg 6.49 lb	16.12 lb. 7.32 kg
Shipping Weight (Molded Pulp)	3.05 kg 6.72 lb	16.62 lb 7.54kg
Multipack Packaging (10 units)	20.28x16.54x25 in 515x420x636 mm	
Palletization Profile	10-units per layer 11, 15, or 18 layers max depending on details of freight 110 units per air freight pallet 46.26 x 39.21 x 62.87 in 1175 x 996 x 1597 mm (include pallet), or 150 units per standard ground or sea freight pallet 46.26 x 39.21 x 83.86 in 1175 x 996 x 2130 mm (include pallet), or 180 units per ground freight or high-cube sea pallet 46.26 x 39.21 x 99.45 in 1175 x 996 x 2526 mm (include pallet)	6-units per layer 60 per pallet 47.24 x 39.37 x 94.49 in (including pallet) 10 layer max



Technical Specifications – Miscellaneous Features

MISCELLANEOUS FEATURES

Management Features

- Advanced Configuration and Power Management Interface (ACPI). Allows the system to wake from a low power mode.
 Controls system power consumption, making it possible to place individual cards and peripherals in a low-power or powered-off state without affecting other elements of the system.
- Dual State Power Button; acts as both an on/off button and a suspend-to-sleep button

Serviceability Features

- Dual colored power LED on front of computer to indicate either normal or fault condition
- System/Private ROM
- Flash ROM
- CMOS Battery Holder for easy replacement
- 1 Aux Power LED on System PCA
- Processor ZIF Socket for easy Upgrade
- Over-Temp Warning on Screen (Requires IM Agents)
- DIMM Connectors for easy Upgrade
- NIC LEDs (integrated) (Green & Amber)
- HD LED To Indicate Normal Operations
- Color coordinated cables and connectors
- Tool-less Hood Removal
- Front power switch
- System memory can be upgraded without removing the system board
- Tool-less Hard drive & DVD drive Removal
- Green Pull Tabs, and Quick Release Latches for easy Identification



Technical Specifications – Miscellaneous Features

Additional Features	Description
Tower Orientation	Product can be oriented as either a desktop (horizontal) or a tower (vertical) for MT, and DM only. DM requires optional stand.
Drive Lock	Implementation of the industry standard ATA Security feature set. When enabled, it prevents software access to user data on the drive until one or two user-defined passwords are provided.
Boot Sectors Protection	MBR and GPT sectors of the hard drive are critical to booting the operating system. By saving the MBR or GPT data (depending on the how the OS was installed), the BIOS will be able to monitor for changes and allow the user to override them with the backup copy at boot-up.
Drive Protection System	DPS Access through F10 Setup during Boot (for SATA hard drive only)
	A diagnostic hard drive self- test. It scans critical physical components and every sector of the hard drive for physical faults and then reports any faults to the user
	Running independently of the operating system, it can be accessed through a Windows-based diagnostics utility or through the computer's setup procedure. It produces an evaluation on whether the hard drive is the source of the problem and needs to be replaced
	The system expands on the Self-Monitoring, Analysis, and Reporting Technology (SMART), a continuously running systems diagnostic that alerts the user to certain types of failures
SMART Technology (Self-Monitoring, Analysis and Reporting Technology)	Allows hard drives to monitor their own health and to raise flags if imminent failures were predicted
SMART I - Drive Failure Prediction	Predicts failures before they occur. Tracks fault prediction and failure indication parameters such as re-allocated sector count, spin retry count, calibration retry count
SMART II - Off-Line Data Collection	By avoiding actual hard drive failures, SMART hard drives act as "insurance" against unplanned user downtime and potential data loss from hard drive failure
SMART III - Off-Line Read Scanning with Defect Reallocation	IOEDC: I/O Error Detection Circuitry
SMART IV - End-to-End CRC for hard drives	Detects errors in Read/Write buffers on HDD cache RAM

NOTE: Storage Drive lock does not work with Self Encrypting storage



After Market Options

AFTER MARKET OPTIONS

Graphics Solutions	<u>DM</u>	<u>SFF</u>	Part Number
AMD® Radeon™ R7 430 2GB 2 DisplayPort™ 64bit Card		X	5LH79AA
AMD® Radeon™ R7 430 2GB DisplayPort™ VGA 64bit Card¹		X	5JW81AA
AMD® Radeon™ RX550X 4GB DisplayPort™ Card		Х	5LH79AA
1 Not available in all regions			

Desktop Mini Accessories	<u>DM</u>	<u>SFF</u>	Part Number
HP Desktop Mini Port Cover v3	X (discrete GPU not supported)		13L69AA
HP Desktop Mini 2.5" SATA Drive Bay kit v2	X (discrete GPU not supported)		13L70AA
HP Desktop Mini 65W Power Supply Kit	Х		L2X04AA
HP Desktop Mini 90W Power Supply Kit	Х		L4R65AA
HP Desktop Mini LockBox V2 ¹	X (discrete GPU not supported)		ЗЕЈ57АА
HP Desktop Mini DVD-Writer ODD Expansion Module	Х		K9Q83AA
HP Desktop Mini I/O Expansion Module	Х		K9Q84AA
HP Desktop Mini Security/Dual VESA Sleeve v3 ¹	X (discrete GPU not supported)		13L67AA
HP Desktop Mini Security/Dual VESA Sleeve v3 with Power Supply Holder ¹	X (discrete GPU not supported)		13L68AA
HP B250 PC Mounting Bracket	Х		<u>8RA46AA</u>
HP B300 PC Mounting Bracket	Х		2DW53AA
HP B300 PC Mounting Bracket with Power Supply Holder	Х		7DB37AA
HP B500 PC Mounting Bracket	Х		2DW52AA
HP Desktop Mini Vertical Chassis Stand	Х		G1K23AA
HP DM VESA Power Supply Holder Kit v2	X (discrete GPU not supported)		7DB38AA
HP Quick Release Bracket 2	Х		6KD15AA

1.Not available in all regions

Data Storage Drives	<u>DM</u>	<u>SFF</u>	Part Number
HP PCIe NVME TLC 256GB SSD M.2 Drive	X	X	1CA51AA
HP PCIe NVME TLC 512GB SSD M.2 Drive	X	X	X8U75AA
HP 500GB 7200PRM SATA 6.0Gb/s 3.5" Hard Drive		X	QK554AA
HP 1TB 7200rpm SATA 6Gb/s 3.5" Hard Drive		X	QK555AA
HP 9.5mm DVD Writer		X	1CA53AA



After Market Options

Input Devices	<u>DM</u>	<u>SFF</u>	<u>Part Number</u>
HP Desktop Wired 320K Keyboard	Х	X	9SR37AA
HP Desktop Wired 320MK Mouse and Keyboard	Х	X	9SR36AA
HP Wireless Business Slim Keyboard and Mouse	Х	X	N3R88AA
HP USB Buisness Slim CCID SmartCard Keyboard	Х	Х	Z9H48AA
HP USB Keyboard	Х	Х	QY776AA
HP USB Keyboard and Mouse Healthcare Edition	Х	Х	1VD81AA
HP USB Premium Keyboard	Х	X	Z9N40AA
HP USB PS/2 Washable Keyboard & Mouse	Х	Х	BU207AA
HP Wireless Premium Keyboard	Х	X	Z9N41AA
HP PS/2 Business Slim Keyboard		X	N3R86AA
HP Desktop Wired 320M Mouse	Х	Х	9VA80AA
HP USB Fingerprint Mouse	Х	X	4TS44AA
HP USB Premium Mouse	Х	Х	1JR32AA
HP PS/2 Mouse		X	QY775AA
HP Wireless Premium Mouse	Х	Х	1JR31AA
HP USB 1000dpi Laser Mouse	Х	Х	QY778AA
HP USB Optical Mouse	Х	Х	QY777AA

System Memory	<u>DM</u>	<u>SFF</u>	Part Number
HP 4GB DDR4-3200 DIMM		Х	13L78AA
HP 8GB DDR4-3200 DIMM		Х	13L76AA
HP 16GB DDR4-3200 DIMM		X	13L74AA
HP 32GB DDR4-3200 DIMM		X	13L72AA
HP 4GB DDR4-3200 SODIMM	X		13L79AA
HP 8GB DDR4-3200 SODIMM	X		13L77AA
HP 16GB DDR4-3200 SODIMM	Х		13L75AA
HP 32GB DDR4-3200 SODIMM	Х		13L73AA

Multimedia Devices	<u>DM</u>	<u>SFF</u>	Part Number
HP Business Headset v2	Х	Х	T4E61AA
HP S101 Speaker Bar	Х	Х	5UU40AA
HP UC Speaker Phone v2	Х		4VW02AA



After Market Options

Security Devices	<u>DM</u>	<u>SFF</u>	Part Number
HP Business PC Security Lock v3 Kit		X	3XJ17AA
HP Dual Head Keyed Cable Lock		X	T1A64AA
HP Keyed Cable Lock 10mm	Х	X	T1A62AA
HP Master Keyed Cable Lock 10mm	Х	X	T1A63AA
HP Sure Key Cable lock	Х		6UW42AA

I/O Devices	<u>DM</u>	<u>SFF</u>	<u>Part Number</u>
HP DisplayPort Port Flex IO v2	X (discrete GPU not supported)	X	13L54AA
HP HDMI Port Flex IO v2	X (discrete GPU not supported)	х	13L55AA
HP Type-C USB 3.1 Gen2 Port Flex IO v2	X	X	<u>13L59AA</u>
HP Type-C USB 3.1 Gen2 Port with PD Flex IO v2	X (discrete GPU not supported)		<u>13L60AA</u>
HP VGA Port Flex IO v2	X (discrete GPU not supported)	Х	<u>13L53AA</u>
HP USB 3.1 Gen1 x2 Module Flex IO v2	X (discrete GPU not supported)		13L58AA
HP Serial Port Flex IO v2	X (discrete GPU not supported)	Х	3TK76AA
HP Serial Port Flex IO 2 v2	X (discrete GPU not supported)		<u>13L57AA</u>
HP USB to Serial Port Adapter		X	J7B60AA
HP USB-C to Display Port Adapter		X	N9K78AA
HP DisplayPort To HDMI True 4k Adapter	X	X	2JA63AA
HP DVI Cable Kit		X	DC198A
HP HDMI Standard Cable Kit	X	X	T6F94AA
HP DisplayPort Cable Kit	X	X	VN567AA
HP DisplayPort To DVI-D Adapter	X	X	FH973AA
HP DisplayPort To VGA Adapter	Х	X	AS615AA

NOTE: For more detail on HP I/O Devices please refer to the HP FLEX IO Option Cards QuickSpecs. URL is: http://h20195.www2.hp.com/v2/GetDocument.aspx?docname=c06042607



Change Log

© Copyright 2021 HP Development Company, L.P. All rights reserved.

The information contained herein is subject to change without notice. The only warranties for HP products are set forth in the express limited warranty statements accompanying such products. Nothing herein should be construed as constituting an additional warranty. HP shall not be liable for technical or editorial errors or omissions contained herein. Microsoft and Windows are registered trademarks or trademarks of Microsoft Corporation in the U.S. and/or other countries. Intel, Celeron, Core, Pentium are registered trademarks or trademarks of Intel Corporation in the U.S. and/or other countries. Bluetooth® is a trademark of its proprietor, used by HP, Inc. under license. USB Type-C™ and USB-C™ are trademarks of USB Implementers Forum. NVIDIA, GeForce and NVS are trademarks and/or registered trademarks of NVIDIA Corporation in the U.S. and other countries. AMD and Radeon are trademarks of Advanced Micro Devices, Inc. ENERGY STAR is a registered trademark owned by the U.S. Environmental Protection Agency. DisplayPort™ and the DisplayPort™ logo are trademarks owned by the Video Electronics Standards Association (VESA®) in the United States and other countries.

Date	Version History	Action	Description of Change
October 15, 2020	From v1 to v2	Update	Environmental specs for SFF
November 4, 2020	From v2 to v3	Update	NVIDIA statements and it's footnote At a glance section
November 17, 2020	From v3 to v4	Correction	System Integrated Graphics name corrected
November 18, 2020	From v4 to v5	Addition	Environmental data for DM
November 26, 2020	From v5 to v6	Correction	HDMI port version in both rear call outs sections
December 22, 2020	From v6 to v7	Addition	Security section
January 29, 2021	From v7 to v8	Correction	Audio jacks in Ports section
February 9, 2021	From v8 to v9	Addition	Sustainable Impact Specifications to Environmental & Industry section on both platforms
February 24, 2021	From v9 to v10	Update	Raid sentence updated and Fiber NiC sentence added in At a glance section
April 16, 2021	From v10 to v11	Correction	Typo in Power Supply section
May 4, 2021	From v11 to v12	Addition	HP Smart Support and footnote added to software section
June 9,2021	From v12 to v13	Update	Audio/multimedia settings updated
June 30, 2021	From v13 to v14	Update	Supporting wake from S5 removed from DM rear call outs
July 6, 2021	From v14 to v15	Removal	Intel® Wi-Fi 6 AX200 802.11ax 2x2 with Bluetooth® M.2 Combo Card
August 19, 2021	From v15 to v16	Update	Weights and dimensions, Power and Storage updated / 1TB 5400RPM 2.5in SATA HDD and Intel® I210-T1 PCIe x1 Gigabit Network Interface Card (optional) added
August 26, 2021	From v16 to v17	Addition	Realtek 8852AE to Network section
	1	1	

