QuickSpecs

Overview

HP ProDesk 600 G5 Desktop Mini Business PC

111							1115
	PRODESK	~ () 55%-	55-5- f	A 🔴 A		U
) (2)	(3)	(4) (5	6 (7	7)

- 1. USB 3.1 Gen 2 Type-C[™] port (charge support up to 5V/3A)
- 2. USB 3.1 Gen 2 port
- 3. USB 3.1 Gen 1 (charge support up to 5V/1.5A)
- 4. Headphone Jack

<u>Not Shown</u>

(3) M.2 (1 as M.2 2230 socket for WLAN/BT and 2 as M.2 2280/2230 socket for storage)

(1) 2.5" internal storage drive bay¹

1. 2.5" SATA storage drive cannot be installed if 2nd M.2 is configured

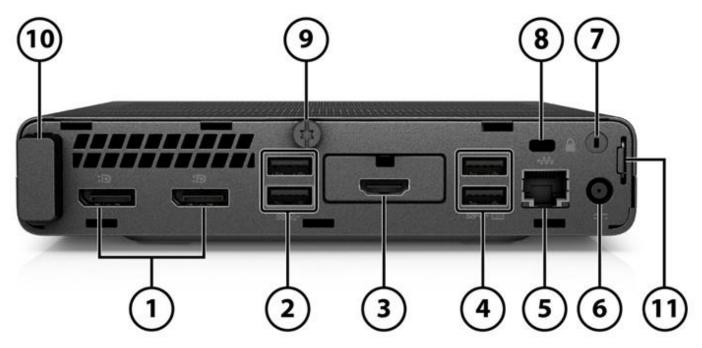
- 5. Universal Audio Jack with CTIA headset support
- 6. Hard drive activity light
- 7. Dual-state power button



QuickSpecs

Overview

HP ProDesk 600 G5 Desktop Mini Business PC




- 1. (2) Dual-Mode DisplayPort[™] 1.2 (DP++)
- 2. (2) USB 3.1 Gen 2 port
- Configurable I/O Port (Choice of Serial, DisplayPort[™] 1.2, HDMI[™] 2.0, VGA, USB Type-C[™] with DisplayPort[™] Output, USB Type-C[™] with DisplayPort[™] Output and powered up to 100W via USB Type-C[™] Power Delivery)
- 4. (2) USB 3.1 Gen 1 port (Supporting wake from S4/S5 with keyboard/mouse connected and enabled in BIOS)
- 5. RJ45 network connector
- 1. Must be configured at time of purchase

- 6. Power connector
- 7. External WLAN antenna opening¹
- 8. Standard cable lock slot (10 mm)
- 9. Cover release thumbscrew
- 10. Internal WLAN antenna cover
- 11. Padlock loop



QuickSpecs



Not Shown

(1) PCI Express x16

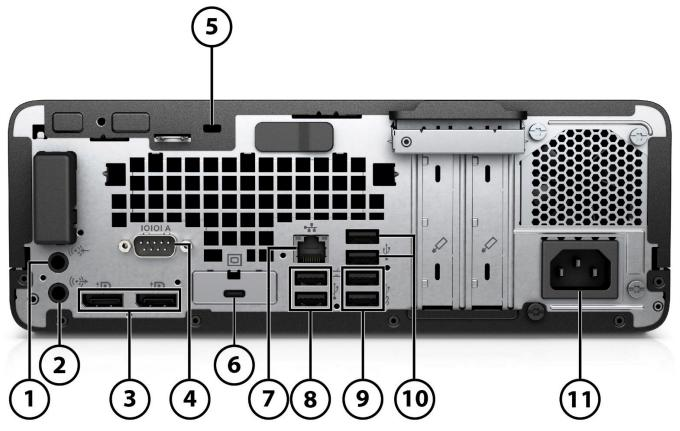
(1) PCI Express x4

(2) M.2 (1 as M.2 2230 socket for WLAN/BT and 1 as M.2 2280/2230 socket for storage)

QuickSpecs

Overview

HP ProDesk 600 G5 Small Form Factor Business PC



- 1. Audio-in connector
- 2. Audio-out connector
- 3. (2) Dual-Mode DisplayPort[™] 1.2 (DP++)
- 4. (1) Serial port (optional)
- 5. Standard cable lock slot

<u>Not Shown</u>

Port

Optional PS/2 & serial port card (connected with PCA via flyer cable)

Optional parallel port*

Optional 4 serial port PCIe card*

- 6. (1) Configurable I/O Port (Choice of DisplayPort[™] 1.2, HDMI[™] 2.0, VGA, USB Type-C[™] with DisplayPort[™] Output)
- 7. RJ-45 (network) jack
- 8. (2) USB2.0 ports supporting wakening from S4/S5 with keyboard/mouse connected)
- 9. (2) USB 3.1 Gen 2 port
- 10. (2) USB 3.1 Gen 1 port
- 11. Power cord connector

Bay

(1) 9.5mm internal optical drive bay

(1) 3.5" internal storage drive bay or (2) 2.5"** internal storage drive bays

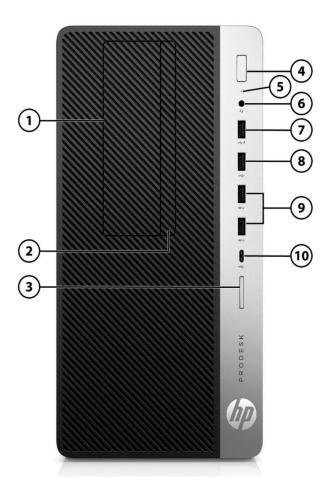
*Each of the legacy port options would occupy one rear slot

**SFF can be configured with either (1) 3.5" or (2) 2.5" internal storage drive (2.5-inch drive needs adapter that can only be purchased when configuring the PC from factory with a 2.5" drive)



QuickSpecs





- 1. 5.25-inch drive bay (behind bezel)
- 2. Slim optical drive (optional)
- 3. SD card 4.0 reader (optional)
- 4. Dual-state power button
- 5. Hard drive activity light
- 6. Universal Audio Jack with CTIA headset support

Not Shown

(2) PCI Express x16 (one wired as an x4)
(2) PCI Express x1¹
(2) M.2 (1 as M.2 2230 socket for WLAN/BT and 1 as M.2 2280/2230 socket for storage)


1. On certain models, it would be (1) PCI Express x1 and (1) PCI x1

- 7. (1) USB 2.0 port (charge support up to 5V/1.5A)
- 8. (1) USB 2.0 port
- 9. (2) USB 3.1 Gen 2 port
- 10. (1) USB 3.1 Gen 2 Type-C[™] port (charge support up to 5V/3A)



QuickSpecs





1. Audio-out connector

- 2. (2) Dual-Mode DisplayPort[™] 1.2 (DP++)
- (1) Configurable I/O Port (Choice of DisplayPort[™] 1.2, HDMI[™] 2.0, VGA, USB Type-C[™] with DisplayPort[™] Output)
- 4. (2) USB2.0 ports
- 5. (2) USB 3.1 Gen 2 port

<u>Not Shown</u>

Port

Optional PS/2 & serial port card* (connected with PCA via flyer cable) Optional parallel port*

Optional 4 serial port PCIe card*

*Each of the legacy port options would occupy one rear slot

- 6. (2) USB 3.1 Gen 1 port, and supporting wakening from S4/S5 with keyboard/mouse connected)
- 7. Standard cable lock slot
- 8. RJ-45 (network) jack
- 9. (1) Serial port (optional)
- 10. Power cord connector
- 11. Audio-in connector


Bay

(1) 5.25" internal half-height drive bay or (2) 2.5" internal storage drive bays
(1) 3.5" internal storage drive bay

(1) 9.5mm internal optical drive bay



QuickSpecs



HP ProOne 600 G5 21.5" All-in-One Business PC (Touch & Non-Touch)

QuickSpecs

Overview





- 1. Optical disc drive (optional)
- 2. SD media card reader
- USB 2.0 or 3.1 Gen 2 Type-C[™] port¹ (charge support up to 5V/3A)
- 4. USB 3.1 Gen 1 or Gen 2 charging port¹ (charge support up to 5V/1.5A)
- 5. USB 3.1 Gen 1 or Gen 2 port¹

- 6. Universal Audio Jack with CTIA headset support
- 7. (2) USB 3.1 Gen 1 port (Supporting wake from S4/S5 with keyboard/mouse connected and enabled in BIOS)
- 8. Dual-Mode DisplayPort[™] 1.2 (DP++)
- 9. RJ45 network connector
- 10. Power connector
- Configurable I/O Port (Choice of DisplayPort[™] 1.2, HDMI[™] 2.0 or Serial)

1. Upgradeable to USB 3.1 Gen 2 port if configured with additional video port and/or Intel® vPro™



AT A GLANCE

- Choice of four form factors: Microtower, Small Form Factor, Desktop Mini, and All-in-One
- HP developed and engineered UEFI V2.6 BIOS supporting security, manageability and software image stability
- Latest Intel[®] 300 Series chipsets supporting latest Intel[®] 9th Generation Core[™] processors¹, featuring integrated Intel[®] UHD Graphics and optional Intel[®] vPro[™] Technology (vPro[™] is optional and requires factory configuration, available with Core i5, Core i7 and Core i9 processors only)⁴
- Processor support up to 65W for MT/SFF/AiO and up to 35W for Desktop Mini
- Intel[®] Optane memory available as optional feature
- Choice of Windows 10 Professional, Windows 10 Home, and FreeDOS
- Integrated 10/100/1000 Ethernet Controller, with optional 802.11ac Wi-Fi and/or Bluetooth[®] 5.0
- Up to 128 GB of DDR4 Synchronous Dynamic Random Access Memory (SDRAM) on MT and SFF, and up to 64 GB on DM and AiO
- Support for up to three video outputs via two standard video connectors and an optional third video port connector which provides the following choices: DisplayPort[™] 1.2, HDMI[™] 2.0, VGA, or USB Type-C[™] with DisplayPort[™] Output on MT/SFF/DM
- Reduce clutter on DM with single cable connection for power and video through USB-C[™] enabled displays with the optional USB-C[™] with Power Delivery support configurable I/O card; reduce desktop footprint with the DM mounted behind a USB-C[™] enabled display or enable a "All-in-One" experience by docking into HP Mini-in-One 24 Display
- Multiple data drives setup in a RAID array
- Optional Serial port available on all form factors
- Optimized chassis design for SFF enabling dual 2.5" internal storage drives
- Configurable 400W PSU with VR ready² discrete graphics on MT
- Stylish micro-edge display bezel on All-in-One
- Trusted Platform Module (TPM) 2.0³
- HP SureStart Gen5
- HP BIOSphere Gen5
- HP Client Security Manager Gen5
- HP Sure Click
- HP Manageability Integration Kit Gen3
- HP Image Assistant Gen4
- HP Support Assistant
- High efficiency energy saving power supply
- ENERGY STAR[®] certified. EPEAT[®]2019 registered where applicable. Registration may vary by country. See http://www.epeat.net for registration status by country. Search keyword generator on HP's 3rd party option store for solar generator accessories at http://www.hp.com/go/options
- Optimized for Skype[®] for Business for All-in-One
- Low halogen⁴
- Dust filter available for MT/SFF/DM
- Protected by HP Services, including limited warranties up to 3-3-3 (terms and conditions vary by country; certain restrictions and exclusions apply); Care Packs available with up to 5 years Next Business Day Onsite Hardware Support
- Compliance with CE (Class B) / FCC (Class B) / UL (UL609501) / CSA (CSA C22.2 No.60950-1-07) / ICES-003 / CCC / VCCI (Class B) / KCC (Class B)

1. Multi core is designed to improve performance of certain software products. Not all customers or software applications will necessarily benefit from use of this technology. Performance and clock frequency will vary depending on application workload and your hardware and software configurations. Intel's numbering, branding and/or naming is not a measurement of higher performance

2. VR-ready as optional feature, requires specific configuration for support

3. In some scenarios, machines pre-configured with Windows OS might ship with TPM turned off

4 External power supplies, power cords, cables and peripherals are not low halogen. Service parts obtained after purchase may not be low halogen.

5. Some functionality of vPro technology, such as Intel Active management technology and Intel Virtualization technology, requires additional 3rd party software in order to run. Availability of future "virtual appliances" applications for Intel vPro technology is dependent on 3rd party software providers. Compatibility of this generation of Intel vPro technology-based hardware with with future "virtual appliances" is yet to be determined.

NOTE: See important legal disclosures for all listed specs in their respective features sections.



PRODUCT NAME

HP ProDesk 600 G5 Desktop Mini Business PC HP ProDesk 600 G5 Small Form Factor Business PC HP ProDesk 600 G5 Microtower Business PC HP ProOne 600 G5 21.5-inch All-in-One Business PC

OPERATING SYSTEM

Preinstalled	Windows [®] 10 Pro 64 ⁻ HP recommends Windows 10 Pro ¹ Windows [®] 10 Pro 64 (National Academic License) ^{1,2} Windows [®] 10 Home 64 ¹ Windows [®] 10 Home Single Language 64 ¹ ErocoDOS
Web Support	FreeDOS Windows® 10 Enterprise 64 (Web Support) ¹

1. Not all features are available in all editions or versions of Windows. Systems may require upgraded and/or separately purchased hardware, drivers, software or BIOS update to take full advantage of Windows functionality. Windows 10 is automatically updated, which is always enabled. ISP fees may apply and additional requirements may apply over time for updates. See http://www.windows.com/.

2. Some devices for academic use will automatically be updated to Windows 10 Pro Education with the Windows 10 Anniversary Update. Features vary; see https://aka.ms/ProEducation for Windows 10 Pro Education feature information.

NOTE: Your product does not support Windows 8 or Windows 7. In accordance with Microsoft's support policy, HP does not support the Windows[®] 8 or Windows 7 operating system on products configured with Intel and AMD 7th generation and forward processors or provide any Windows[®] 8 or Windows 7 drivers on http://www.support.hp.com

CHIPSET

	<u>DM</u>	<u>SFF</u>	<u>MT</u>	<u>Ai0</u>
Intel [®] Q370	X	X	X	X

hD

PROCESSORS

Intel® 9 th Generation Core™ Processors	DM	<u>SFF</u>	<u>MT</u>	<u>Ai0</u>
Intel [®] Core [™] i9-9900 Processor ¹ 65W 3.1 GHz base frequency Up to 5.0 GHz max. turbo frequency with Intel [®] Turbo Boost Technology ³ 16 MB cache, 8 cores, 16 threads Intel [®] UHD Graphics 630 Supports DDR4 memory up to 2666 MT/s data rate Supports Intel [®] vPro [™] Technology and Intel [®] Stable Image Platform Program (SIPP) ⁴		X	x	X
Intel® Core™ i9-9900T Processor ¹ 35W 2.1 GHz base frequency Up to 4.4 GHz max. turbo frequency with Intel® Turbo Boost Technology ³ 16 MB cache, 8 cores, 16 threads Intel® UHD Graphics 630 Supports DDR4 memory up to 2666 MT/s data rate Supports Intel® vPro™ Technology and Intel® Stable Image Platform Program (SIPP) ⁴	x			x
Intel® Core™ i7-9700 Processor ¹ 65W 3.0 GHz base frequency Up to 4.7 GHz max. turbo frequency with Intel® Turbo Boost Technology ³ 12 MB cache, 8 cores, 8 threads Intel® UHD Graphics 630 Supports DDR4 memory up to 2666 MT/s data rate Supports Intel® vPro™ Technology and Intel® Stable Image Platform Program (SIPP) ⁴		x	x	x
Intel® Core™ i7-9700T Processor ¹ 35W 2.0 GHz base frequency Up to 4.3 GHz max. turbo frequency with Intel® Turbo Boost Technology ³ 12 MB cache, 8 cores, 8 threads Intel® UHD Graphics 630 Supports DDR4 memory up to 2666 MT/s data rate Supports Intel® vPro™ Technology and Intel® Stable Image Platform Program (SIPP) ⁴	X			x

	DM	<u>SFF</u>	<u>MT</u>	<u>Ai0</u>
Intel® Core™ i5-9600 Processor ¹ 65W 3.1 GHz base frequency Up to 4.6 GHz max. turbo frequency with Intel® Turbo Boost Technology ³ 9 MB cache, 6 cores, 6 threads Intel® UHD Graphics 630 Supports DDR4 memory up to 2666 MT/s data rate Supports Intel® vPro™ Technology and Intel® Stable Image Platform Program (SIPP) ⁴		x	x	x
Intel [®] Core [™] i5-9600T Processor ¹ 35W 2.3 GHz base frequency Up to 3.9 GHz max. turbo frequency with Intel [®] Turbo Boost Technology ³ 9 MB cache, 6 cores, 6 threads Intel [®] UHD Graphics 630 Supports DDR4 memory up to 2666 MT/s data rate Supports Intel [®] vPro [™] Technology and Intel [®] Stable Image Platform Program (SIPP) ⁴	x			x
Intel [®] Core [™] i5-9500 Processor ¹ 65W 3.0 GHz base frequency Up to 4.4 GHz max. turbo frequency with Intel [®] Turbo Boost Technology ³ 9 MB cache, 6 cores, 6 threads Intel [®] UHD Graphics 630 Supports DDR4 memory up to 2666 MT/s data rate Supports Intel [®] vPro [™] Technology and Intel [®] Stable Image Platform Program (SIPP) ⁴		X	X	x
Intel [®] Core [™] i5-9500T Processor ¹ 35W 2.2 GHz base frequency Up to 3.7 GHz max. turbo frequency with Intel [®] Turbo Boost Technology ³ 9 MB cache, 6 cores, 6 threads Intel [®] UHD Graphics 630 Supports DDR4 memory up to 2666 MT/s data rate Supports Intel [®] vPro [™] Technology and Intel [®] Stable Image Platform Program (SIPP) ⁴	X			x

	DM	<u>SFF</u>	<u>MT</u>	<u>Ai0</u>
Intel [®] Core [™] i3-9300 Processor ¹ 62W 3.7 GHz base frequency Up to 4.3 GHz max. turbo frequency with Intel [®] Turbo Boost Technology ³ 8 MB cache, 4 cores, 4 threads Intel [®] UHD Graphics 630 Supports DDR4 memory up to 2400 MT/s data rate		x	x	x
Intel [®] Core [™] i3-9300T Processor ¹ 35W 3.2 GHz base frequency Up to 3.8 GHz max. turbo frequency with Intel [®] Turbo Boost Technology ³ 8 MB cache, 4 cores, 4 threads Intel [®] UHD Graphics 630 Supports DDR4 memory up to 2400 MT/s data rate	x			X
Intel® Core™ i3-9100 Processor ¹ 65W 3.6 GHz base frequency Up to 4.2 GHz max. turbo frequency with Intel® Turbo Boost Technology ³ 6 MB cache, 4 cores, 4 threads Intel® UHD Graphics 630 Supports DDR4 memory up to 2400 MT/s data rate		x	x	X
Intel [®] Core [™] i3-9100T Processor ¹ 35W 3.1 GHz base frequency Up to 3.7 GHz max. turbo frequency with Intel [®] Turbo Boost Technology ³ 6 MB cache, 4 cores, 4 threads Intel [®] UHD Graphics 630 Supports DDR4 memory up to 2400 MT/s data rate	X			X

Intel® 8 th Generation Core™ Processors	<u>DM</u>	<u>SFF</u>	<u>MT</u>	<u>Ai0</u>
Intel [®] Core [™] i7-8700 Processor ¹ 65W 3.2 GHz base frequency Up to 4.6 GHz max. turbo frequency with Intel [®] Turbo Boost Technology ³ 12 MB cache, 6 cores, 12 threads Intel [®] UHD Graphics 630 Supports DDR4 memory up to 2666 MT/s data rate Supports Intel [®] vPro [™] Technology and Intel [®] Stable Image Platform Program (SIPP) ⁴		x	X	x
Intel [®] Core [™] i7-8700T Processor ¹ 35W 2.4 GHz base frequency Up to 4.0 GHz max. turbo frequency with Intel [®] Turbo Boost Technology ³ 12 MB cache, 6 cores, 12 threads Intel [®] UHD Graphics 630 Supports DDR4 memory up to 2666 MT/s data rate Supports Intel [®] vPro [™] Technology and Intel [®] Stable Image Platform Program (SIPP) ⁴	x			x
Intel [®] Core [™] i5-8500 Processor ¹ 65W 3.0 GHz base frequency Up to 4.1 GHz max. turbo frequency with Intel [®] Turbo Boost Technology ³ 9 MB cache, 6 cores, 6 threads Intel [®] UHD Graphics 630 Supports DDR4 memory up to 2666 MT/s data rate Supports Intel [®] vPro [™] Technology and Intel [®] Stable Image Platform Program (SIPP) ⁴		x	X	x
Intel [®] Core [™] i5-8500T Processor ¹ 35W 2.1 GHz base frequency Up to 3.5 GHz max. turbo frequency with Intel [®] Turbo Boost Technology ³ 9 MB cache, 6 cores, 6 threads Intel [®] UHD Graphics 630 Supports DDR4 memory up to 2666 MT/s data rate Supports Intel [®] vPro [™] Technology and Intel [®] Stable Image Platform Program (SIPP) ⁴				x
Intel® Core™ i3-8100 Processor ¹ 65W 3.6 GHz base frequency 6 MB cache, 4 cores, 4 threads Intel® UHD Graphics 630 Supports DDR4 memory up to 2400 MT/s data rate		x	x	x



Intel® Core™ i3-8100T Processor ¹ 35W 3.1 GHz base frequency 6 MB cache, 4 cores, 4 threads Intel® UHD Graphics 630 Supports DDR4 memory up to 2400 MT/s data rate	x		x
--	---	--	---

Intel [®] Pentium [®] Processors	<u>DM</u>	<u>SFF</u>	<u>MT</u>	<u>Ai0</u>
Intel® Pentium® Gold G5620 Processor ¹ 54W 4.0 GHz base frequency 4 MB cache, 2 cores, 4 threads Intel® UHD Graphics 630 Supports DDR4 memory up to 2400 MT/s data rate		x	x	x
Intel® Pentium® Gold G5600 Processor ¹ 54W 3.9 GHz base frequency 4 MB cache, 2 cores, 4 threads Intel® UHD Graphics 630 Supports DDR4 memory up to 2400 MT/s data rate		x	x	x
Intel® Pentium® Gold G5600T Processor ¹ 35W 3.3 GHz base frequency 4 MB cache, 2 cores, 4 threads Intel® UHD Graphics 630 Supports DDR4 memory up to 2400 MT/s data rate	x			x
Intel® Pentium® Gold G5420 Processor ¹ 54W 3.8 GHz base frequency 4 MB cache, 2 cores, 4 threads Intel® UHD Graphics 610 Supports DDR4 memory up to 2400 MT/s data rate		x	x	x
Intel® Pentium® Gold G5420T Processor ¹ 35W 3.2 GHz base frequency 4 MB cache, 2 cores, 4 threads Intel® UHD Graphics 610 Supports DDR4 memory up to 2400 MT/s data rate	x			x

Intel® Celeron™ Processors	DM	<u>SFF</u>	<u>MT</u>	<u>Ai0</u>
Intel® Celeron® G4930 Processor ¹ 54W 3.2 GHz base frequency 2 MB cache, 2 cores, 2 threads Intel® UHD Graphics 610 Supports DDR4 memory up to 2400 MT/s data rate		x	x	x
Intel® Celeron® G4930T Processor ¹ 35W 3.0 GHz base frequency 2 MB cache, 2 cores, 2 threads Intel® UHD Graphics 610 Supports DDR4 memory up to 2400 MT/s data rate	x			x

1: Multi-core is designed to improve performance of certain software products. Not all customers or software applications will necessarily benefit from use of this technology. Performance and clock frequency will vary depending on application workload and your hardware and software configurations. Intel's numbering, branding and/or naming is not a measurement of higher performance.

2. Intel[®] Optane[™] memory system acceleration does not replace or increase the DRAM in your system.

3. Intel® Turbo Boost technology requires a PC with a processor with Intel Turbo Boost capability. Intel Turbo Boost performance varies depending on hardware, software and overall system configuration. See www.intel.com/technology/turboboost for more information.

4. Some functionality of vPro technology, such as Intel Active management technology and Intel Virtualization technology, requires additional 3rd party software in order to run. Availability of future "virtual appliances" applications for Intel vPro technology is dependent on 3rd party software providers. Compatibility with future "virtual appliances" is yet to be determined.

NOTE: UDIMM 2666 1DPC & 2DPC, capable when same UDIMM part number is populated within each channel.



GRAPHICS

Integrated Graphics	DM	<u>SFF</u>	<u>MT</u>	<u>Ai0</u>
Intel® UHD Graphics 630 (integrated on 9 th gen Core i9/i7/i5/i3 processors and Pentium® Gold G5620, G5600, G5600T and 8 th gen Core i7/i3)	х	x	X	х
Intel® UHD Graphics 610 (integrated on Pentium® Gold G5420, G5420T, Celeron® G4930, G4930T)	X	x	x	X
Optional Discrete Graphics Solutions	DM	<u>SFF</u>	<u>MT</u>	<u>Ai0</u>
AMD [®] Radeon™ RX550X 4GB FH DP+HDMI		Х		
AMD® Radeon™ RX580 8GB FH 3DP+HDMI			X ¹	
AMD [®] Radeon™ R7 430 2GB DP+VGA		X	X ¹	
AMD [®] Radeon™ R7 430 2GB 2DP		X	X ¹	
AMD® Radeon™ 530 with 2GB GDDR5				Х
NVIDIA [®] GeForce [®] GT730 2GB DP+DVI		Х	X ¹	
NVIDIA [®] GeForce [®] RTX2060 6GB DP+HDMI+DVI-D			X	
AMD [®] Radeon™ 530 with 2GB GDDR5 must be configured at purchase				
Adapters and Cables	DM	<u>SFF</u>	<u>MT</u>	<u>Ai0</u>
HP DisplayPort™ Cable	X	Х	X	Х
HP DisplayPort™ to DVI-D Adapter	X	X	X	Х
HP DisplayPort™ to HDMI True 4K Adapter	X	Х	X	Х
HP DisplayPort™ to VGA Adapter	X	Х	X	Х
HP USB to Serial Port Adapter	X	Х	X	Х
HP Type-C to DisplayPort Adapter	Х	Х	Х	

1. The MT can support a single graphics card up to 75W. When configured with dual graphics cards support is limited to 35W for each.

STORAGE

3.5 inch SATA Hard Disk Drives (HDD) 500 GB 7200RPM 3.5in SATA HDD 1 TB 7200RPM 3.5in SATA HDD 2 TB 7200RPM 3.5in SATA HDD	<u>DM</u>	<u>SFF</u> X X X	MT X X X	<u>Ai0</u>
2.5 inch SATA Hard Disk Drives (HDD)	<u>DM</u>	<u>SFF</u>	<u>MT</u>	<u>Ai0</u>
500 GB 7200RPM 2.5in SATA HDD	Х	X	Х	Х
1 TB 7200RPM 2.5in SATA HDD	Х	X	Х	Х
2 TB 5400RPM 2.5in SATA HDD	Х	X	Х	Х
500 GB 7200RPM 2.5in Self Encrypted OPAL2 SATA HDD	Х	X	Х	Х
500 GB 7200RPM 2.5in Self Encrypted Federal Information Processing Standard SATA HDD	х	X	X	X

2.5 inch Solid State Drives (SSD)	<u>DM</u>	<u>SFF</u>	<u>MT</u>	<u>Ai0</u>
256 GB 2.5in SATA Three Layer Cell SSD	X	X	Х	Х
512 GB 2.5in SATA Three Layer Cell SSD	X	X	Х	Х
256 GB 2.5in SATA Self Encrypted OPAL2 Three Layer Cell SSD	X	X	Х	Х
512 GB 2.5in SATA Self Encrypted OPAL2 Three Layer Cell SSD	X	X	Х	Х
256 GB 2.5in SATA Self Encrypted Federal Information Processing Standard SSD	X	X	X	X
512 GB 2.5in SATA Self Encrypted Federal Information Processing Standard SSD	х	X	х	x
M.2 PCIe NMVe Solid State Drives (SSD)	<u>DM</u>	<u>SFF</u>	<u>MT</u>	<u>Ai0</u>
256GB M.2 2280 PCIe NVMe SSD	Х	X	Х	Х
512GB M.2 2280 PCIe NVMe SSD	Х	X	Х	Х
128GB M.2 2280 PCIe NVMe Three Layer Cell SSD	X	X	Х	Х
256GB M.2 2280 PCIe NVMe Three Layer Cell SSD	X	X	Х	Х
512GB M.2 2280 PCIe NVMe Three Layer Cell SSD	X	Х	Х	Х
1TB M.2 2280 PCIe NVMe Three Layer Cell SSD	X	X	Х	Х
256GB M.2 2280 PCIe NVMe Self Encrypted OPAL2 Three Layer Cell SSD	X	X	Х	Х
512GB M.2 2280 PCIe NVMe Self Encrypted OPAL2 Three Layer Cell SSD	X	X	x	X
Optical Disc Drives	<u>DM</u>	<u>SFF</u>	<u>MT</u>	<u>Ai0</u>
HP 9.5mm Slim DVD-ROM Drive ¹		Х	Х	Х
HP 9.5mm Slim DVD Writer Drive ²		Х	X	Х
HP 9.5mm Slim Blu-Ray Writer Drive ³		X	Х	х

1. HD-DVD disks cannot be played on this drive. No support for DVD-RAM. Actual speeds may vary. Don't copy copyright-protected materials. Double Layer discs can store more data than single layer discs. Discs burned with this drive may not be compatible with many existing single-layer DVD drives and players.

2. Don't copy copyright-protected materials.

3. With Blu-Ray, certain disc, digital connection, compatibility and/or performance issues may arise, and do not constitute defects in the product. Flawless playback on all systems is not guaranteed. In order for some Blu-ray titles to play, they may require a DVI or HDMI digital connection and your display may require HDCP support. HD-DVD movies cannot be played on this Desktop PC.

Media Card Reader	DM	<u>SFF</u>	<u>MT</u>	<u>Ai0</u>
SD 4.0 with 5-in-1 Interface (Supports SD, SDXC, SDHC, UHS-I, UHS-II)		X	Х	
SD 3.0 with 4-in-1 Interface (Supports SD, SDXC, SDHC, UHS-I)				Х

NOTE: For hard drives and solid state drives, GB = 1 billion bytes. TB = 1 trillion bytes. Actual formatted capacity is less. Up to 36 GB (for Windows 10) of system disk is reserved for the system recovery software.



MEMORY

	DM	<u>SFF</u>	<u>MT</u>	<u>Ai0</u>
DDR4-2666 (Transfer rates up to 2666 MT/s), 64 GB, 2 SODIMM	Х			Х
DDR4-2666 (Transfer rates up to 2666 MT/s), 128 GB, 4 DIMM		x	X	
Memory Configuration				
4 GB (4 GB x 1)	Х	X	Х	Х
8 GB (4 GB x 2)	Х	X	Х	Х
8 GB (8 GB x 1)	X	X	Х	Х
16 GB (8 GB x 2)	X	X	Х	Х
16 GB (16 GB x 1)	X	X	Х	Х
32 GB (32 GB x 1)	X	X	Х	Х
32 GB (16 GB x 2)	х	Х	X	Х
32 GB (8 GB x 4)		X	Х	
64 GB (32 GB x 2)	Х	Х	Х	Х
64 GB (16 GB x 4)		Х	Х	
128 GB (32 GB x 4)		Х	Х	

NOTE: For systems configured with more than 3 GB of memory and a 32-bit operating system, all memory may not be available due to system resource requirements. Addressing memory above 4 GB requires a 64-bit operating system.

Memory modules support data transfer rates up to 2666 MT/s; actual data rate is determined by the system's configured processor and memory configuration. See processor specifications for supported memory data rate.

NOTE: All memory slots are customer accessible / upgradeable.

NOTE: UDIMM 2666 1DPC & 2DPC, capable when same UDIMM part number is populated within each channel.

NETWORKING/COMMUNICATIONS¹

Ethernet (RJ-45)	<u>DM</u>	<u>SFF</u>	<u>MT</u>	<u>Ai0</u>
Intel [®] I219-LM Gigabit Network Connection (standard)	Х	Х	Х	Х
Intel® I210-T1 PCIe x1 Gigabit Network Interface Card (optional)		Х	Х	
Wireless ¹				
Intel® 9560 802.11ac 2x2 with Bluetooth® M.2 Combo Card vPro™	х	х	х	Х
Intel® 9560 802.11ac 2x2 with Bluetooth® M.2 Combo Card non-vPro™	х	Х	х	Х
Realtek RTL8822BE 802.11ac 2x2 with Bluetooth [®] M.2 Combo Card	х	Х	х	Х
Realtek RTL8821CE 802.11ac 1x1 with Bluetooth® M.2 Combo Card	х	Х	х	Х

1. Wireless access point and Internet service required and not included. Availability of public wireless access points limited.



KEYBOARDS AND POINTING DEVICES

Keyboards	<u>DM</u>	<u>SFF</u>	<u>MT</u>	<u>Ai0</u>
HP PS/2 Business Slim Standalone Wired Keyboard		X	Х	
HP USB Business Slim Standalone Wired Keyboard	х	X	X	Х
HP USB Business Slim Wired SmartCard CCID Keyboard	х	X	X	Х
HP USB & PS/2 Washable Standalone Wired Keyboard	х	X	X	Х
HP Premium Standalone Wireless Keyboard		X	X	
HP Collaboration Wireless Keyboard	х	X	X	Х
HP USB Collaboration Wired Keyboard	х	X	X	Х
HP USB Conferencing Wired Keyboard	Х	X	Х	Х
HP USB Wired Keyboard	Х	X	Х	Х
HP USB Value Keyboard	X	X	X	Х
Keyboard & Mouse Combo	DM	<u>SFF</u>	<u>MT</u>	<u>Ai0</u>
HP Premium Wireless Keyboard and Mouse	Х	Х	X	Х
HP Premium USB Wired Keyboard and Mouse		Х	X	
HP Business Slim Wireless Keyboard and Mouse	Х	Х	X	Х
HP USB Keyboard and Mouse Healthcare Edition	Х	Х	X	Х
HP USB Value Keyboard and Mouse Wired	Х			Х
HP USB PS/2 Washable Keyboard and Mouse Wired	Х	X	X	X
Mouse	DM	<u>SFF</u>	<u>MT</u>	<u>Ai0</u>
HP USB Universal Wired Mouse	Х			Х
HP PS/2 Mouse		Х	X	
HP USB Optical Mouse	Х	Х	X	Х
HP USB Hardened Mouse	Х	Х	X	Х
HP USB 1000dpi Laser Mouse	Х	Х	X	Х
HP USB & PS/2 Washable Wired Mouse Standalone	X	Х	X	Х
HP USB Premium Wired Mouse	X	Х	X	Х
HP USB Fingerprint Reader Wired Mouse	Х	x	X	Х

NOTE: Availability may vary by country



SECURITY

	DM	<u>SFF</u>	<u>MT</u>	<u>AiO</u>
TPM 2.0 (FW: 7.85) endpoint security controller (Infineon SLB9670) shipped with Windows 10. Common Criteria EAL4+ Certified. FIPS 140-2 Level 2 Certified.	x	X	X	x
Solenoid Lock & Intrusion Sensor (Optional)			X	
Intrusion Sensor (Optional)		Х		X
Intrusion Sensor for DM (integrated in the PCA, can be enabled/disabled through BIOS)	X			
Support for chassis cable lock devices	X (10 mm or smaller)	X	X	x
Support for chassis padlocks devices	X	Х	X	
Support for table lock				X
SATA port disablement (via BIOS)	X	X	X	X
Serial, USB enable / disable (via BIOS)	X	Х	X	X
Intel [®] Identify Protection Technology (IPT) ¹	X	Х	X	X
Removable media write/boot control	X	Х	X	X
Power-on password (via BIOS)	X	Х	X	X
Setup password (via BIOS)	X	Х	X	X

1. Models configured with Intel[®] Core[™] processors have the ability to utilize advanced security protection for online transactions. IPT, used in conjunction with participating web sites, provides double identity authentication by adding a hardware component in addition to the usual user name and password. IPT is initialized through an HP Client Security module

PORTS

Internal Slots and Ports	DM	<u>SFF</u>	<u>MT</u>	<u>Ai0</u>
M.2 PCIe	(1) M.2 PCIe x1 2230 (for WLAN) (2) M.2 PCIe x4 2280/2230 Combo (for storage)	(for WLAN) (1) M.2 PCIe x4	(1) M.2 PCIe x1 2230 (for WLAN) (1) M.2 PCIe x4 2280/2230 Combo (for storage)	(1) M.2 PCle x1 2230 (for WLAN) (1) M.2 PCle x4 2280/2230 Combo (for storage)
PCI Express v3.0 x1			2 ¹	
PCI Express v3.0 x4		1		
PCI Express v3.0 x16 (wired as x4)			1	
PCI Express v3.0 x16		1	1	
PCI x1 ¹			1 ¹	
SATA port		3	4	
DM SATA storage connector	1			
AiO SATA storage connector				1



NOTE: For Desktop Mini with M.2 Storage config, there will be no SATA drive bracket. If you plan to use or upgrade the storage with any 2.5" SATA drive, please select a DM SATA Drive Bracket (available as both factory configured and after market option).

Bays	<u>DM</u>	<u>SFF</u>	<u>MT</u>	<u>Ai0</u>
5.25" Half Height			1 ⁴	
9mm Slim Optical Disc Drive (ODD)		1	14	1 ²
SD Card Reader		1	1	1
2.5" Internal Storage Drive	1 ⁶	2 ³	24	1
3.5" Internal Storage Drive		1	1 ⁴	

Accessible Ports	<u>DM</u>	<u>SFF</u>	<u>MT</u>	<u>Ai0</u>
USB 2.0		2 (front) 2 (rear)	2 (front) 2 (rear)	
USB Type-C 2.0 (Charge support up to 15W)				1 (side)⁵
USB 3.1 Gen 1	1 (front) 2 (rear)	2 (rear)	2 (rear)	2 (side)⁵ 2 (rear)
USB 3.1 Gen 2 (15W)	1 (front) 2 (rear)	2 (front) 2 (rear)	2 (front) 2 (rear)	
USB Type-C 3.1 Gen 2 (Charge support up to 15W)	1 (front) 1 (rear) (optional)	1 (front) 1 (rear) (optional)	1 (front) 1 (rear) (optional)	
USB Type-C 3.1 Gen 2 with USB Type-C [™] Power Delivery support (Charge support up to 15W) (Power intake up to 100W via USB Type-C [™] Power Delivery)	1 (rear) (optional)			
Video	2 DisplayPort [™] 1.2 (rear) 1 Optional configurable video port (rear) (Choice of DisplayPort [™] 1.2, HDMI [™] 2.0, VGA, USB Type-C [™] with DisplayPort [™] output or USB Type-C [™] with DisplayPort [™] output and powered up to 100W via USB Type-C [™] power delivery)	2 DisplayPort [™] 1.2 (rear) 1 Optional configurable video port (rear) (Choice of DisplayPort [™] 1.2, HDMI [™] 2.0, VGA, or USB Type-C [™] with DisplayPort [™] output)	2 DisplayPort [™] 1.2 (rear) 1 Optional configurable video port (rear) (Choice of DisplayPort [™] 1.2, HDMI [™] 2.0, VGA, or USB Type-C [™] with DisplayPort [™] output)	1 DisplayPort [™] 1.2 (rear) 1 Optional configurable video port (rear) (Choice of DisplayPort [™] 1.2 or HDMI [™] 2.0)
Audio	1 Headphone (front) 1 Universal Audio Jack with CTIA headset support (front)	Front: 1 Universal Audio Jack with CTIA headset support Rear: 1 Audio-out 1 Audio-in	Front: 1 Universal Audio Jack with CTIA headset support Rear: 1 Audio-out 1 Audio-in	1 Universal Audio Jack with CTIA headset support (side)



Network Interface	RJ45	RJ45	RJ45	RJ45
Serial (RS-232)	1 (rear) (optional)	2 (rear) (optional)	2 (rear) (optional)	1 (rear) (optional)

1. On certain models, it would be (1) PCI Express x1 and (1) PCI x1. Maximum total of 4 PCI/PCIe slots supported on MT.

2. Must be configured at time of purchase

3. SFF can be configured with either (1) 3.5" or (2) 2.5" internal storage drive (2.5-inch drive needs adapter that can only be purchased when configuring the PC from factory with a 2.5" drive.)

4. Configuration options will be (1) 5.25" internal half-height drive bay or (2) 2.5" internal storage drive bays, (1) 3.5" internal storage drive bay, (1) 9.5mm internal optical drive bay

5. Upgradeable to USB 3.1 Gen 2 port 10 Gb/s signaling data rate* if configured with additional video port and/or Intel® vPro™

6. 2.5" SATA storage drive cannot be selected if 2nd M.2 is installed

*Actual throughput may vary.



SOFTWARE COMPONENTS AND APPLICATIONS WITH WINDOWS

Preinstalled Software

BIOS

HP BIOSphere Gen5¹⁷ HP DriveLock & Automatic DriveLock BIOS Update via Network Master Boot Record Security Power On Authentication Absolute Persistence Module¹⁹ Pre-boot Authentication

Software

HP Hotkey Support HP JumpStart HP Privacy Settings HP Setup Integrated OOBE HP Support Assistant²¹ HP Noise Cancellation Software Buy Office (sold separately)

Manageability Features

HP Driver Packs²² HP System Software Manager (SSM) HP BIOS Config Utility (BCU) HP Cloud Recovery³⁸

HP Client Catalog

HP Image Assistant Gen4 HP Manageability Integration Kit Gen3²³

Client Security Software

HP Client Security Manager Gen5²⁵ HP Power On Authentication HP Sure Sense Windows Defender²⁷

Security Management

HP Secure Erase¹⁸ RAID configurations³³ USB enable/disable (via BIOS) Power-on password (via BIOS) Setup password (via BIOS) Support for chassis padlocks and cable lock devices HP Sure Click³⁷ HP Sure Start Gen5³⁰

17. HP BIOSphere Gen5 is available on select HP Pro and Elite PCs. See product specifications for details. Features may vary depending on the platform and configurations.

18. Secure Erase for the methods outlined in the National Institute of Standards and Technology Special Publication 800-88. "Clear" sanitation method. HP Secure Erase does not support platforms with Intel[®] Optane[™].

19. Absolute agent is shipped turned off, and will be activated when customers activate a purchased subscription. Subscriptions can be purchased for terms ranging multiple years. Service is limited, check with Absolute for availability outside the U.S. The Absolute Recovery Guarantee is a limited warranty. Certain conditions apply. For full details visit:

http://www.absolute.com/company/legal/agreements/computrace-agreement. Data Delete is an optional service provided by



Absolute Software. If utilized, the Recovery Guarantee is null and void. In order to use the Data Delete service, customers must first sign a Pre-Authorization Agreement and either obtain a PIN or purchase one or more RSA SecurID tokens from Absolute Software. 21. HP Support Assistant requires Windows and Internet access.

22. HP Driver Packs not preinstalled, however available for download at http://www.hp.com/go/clientmanagement.

23. HP Manageability Integration Kit can be downloaded from http://www8.hp.com/us/en/ads/clientmanagement/overview.html 24. Ivanti Management Suite subscription required.

25. HP Client Security Manager Gen5 requires Windows and is available on the select HP Pro and Elite PCs. See product specifications for details.

26. HP Sure Sense requires Windows 10. See product specifications for availability

27. Windows Defender Opt In, Windows 10, and internet connection required for updates.

30. HP Sure Start Gen5 is available on select HP PCs with Intel processors. See product specifications for availability.

37. HP Sure Click is available on most HP PCs and supports Microsoft[®] Internet Explorer, Google Chrome, and Chromium[™]. Supported

attachments include Microsoft Office (Word, Excel, PowerPoint) and PDF files in read only mode, when Microsoft Office or Adobe Acrobat are installed.

38. HP Cloud Recovery is available for HP Elite and Pro desktops and laptops PCs with Intel[®] or AMD processors and requires an open, wired network connection. Note: You must back up important files, data, photos, videos, etc. before use to avoid loss of data. Detail please refer to: https://support.hp.com/us-en/document/c05115630.



ENVIRONMENTAL & INDUSTRY

HP Prodesk 600 G5 Desktop Mini Business PC

HP Procesk out 65 Desk						
Eco-Label Certifications	This product has received or is in th		g certified to the	following approvals and may be		
& declarations	labeled with one or more of these r	marks:				
	 IT ECO declaration 					
	• US ENERGY STAR [®]					
	• EPEAT [®] 2019 registered where applicable. EPEAT [®] registration varies by country. See					
	http://www.epeat.net for registrat					
	party option store for solar genera	tor accessories at	http://www.hp.c	om/go/options.		
	TCO Certified					
System Configuration	The configuration used for the Ene Desktop model is based on a Typic			se Emissions data for the		
Energy Consumption						
(in accordance with US	115VAC, 60Hz	2201/06		100046 608-		
ENERGY STAR® test	TISVAC, BUNZ	230VAC,	, 50 ΠΖ	100VAC, 60Hz		
method)						
Normal Operation	2.24.14	2.44	147	2 27 14		
(Short idle)	3.34 W	3.44	W	3.27 W		
Normal Operation	2.01.11	2.44	141	2.07.14		
(Long idle)	3.01 W	3.11	W	2.87 W		
Sleep	0.83 W	0.88	W	0.82 W		
Off	0.72 W	0.79		0.70 W		
••••	NOTE: Energy efficiency data listed					
	model family. HP computers marke					
		U.S. Environmental Protection Agency (EPA) ENERGY STAR [®] specifications for computers. If a model family does not offer ENERGY STAR [®] compliant configurations, then energy efficiency data listed is				
	for a typically configured PC featur					
	Microsoft Windows [®] operating syst		ve, a nighterneter	icy power suppry, and a		
Heat Dissipation*	115VAC, 60Hz	230VAC,	50Hz	100VAC, 60Hz		
Normal Operation						
(Short idle)	11 BTU/hr	11 BTI	J/hr	11 BTU/hr		
Normal Operation						
(Long idle)	10 BTU/hr	11 BTI	J/hr	10 BTU/hr		
Sleep	3 BTU/hr	3 BTU	l/hr	3 BTU/hr		
Off	2 BTU/hr	3 BTU		2 BTU/hr		
011	NOTE: Heat dissipation is calculate		•	-		
	attained for one hour.	u baseu oli ule lile	asuleu walls, ds	השנו וויש נווב שבו עוני ובעבו וש		
Declared Noise						
Emissions	Sound Power			Sound Pressure		
(in accordance with	(L _{wAd} , bels)			(L _{pAm} , decibels)		
ISO 7779 and ISO 9296)						
Typically Configured – Idle	2.7			17		
Fixed Disk – Random	2.7			17		
writes	2.1			17		
Longevity and Upgrading	This product can be upgraded, pos	sibly extending its	useful life by sev	veral years. Upgradeable		
	features and/or components conta	ined in the produc	t may include:			
	• 3 USB ports					
	• 1 PC card slot (type I/II)					
	• 1 ExpressCard/54 slot					
	• 1 IEEE 1394 Port					
	• 2 SODIMM memory slots					
	Optional expansion base docking	station				
		Station				



	 1 multi-bay II storage port Interchangeable HDD 				
	Spare parts are available throughout the warranty period and or for up to "5" years after the end of production.				
Batteries	This battery(s) in this product comply with EU Directive 2006/66/EC				
	Batteries used in the product do not contain: Mercury greater than 1ppm by weight Cadmium greater than 20ppm by weight				
	-	CR2032 (coin cell)			
Additional Information	 Battery type: Lithium This product is in compliance with the Restrictions of Hazardous Substances (RoHS) directive - 2011/65/EC. This HP product is designed to comply with the Waste Electrical and Electronic Equipment (WEEE) Directive – 2002/96/EC. 				
	and Toxic En • Plastics par • This produc	t is in compliance with California Proposition 65 (S forcement Act of 1986). ts weighing over 25 grams used in the product are t contains 0% post-consumer recycled plastic (by t is 95.1% recycle-able when properly disposed of	e marked per ISO11469 and ISO1043. wt.)		
Packaging Materials	External:	PAPER/Corrugated	322 g		
(vary by country)	Internal:	PLASTIC/Polyethylene Expanded - EPE	33 g		
		PLASTIC/Polyethylene low density - LDPE	5 g		
Material Usage	PLASTIC/Polyethylene low density - LDPE 5 g This product does not contain any of the following substances in excess of regulatory limits (refer to the HP General Specification for the Environment at http://www.hp.com/hpinfo/globalcitizenship/environment/pdf/gse.pdf): Asbestos • Certain Azo Colorants • Certain Brominated Flame Retardants – may not be used as flame retardants in plastics • Certain Brominated Flame Retardants – may not be used as flame retardants in plastics • Cadmium • Chlorinated Hydrocarbons • Chlorinated Paraffins • Formaldehyde • Halogenated Diphenyl Methanes • Lead carbonates and sulfates • Lead carbonates must not be used on the external surface designed to be frequently handled or carried by the user. • Ozone Depleting Substances • Polybrominated Biphenyl Ethers (PBBEs) • Polybrominated Biphenyl Ethers (PBBEs) • Polybrominated Biphenyl Oxides (PBBOs) • Polychlorinated Biphenyl (PCB) • Polychlorinated Biphenyl (PCB) • Polychlorinated Biphenyl (PCD) • except for wires and cables, and certain retail packaging has been voluntarily removed from most applications.				
	 Radioactive Tributyl Tin 	Substances (TBT), Triphenyl Tin (TPT), Tributyl Tin Oxide (TBT	-0)		



Packaging Usage	HP follows these guidelines to decrease the environmental impact of product packaging:				
	• Eliminate the use of heavy metals such as lead, chromium, mercury and cadmium in packaging				
	 materials. Eliminate the use of ozone-depleting substances (ODS) in packaging materials. 				
	• Eliminate the use of ozone-depleting substances (ODS) in packaging materials.				
	• Design packaging materials for ease of disassembly.				
	• Maximize the use of post-consumer recycled content materials in packaging materials.				
	• Use readily recyclable packaging materials such as paper and corrugated materials.				
	 Reduce size and weight of packages to improve transportation fuel efficiency. 				
	• Plastic packaging materials are marked according to ISO 11469 and DIN 6120 standards.				
End-of-life Management	HP Inc. offers end-of-life HP product return and recycling programs in many geographic areas. To				
and Recycling	recycle your product, please go to: http://www.hp.com/go/reuse-recycle or contact your nearest HP				
	sales office. Products returned to HP will be recycled, recovered or disposed of in a responsible				
	manner.				
	The EUMEEE directive (2002/0E/EC) requires manufacturers to provide treatment information for				
	The EU WEEE directive (2002/95/EC) requires manufacturers to provide treatment information for each product type for use by treatment facilities. This information (product disassembly				
	instructions) is posted on the Hewlett Packard web site at: http://www.hp.com/go/recyclers. These				
	instructions may be used by recyclers and other WEEE treatment facilities as well as HP OEM				
	customers who integrate and re-sell HP equipment.				
	Global Citizenship Report				
	http://www.hp.com/hpinfo/globalcitizenship/gcreport/index.html				
	Eco-label certifications				
	http://www8.hp.com/us/en/hp-information/environment/ecolabels.html				
	ISO 14001 certificates:				
	http://www.hp.com/hpinfo/globalcitizenship/environment/pdf/PC_GBU_Product_Design_ISO_14K_				
	Certificate.pdf				
	and				
	http://www.hp.com/hpinfo/globalcitizenship/environment/pdf/cert.pdf				

HP ProDesk 600 G5 Small Form Factor Business PC

Eco-Label Certifications & declarations	This product has received or is in the process of being certified to the following approvals and may be labeled with one or more of these marks: • IT ECO declaration • US ENERGY STAR [®] • EPEAT [®] 2019 registered where applicable. EPEAT [®] registration varies by country. See http://www.epeat.net for registration status in your country. Search keyword generator on HP's 3rd party option store for solar generator accessories at http://www.hp.com/go/options. • TCO Certified				
System Configuration	The configuration used for the Energy Consumption and Declared Noise Emissions data for the Desktop model is based on a Typically Configured Desktop.				
Energy Consumption (in accordance with US ENERGY STAR® test method)	115VAC, 60Hz 230VAC, 50Hz 100VAC, 60Hz				
Normal Operation (Short idle)	11.45 W	11.25 W	11.44 W		
Normal Operation (Long idle)	10.46 W	10.26 W	10.45 W		
Sleep	0.88 W	0.88 W	0.89 W		
Off	0.76 W	0.76 W	0.76 W		
	NOTE: Energy efficiency data listed is for an ENERGY STAR® compliant product if offered within the model family. HP computers marked with the ENERGY STAR® Logo are compliant with the applicable U.S. Environmental Protection Agency (EPA) ENERGY STAR® specifications for computers. If a model family does not offer ENERGY STAR® compliant configurations, then energy efficiency data listed is				



		y configured PC featu ndows® operating sys	tem.		
Heat Dissipation*		VAC, 60Hz	230VAC, 50Hz	100VAC, 60Hz	
Normal Operation (Short idle)		18 BTU/hr	38.48 BTU/hr	39.15 BTU/hr	
Normal Operation (Long idle)	35.	79 BTU/hr	35.10 BTU/hr	35.76 BTU/hr	
Sleep	3.0)4 BTU/hr	3.04 BTU/hr	3.05 BTU/hr	
Off	2.6	52 BTU/hr	2.63 BTU/hr	2.63 BTU/hr	
		NOTE: Heat dissipation is calculated based on the measured watts, assuming th attained for one hour.			
Declared Noise				Cound Decourse	
Emissions		Sound Power		Sound Pressure	
(in accordance with		(L _{wAd} , bels)		(L _{pAm} , decibels)	
ISO 7779 and ISO 9296)					
Typically Configured – Idle		3.3		24	
Fixed Disk – Random		3.3		24	
writes Longevity and Upgrading				24 e by several years. Upgradeable	
	 3 USB ports 1 PC card slot (type I/II) 1 ExpressCard/54 slot 1 IEEE 1394 Port 2 SODIMM memory slots Optional expansion base docking station 1 multi-bay II storage port Interchangeable HDD Spare parts are available throughout the warranty period and or for up to 5 years after the end production. 				
Dattacias	Spare parts a production.	are available through			
Batteries	Spare parts a production. This battery(Batteries use Mercury grea Cadmium grea	are available through s) in this product com ed in the product do no eter than 1ppm by we eater than 20ppm by v CR2032 (coin cell)	ply with EU Directive 2006/6 ot contain: ight		
Batteries Additional Information	Spare parts a production. This battery(Batteries use Mercury grea Cadmium gre Battery size: Battery size: Battery type • This produc 2011/65/EC. • This Produc 2011/65/EC. • This produc and Toxic En • Plastics par • This produc	are available through s) in this product com ed in the product do no ter than 1ppm by we eater than 20ppm by we cR2032 (coin cell) <u>: Lithium</u> t is in compliance wit forcement Act of 198 rts weighing over 25 g t contains 0% post-co	ply with EU Directive 2006/6 ot contain: ight weight h the Restrictions of Hazardo omply with the Waste Electric h California Proposition 65 (2 6). grams used in the product ar onsumer recycled plastic (by	56/EC Dus Substances (RoHS) directive – cal and Electronic Equipment (WEEE) State of California; Safe Drinking Wat e marked per ISO11469 and ISO1043 wt.)	
Additional Information	Spare parts a production. This battery(Batteries use Mercury grea Cadmium grea Battery size: Battery size: Battery type • This produc 2011/65/EC. • This Produc 2011/65/EC. • This produc and Toxic En • Plastics par • This produc	are available through s) in this product com ed in the product do no ter than 1ppm by we eater than 20ppm by we cR2032 (coin cell) <u>: Lithium</u> t is in compliance wit forcement Act of 198 rts weighing over 25 g t contains 0% post-co t is 95.1% recycle-ab	ply with EU Directive 2006/6 ot contain: ight weight h the Restrictions of Hazard mply with the Waste Electric h California Proposition 65 (1 6). grams used in the product ar onsumer recycled plastic (by le when properly disposed o	56/EC bus Substances (RoHS) directive – cal and Electronic Equipment (WEEE) State of California; Safe Drinking Wat e marked per ISO11469 and ISO1043 wt.) f at end of life.	
Additional Information Packaging Materials	Spare parts a production. This battery(Batteries use Mercury grea Cadmium gre Battery size: Battery size: Battery type • This produc 2011/65/EC. • This Produc and Toxic En • Plastics par • This produc a This produc • This produc	are available through s) in this product com ed in the product do no ter than 1ppm by we eater than 20ppm by we cR2032 (coin cell) <u>Lithium</u> t is in compliance wit forcement Act of 198 ts weighing over 25 g t contains 0% post-co t is 95.1% recycle-ab PAPER/Corrugated	ply with EU Directive 2006/6 ot contain: ight weight h the Restrictions of Hazard mply with the Waste Electric h California Proposition 65 (1 6). grams used in the product ar onsumer recycled plastic (by le when properly disposed o	56/EC Dus Substances (RoHS) directive – cal and Electronic Equipment (WEEE) State of California; Safe Drinking Wat e marked per ISO11469 and ISO1043 wt.)	
Additional Information	Spare parts a production. This battery(Batteries use Mercury grea Cadmium grea Battery size: Battery size: Battery type • This produc 2011/65/EC. • This Produc 2011/65/EC. • This produc and Toxic En • Plastics par • This produc	are available through s) in this product com ed in the product do no ter than 1ppm by we eater than 20ppm by we cR2032 (coin cell) : Lithium ct is in compliance wit forcement Act of 198 rts weighing over 25 c ct contains 0% post-co ct is 95.1% recycle-ab PAPER/Paper	ply with EU Directive 2006/6 ot contain: ight weight h the Restrictions of Hazard omply with the Waste Electric h California Proposition 65 (2 6). grams used in the product ar onsumer recycled plastic (by le when properly disposed o	56/EC Dus Substances (RoHS) directive – cal and Electronic Equipment (WEEE) State of California; Safe Drinking Wat e marked per ISO11469 and ISO1043 wt.) f at end of life.	
Additional Information Packaging Materials	Spare parts a production. This battery(Batteries use Mercury grea Cadmium gre Battery size: Battery size: Battery type • This produc 2011/65/EC. • This Produc and Toxic En • Plastics par • This produc a This produc • This produc	are available through s) in this product com ed in the product do no ter than 1ppm by we eater than 20ppm by we cR2032 (coin cell) : Lithium ct is in compliance wit forcement Act of 198 rts weighing over 25 c ct contains 0% post-co ct is 95.1% recycle-ab PAPER/Paper	ply with EU Directive 2006/6 ot contain: ight weight h the Restrictions of Hazard omply with the Waste Electric h California Proposition 65 (1 6). grams used in the product ar onsumer recycled plastic (by le when properly disposed o	56/EC bus Substances (RoHS) directive – cal and Electronic Equipment (WEEE) State of California; Safe Drinking Wat e marked per ISO11469 and ISO1043 wt.) f at end of life. 1170 g	



Material Usage Packaging Usage	This product does not contain any of the following substances in excess of regulatory limits (refer to the HP General Specification for the Environment at http://www.hp.com/hpinfo/globalcitizenship/environment/pdf/gse.pdf): • Asbestos • Certain Azo Colorants • Certain Brominated Flame Retardants – may not be used as flame retardants in plastics • Cardinium • Chlorinated Hydrocarbons • Chlorinated Paraffins • Formaldehyde • Halogenated Diphenyl Methanes • Lead carbonates and sulfates • Lead carbonates and sulfates • Lead carbonates and sulfates • Lead carbonates and sulfates • Lead carbonates must not be used on the external surface designed to be frequently handled or carried by the user. • Ozone Depleting Substances • Polybrominated Biphenyl (PBBs) • Polybrominated Biphenyl (PBBs) • Polybrominated Biphenyl (PCB) • Polychorinated Terphenyls (PCT) • Polychorinated Terphenyls (PCT) • Polychorinated From most applications. • Radioactive Substances • Tributyl Tin (TBT), Triphenyl Tin (TPT), Tributyl Tin Oxide (TBTO) HP follows these guidelines to decrease the environmental impact of product packaging: • Eliminate the use of heavy metals such as lead, chromium, mercury and cadmium in packaging materials. • Eliminate the use of ozone-depleting substances (ODS) in packaging materials.
	• Design packaging materials for ease of disassembly.
End-of-life Management and Recycling	HP Inc. offers end-of-life HP product return and recycling programs in many geographic areas. To recycle your product, please go to: http://www.hp.com/go/reuse-recycle or contact your nearest HP sales office. Products returned to HP will be recycled, recovered or disposed of in a responsible manner.
	The EU WEEE directive (2002/95/EC) requires manufacturers to provide treatment information for each product type for use by treatment facilities. This information (product disassembly instructions) is posted on the Hewlett Packard web site at: http://www.hp.com/go/recyclers. These instructions may be used by recyclers and other WEEE treatment facilities as well as HP OEM customers who integrate and re-sell HP equipment. Global Citizenship Report http://www.hp.com/hpinfo/globalcitizenship/gcreport/index.html Eco-label certifications http://www8.hp.com/us/en/hp-information/environment/ecolabels.html ISO 14001 certificates:



http://www.hp.com/hpinfo/globalcitizenship/environment/pdf/PC_GBU_Product_Design_ISO_14K_ Certificate.pdf and http://www.hp.com/hpinfo/globalcitizenship/environment/pdf/cert.pdf

HP ProDesk 600 MicroTower G5 series

Eco-Label Certifications & declarations	This product has received or is in the labeled with one or more of these m IT ECO declaration 		ne following approvals and may be		
	 US ENERGY STAR[®] EPEAT[®] 2019 registered where applicable. EPEAT[®] registration varies by country. See http://www.epeat.net for registration status in your country. Search keyword generator on HP's 3rd party option store for solar generator accessories at http://www.hp.com/go/options. TCO Certified 				
System Configuration	The configuration used for the Energy Consumption and Declared Noise Emissions data for the Desktop model is based on a "Typically Configured Desktop".				
Energy Consumption (in accordance with US ENERGY STAR® test method)	115VAC, 60Hz	230VAC, 50Hz	100VAC, 50Hz		
Normal Operation (Short idle)	14.9 W	14.9 W	14.9 W		
Normal Operation (Long idle)	13.1 W	13.1 W	13.1 W		
Sleep	1.23 W	1.23 W	1.25 W		
Off	0.81 W	0.80 W	0.80 W		
Heat Dissipation*	for a typically configured PC featuring a hard disk drive, a high efficiency power supply, and a Microsoft Windows® operating system.115VAC, 60Hz230VAC, 50Hz100VAC, 50Hz				
Normal Operation (Short idle)	50 BTU/hr	50 BTU/hr	50 BTU/hr		
Normal Operation (Long idle)	45 BTU/hr	45 BTU/hr	45 BTU/hr		
Sleep	4 BTU/hr	4 BTU/hr	4 BTU/hr		
Off	2 BTU/hr	3 BTU/hr	2 BTU/hr		
	NOTE: Heat dissipation is calculated based on the measured watts, assuming the service level is attained for one hour.				
Declared Noise Emissions (in accordance with ISO 7779 and ISO 9296)	Sound Power (L _{WAd} , bels)		Sound Pressure (L _{pAm} , decibels)		
Typically Configured – Idle	3.1		21		
Fixed Disk – Random writes	3.2		22		
Longevity and Upgrading	This product can be upgraded, possibly extending its useful life by several years. Upgradeable features and/or components contained in the product may include:				



	Spare parts are available throughout the warranty period and or for up to "5" years after the production.				
Detter for					
Batteries	This battery(s) in this product comply with EU Directive 2006/66/EC				
	Battorios uso	d in the product do not contain:			
		ter than 1ppm by weight			
		ater than 20ppm by weight			
	caumanigre	ater than 20ppin by weight			
	Battery size	CR2032 (coin cell)			
	Battery type:				
Additional Information		t is in compliance with the Restrictions of Haza	rdous Substances (RoHS) directive -		
	2011/65/EC.				
		duct is designed to comply with the Waste Elect	trical and Electronic Equipment (WEEE)		
	Directive – 20		······································		
		t is in compliance with California Proposition 65	5 (State of California; Safe Drinking Wate		
		forcement Act of 1986).			
	 Plastics par 	ts weighing over 25 grams used in the product	are marked per ISO11469 and ISO1043.		
		t contains 0% post-consumer recycled plastic (
		t is 95.1% recycle-able when properly disposed	d of at end of life.		
Packaging Materials	External:	PAPER/Corrugated	1272 g		
(vary by country)	Internal:	PLASTIC/EPE (Expanded Polyethylene)	24 g		
		PLASTIC/Polyethylene low density	500 g		
Material Usage	This product does not contain any of the following substances in excess of regulatory limits (refer to				
	the HP General Specification for the Environment at				
	http://www.hp.com/hpinfo/globalcitizenship/environment/pdf/gse.pdf):				
	• Asbestos				
	Certain Azo Colorants				
	 Certain Brominated Flame Retardants – may not be used as flame retardants in plastics 				
	• Cadmium				
	Chlorinated Hydrocarbons				
	Chlorinated Paraffins				
	• Formaldehyde				
	Halogenated Diphenyl Methanes				
	Lead carbonates and sulfates				
	Lead and Lead compounds				
	Mercuric Oxide Batteries Nickel _ finicker must be used on the external surface designed to be frequently bandled or				
	• Nickel – finishes must not be used on the external surface designed to be frequently handled or				
	carried by the user.				
	Ozone Depleting Substances Polybrominated Pinhanule (PPPc)				
	Polybrominated Biphenyls (PBBs) Polybrominated Biphenyl Ethers (PBBEs)				
	Polybrominated Biphenyl Ethers (PBBEs) Polybrominated Biphenyl Oxides (PBBOs)				
	 Polybrominated Biphenyl Oxides (PBBOs) Polychlorinated Biphenyl (PCB) 				
	, , , , , , , , , , , , , , , , , , , ,				
	Polychlorinated Terphenyls (PCT) Polychlorinated Terphenyls (PCT) Polychlorinated Terphenyls (PCC)				
	Polyvinyl Chloride (PVC) – except for wires and cables, and certain retail packaging has been				
	voluntarily removed from most applications.				
	 Radioactive Substances Tributyl Tin (TBT), Triphenyl Tin (TPT), Tributyl Tin Oxide (TBTO) 				
	• moutyt III	(161), Inplienyl III (181), Inbutyl III Oxide (1	DIU)		

Packaging Usage	HP follows these guidelines to decrease the environmental impact of product packaging:					
	• Eliminate the use of heavy metals such as lead, chromium, mercury and cadmium in packaging					
	materials.					
	 Eliminate the use of ozone-depleting substances (ODS) in packaging materials. Design packaging materials for ease of disassembly. 					
	• Design packaging materials for ease of disassembly.					
	• Maximize the use of post-consumer recycled content materials in packaging materials.					
	• Use readily recyclable packaging materials such as paper and corrugated materials.					
	 Reduce size and weight of packages to improve transportation fuel efficiency. 					
	• Plastic packaging materials are marked according to ISO 11469 and DIN 6120 standards.					
End-of-life Management	HP Inc. offers end-of-life HP product return and recycling programs in many geographic areas. To					
and Recycling	recycle your product, please go to: http://www.hp.com/go/reuse-recycle or contact your nearest HP					
	sales office. Products returned to HP will be recycled, recovered or disposed of in a responsible					
	manner.					
	The EU WEEE directive (2002/95/EC) requires manufacturers to provide treatment information for each product type for use by treatment facilities. This information (product disassembly instructions) is posted on the Hewlett Packard web site at: http://www.hp.com/go/recyclers. These instructions may be used by recyclers and other WEEE treatment facilities as well as HP OEM customers who integrate and re-sell HP equipment. Global Citizenship Report http://www.hp.com/hpinfo/globalcitizenship/gcreport/index.html					
	Eco-label certifications					
	http://www8.hp.com/us/en/hp-information/environment/ecolabels.html					
	ISO 14001 certificates:					
	http://www.hp.com/hpinfo/globalcitizenship/environment/pdf/PC_GBU_Product_Design_ISO_14K_					
	Certificate.pdf					
	and					
	http://www.hp.com/hpinfo/globalcitizenship/environment/pdf/cert.pdf					

HP ProDesk 600 All-in-One G5 series

Eco-Label Certifications	This product has received or is in t	the process of being certified to the f	following approvals and may be		
& declarations	labeled with one or more of these	marks:			
	IT ECO declaration				
	 US ENERGY STAR[®] 				
	2	applicable. EPEAT [®] registration varie	, ,		
		ition status in your country. Search k			
		ator accessories at http://www.hp.co	om/go/options.		
	 TCO Certified for non-touch conf 				
System Configuration		ergy Consumption and Declared Nois	se Emissions data for the		
	Desktop model is based on a "Typ	ically Configured Desktop".			
Energy Consumption (in accordance with US ENERGY STAR® test method)	115VAC, 60Hz 230VAC, 50Hz 100VAC, 50Hz				
Normal Operation (Short idle)	22.93 W 23.87 W 23.30 W				
Normal Operation (Long idle)	13.86 W	14.03 W	14.06 W		
Sleep	3.94 W	4.11 W	4.02 W		
Off	0.77 W	0.81 W	0.79 W		
	NOTE: Energy efficiency data listed is for an ENERGY STAR [®] compliant product if offered within the model family. HP computers marked with the ENERGY STAR [®] Logo are compliant with the applicat U.S. Environmental Protection Agency (EPA) ENERGY STAR [®] specifications for computers. If a mod family does not offer ENERGY STAR [®] compliant configurations, then energy efficiency data listed is				



		y configured PC feat ndows® operating sy	uring a hard disk drive, a high ustem.	efficienc	y power supply, and a	
Heat Dissipation*		VAC, 60Hz	230VAC, 50Hz		100VAC, 50Hz	
Normal Operation (Short idle)	78.4	206 BTU/hr	81.6354 BTU/hr		79.686 BTU/hr	
Normal Operation (Long idle)	47.4	012 BTU/hr	47.9826 BTU/hr		48.0852 BTU/hr	
Sleep	13.4	748 BTU/hr	14.0562 BTU/hr		13.7484 BTU/hr	
Off	2.63	34 BTU/hr	2.7702 BTU/hr		2.7018 BTU/hr	
	NOTE: Heat dissipation is calculated based on the measured watts, assuming the service level is attained for one hour.				uming the service level is	
Declared Noise Emissions (in accordance with ISO 7779 and ISO 9296)		Sound Power So		ound Pressure L _{pAm} , decibels)		
Typically Configured – Idle		2.6			15.4	
Fixed Disk – Random writes		3.6			25	
Longevity and Upgrading	This product can be upgraded, possibly extending its useful life by several years. Upgradeable features and/or components contained in the product may include: Spare parts are available throughout the warranty period and or for up to "5" years after the end of production.					
Batteries	This battery(s) in this product comply with EU Directive 2006/66/EC Batteries used in the product do not contain: Mercury greater than 1ppm by weight Cadmium greater than 20ppm by weight Battery size: CR2032 (coin cell) Battery type: Lithium					
Additional Information	 This product is in compliance with the Restrictions of Hazardous Substances (RoHS) directive - 2011/65/EC. This HP product is designed to comply with the Waste Electrical and Electronic Equipment (WEEE) Directive – 2002/96/EC. This product is in compliance with California Proposition 65 (State of California; Safe Drinking Water and Toxic Enforcement Act of 1986). Plastics parts weighing over 25 grams used in the product are marked per IS011469 and IS01043. This product contains 0% post-consumer recycled plastic (by wt.) This product is 95.1% recycle-able when properly disposed of at end of life. 					
Packaging Materials	External:	PAPER/Corrugate	d		1307 g	
(vary by country)	Internal:		anded Polyethylene)		440 g	
· · · · · · · · · · · · · · · · · · ·		PLASTIC/Polyethy			440 g 41 g	
Material Usage	This product does not contain any of the following substances in excess of regulatory limits (refer to the HP General Specification for the Environment at http://www.hp.com/hpinfo/globalcitizenship/environment/pdf/gse.pdf): • Asbestos • Certain Azo Colorants • Certain Brominated Flame Retardants – may not be used as flame retardants in plastics • Cadmium • Chlorinated Hydrocarbons • Chlorinated Paraffins					



QuickSpecs

	• Formaldehyde					
	Halogenated Diphenyl Methanes					
	Lead carbonates and sulfates					
	Lead and Lead compounds					
	Mercuric Oxide Batteries					
	• Nickel – finishes must not be used on the external surface designed to be frequently handled or					
	carried by the user.					
	Ozone Depleting Substances					
	Polybrominated Biphenyls (PBBs) Polybrominated Biphenyl Ethers (PBBEs)					
	Polybrominated Biphenyl Ethers (PBBEs) Polybrominated Biphenyl Ovides (PBBCs)					
	Polybrominated Biphenyl Oxides (PBBOs) Polybrominated Biphenyl (PCB)					
	Polychlorinated Biphenyl (PCB) Polychlorinated Terrhemyle (PCT)					
	 Polychlorinated Terphenyls (PCT) Polyvinyl Chloride (PVC) – except for wires and cables, and certain retail packaging has been 					
	voluntarily removed from most applications.					
	Radioactive Substances					
	• Tributyl Tin (TBT), Triphenyl Tin (TPT), Tributyl Tin Oxide (TBTO)					
Packaging Usage	HP follows these guidelines to decrease the environmental impact of product packaging:					
	• Eliminate the use of heavy metals such as lead, chromium, mercury and cadmium in packaging					
	materials.					
	• Eliminate the use of ozone-depleting substances (ODS) in packaging materials.					
	• Design packaging materials for ease of disassembly.					
	• Maximize the use of post-consumer recycled content materials in packaging materials.					
	 Use readily recyclable packaging materials such as paper and corrugated materials. Poduce size and weight of packages to improve transportation fuel officiency. 					
	 Reduce size and weight of packages to improve transportation fuel efficiency. 					
	• Plastic packaging materials are marked according to ISO 11469 and DIN 6120 standards.					
End-of-life Management	HP Inc. offers end-of-life HP product return and recycling programs in many geographic areas. To					
and Recycling	recycle your product, please go to: http://www.hp.com/go/reuse-recycle or contact your nearest HP					
	sales office. Products returned to HP will be recycled, recovered or disposed of in a responsible					
	manner.					
	The FULWEFE divertive (2002/05/FC) we arrive a menufacture to even ide tweetwart information for					
	The EU WEEE directive (2002/95/EC) requires manufacturers to provide treatment information for					
	each product type for use by treatment facilities. This information (product disassembly instructions) is posted on the Hewlett Packard web site at: http://www.hp.com/go/recyclers. These					
	instructions may be used by recyclers and other WEEE treatment facilities as well as HP OEM					
	customers who integrate and re-sell HP equipment.					
	Global Citizenship Report					
	http://www.hp.com/hpinfo/globalcitizenship/gcreport/index.html					
	Eco-label certifications					
	http://www8.hp.com/us/en/hp-information/environment/ecolabels.html					
	ISO 14001 certificates:					
	http://www.hp.com/hpinfo/globalcitizenship/environment/pdf/PC_GBU_Product_Design_ISO_14K_					
	Certificate.pdf					
	and					
	http://www.hp.com/hpinfo/globalcitizenship/environment/pdf/cert.pdf					



SERVICE AND SUPPORT

On-site Warranty¹: Three-year (3-3-3) limited warranty delivers three years of on-site, next business day² service for parts and labor and includes free support 24 x 7³. Three-year onsite and labor are not available in all countries. Service offers terms up to 5 years by choosing an optional HP Care Pack. To choose the right level of service for your HP product, visit HP Care Pack Central: http://www.hp.com/go/cpc.⁴

1. Terms and conditions may vary by country. Certain restrictions and exclusions apply. Other warranty variations may be offered in your region. 2. On-site service may be provided pursuant to a service contract between HP and an authorized HP third-party provider, and is not available in certain

countries. Global service response times are based on commercially reasonable best effort and may vary by country. 3. Technical telephone support applies only to HP-configured and third-party HP qualified hardware and software. Toll-free calling and 24 x 7 support may not be available in some countries.

4. Service levels and response times for HP Care Packs may vary depending on your geographic location. Service starts on date of hardware purchase. Restrictions and limitations apply. For details, visit www.hp.com/go/cpc. HP services are governed by the applicable HP terms and conditions of service provided or indicated to Customer at the time of purchase. Customer may have additional statutory rights according to applicable local laws, and such rights are not in any way affected by the HP terms and conditions of service or the HP Limited Warranty provided with your HP Product.



Technical Specifications - Processors

PROCESSORS

Intel[®] 9th/8th Generation Core[™] Processors

All HP ProDesk & ProOne 600 G5 Business PC models featuring this technology include processors that are part of the Intel[®] Stable Image Platform Program (SIPP) designed to ensure the stability promise inherent in the value proposition of the HP ProDesk and ProOne 600 G5 Business PC.

Intel[®] Advanced Management Technology (AMT) v12¹ – An advanced set of remote management features and functionality which provides network administrators the latest and most effective tools to remotely discover, heal, and protect networked client systems regardless of the system's health or power state. AMT 12 includes the following advanced management functions:

- Support for configuration of Intel AMT 12.0 new capabilities
- No reset after provisioning
- Support changes to BIOS table 130
- Support for Microsoft Windows Server 2012 R2
- Support for New Microsoft SQL Server Versions including Standard and Enterprise editions
- Support for Intel SSD Prop 2500 Series
- Support for Intel Enterprise Digital Fence
- The Platform Discovery Utility can now discover these additional Intel products:
- Intel SSD Pro 2500 Series; Enterprise Digital Fence
- Intel Identity Protection Technology with One Time Password; Public Key Infrastructure; Multi Factor Authentication
- Intel Identity Protection Technology with Intel WiGig
- New Profile Editor and Profile Editor Plugin Interface
- New Required Permissions for Solutions Framework

1. Intel[®] Active Management Technology requires an Intel[®] AMT-enabled chipset, network hardware and software, as well as connection with a power source and a corporate network connection. Setup requires configuration by the purchaser and may require scripting with the management console or further integration into existing security frameworks to enable certain functionality. It may also require modifications of implementation of new business processes.



Technical Specifications – Display Panel Specifications

DISPLAY PANEL SPECIFICATIONS¹

HP ProOne 600 G5 AIO

21.5" diagonal IPS widescreen WLED backlit anti-glare LCD (1920 x 1080)

Non-touch or optional touch

Projected Capacitive Touch supports up to 10 touch-points

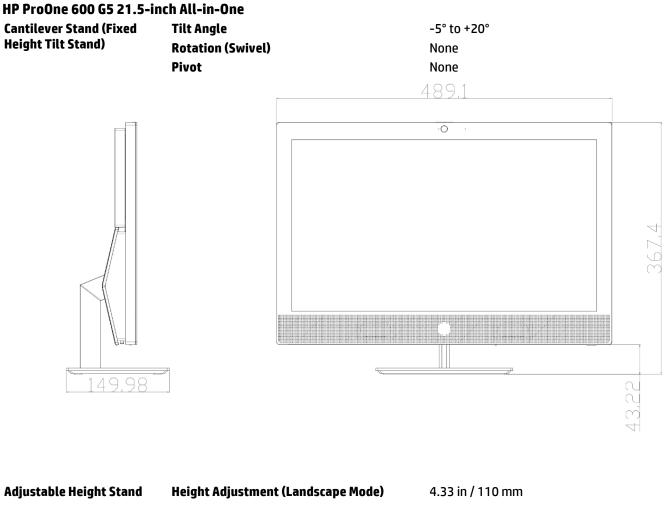
, , , , ,	•
Туре	IPS WLED Backlit LCD
Active area (mm)	476.064 x 267.786
Native Resolution (HxV)	1920 x 1080
Refresh Rate	60 Hz @ 1920 x 1080
Aspect ratio	16:9
Pixel pitch (HxV)(mm)	0.24795 x 0.24795
Contrast ratio (typical)	1000:1
Brightness (typical)	250nits
Viewing angle (typical) (HxV)	178°x178°
Backlight lamp life (to half brightness)	30,000 hours minimum
Color support	Up to 16.7 million colors with the use of FRC technology
Color gamut (typical)	NTSC 72%
Anti-glare	Yes
Response Time	14ms (Typical)
Default color temperature	Warm (6500K)

1. All specifications represent the typical specifications provided by HP's component manufacturers; actual performance may vary either higher or lower.



Technical Specifications – All-in-One Stand Specifications

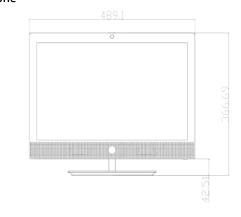
ALL-IN-ONE STAND SPECIFICATIONS



Height Adjustment (Landscape Mode) Height Adjustment (Portrait Mode) Tilt Angle Rotation (Swivel) Pivot

4.33 in / 110 n N/A -5° to +20° ±45° None







Technical Specifications – Graphics

GRAPHICS

Intel® UHD Graphics (integrated)		
Graphics Controller	Integrated	
DisplayPort™	Multimode capable; supports HDCP, Display Port Audio (2 streams), HBR2 link rates and Multi- Stream Technology for a maximum of 3 displays connected to any output controlled by Intel® Graphics	
HDMI	Supports HDMI 2.0a features Supports HDCP 2.2 Supports audio over HDMI	
VGA	VGA output	
USB-C™ DP Alt Mode	DisplayPort™ over the USB-C™ module	
Memory	The actual amount of maximum graphics memory can be >4GB. System memory is allocated for graphics as needed using Intel's Dynamic Video Memory Technology (DVMT), to provide an optimal balance between graphics and system memory use.	
Maximum Color Depth	up to 10 bits/color	
Graphics/Video API Support	HEVC 10b Enc/Dec HW VP9 10b Dec HW HDR Rec. 2020 DX12	
Max. Resolution (VGA)	2048 x 1536@60Hz	
Max. Resolution (HDMI)	4096 x 2160@60Hz	
Max. Resolution (DP)	4096 x 2160@60Hz	

AMD® Radeon™ RX550X 4 GB PCIe x16

Engine Clock	1183MHz
Memory Clock	6 Gbps
Memory Size(width)	4 GB(128-bit)
Memory Type	GDDR5
Max. Resolution(HDMI)	4096x2160 @ 60Hz
Max. Resolution(DP)	5120x2880 @ 60Hz
Multi Display Support	2 displays
HDCP Compliance	Yes
Rear I/O connectors(bracket)	HDMI, DP
Cooling(active/passive)	Active fan-sink (Active cooling with dynamic speed)
Total power consumption(W)	<50W
PCB form-factor with bracket	LP (low profile) PCB with FH/LP bracket

AMD® Radeon™ RX580 8GB GDDR5 Graphics Card

1266 MHz
4000 MHz
8 GB (256-bit)
256M x 32 GDDR5
4096x2160@60Hz



Technical Specifications – Graphics

Max. Resolution(DP)	5120x3200@60Hz	
Multi Display Support	4 displays	
HDCP Compliance	Yes	
Rear I/O connectors(bracket)	HDMI + DPx3	
Cooling(active/passive)	Active fan-sink (Active cooling with dynamic speed)	
Total power consumption(W)	<150W	
PCB form-factor with bracket	ATX (Full height) PCB with ATX dual slot bracket	

AMD® Radeon™ R7 430 2GB VGA+DP 64bit Graphics Card

Engine Clock	780 MHz
Memory Clock	1100 MHz
Memory Size(width)	2 GB(64-bit)
Memory Type	256M x 32 GDDR5
Max. Resolution(HDMI)	2048x1536
Max. Resolution(DP)	4096x2160@60Hz
Multi Display Support	2 displays
HDCP Compliance	Yes
Rear I/O connectors(bracket)	VGA+DP
Cooling(active/passive)	Active fan-sink (Active cooling with dynamic speed)
Total power consumption(W)	<50W
PCB form-factor with bracket	LP PCB with FH/LP bracket

AMD® Radeon™ R7 430 2GB GDDR5 2DP 64 bit Graphics Card

Engine Clock	780 MHz
Memory Clock	1100 MHz
Memory Size(width)	2 GB(64-bit)
Memory Type	256M x 32 GDDR5
Max. Resolution(DP)	4096x2160@60Hz
Multi Display Support	2 displays
HDCP Compliance	yes
Rear I/O connectors(bracket)	DPx2
Cooling(active/passive)	Active fan-sink (Active cooling with dynamic speed)
Total power consumption(W)	<50W
PCB form-factor with bracket	LP PCB with FH/LP bracket

AMD Radeon™ 530 with 2 GB GDDR5 Graphics Card

Memory	2 GB 64-bit wide frame buffer operating at 1125MHz.
Controller Clock Speed	AMD Radeon™ 530 GPU operating at 1024 MHz
Architecture	Hybrid Graphics AMD GPU uses Intel graphics controller for display control
Bus Connection	PCIE 3.0 x8
Graphics /API support	DIRECTX 12, Open GL 4.5, Open CL2.0, UVD
Display support	Same as for the Intel integrated graphics solution
Max. Resolution (HDMI)	4096 X 2160@60Hz



Technical Specifications – Graphics

 Max. Resolution (DP)
 4096 X 2160@60Hz

NVIDIA® GeForce® GT730 2GB DP DVI PCIe x8 Graphics Card

Engine Clock	902 MHz
Memory Clock	1250 MHz
Memory Size(width)	2 GB (64-bit)
Memory Type	256Mx32 GDDR5
Max. Resolution(DVI)	2560 x 1600 x 30 bpp @ 60Hz (Dual Link)
Max. Resolution(DP)	4096 x 2160 x 24 bpp @ 60 Hz (DP1.2)
Multi Display Support	Up to 2 displays
HDCP Compliance	Yes
Rear I/O connectors(bracket)	DL DVI-I + DP
Cooling(active/passive)	Active fan-sink (Active cooling with dynamic speed)
Total power consumption(W)	35 W
PCB form-factor with bracket	2-pin fan connector for fan sink power/speed control
Engine Clock	902 MHz

NVIDIA® GeForce® RTX 2060 6 GB Graphics Card

	-
Engine Clock	1680 MHz
Memory Clock	7000 MHz
Memory Size(width)	6 GB(192-bit)
Memory Type	256M x 32 GDDR6
Max. Resolution(DVI)	2560x1600@60Hz
Max. Resolution(HDMI)	4096x2160@60Hz
Max. Resolution(DP)	7680x4320@60Hz
Multi Display Support	3 displays
HDCP Compliance	Yes
Rear I/O connectors(bracket)	DVI+HDMI+DP
Cooling(active/passive)	Active fan-sink (Active cooling with dynamic speed)
Total power consumption(W)	<170W
PCB form-factor with bracket	ATX (Full height) PCB with ATX dual slot bracket

Technical Specifications – Storage

HARD DISK AND SOLID STATE STORAGE

500 GB 7200RPM 3.5in SATA HDD

Capacity	500 GB
Rotational Speed	7,200 rpm
Interface	SATA 6.0 Gb/s
Buffer Size	32 MB
Logical Blocks	976,773,168
Seek Time	11 ms (Average)
Height	1 in/2.54 cm
Width	Media diameter: 3.5 in/8.89 cm Physical size: 4 in/10.2 cm
Operating Temperature	41° to 131° F (5° to 55° C)

NOTE: For hard drives and solid state drives, GB = 1 billion bytes. TB = 1 trillion bytes. Actual formatted capacity is less. Up to 36 GB (for Windows 10) of system disk is reserved for the system recovery software.

1 TB 7200RPM 3.5in SATA HDD

Capacity	1 TB
Rotational Speed	7,200 rpm
Interface	SATA 6 Gb/s
Buffer Size	64 MB
Logical Blocks	1,953,525,168
Seek Time	11 ms (Average)
Height	1 in/2.54 cm
Width (nominal)	Media diameter: 3.5 in/8.89 cm Physical size: 4 in/10.2 cm
Operating Temperature	41° to 131° F (5° to 55° C)

NOTE: For hard drives and solid state drives, GB = 1 billion bytes. TB = 1 trillion bytes. Actual formatted capacity is less. Up to 36 GB (for Windows 10) of system disk is reserved for the system recovery software.

2 TB 7200RPM 3.5in SATA HDD

Capacity	2 TB
Rotational Speed	7,200 rpm
Interface	SATA 6 Gb/s
Buffer Size	64 MB
Logical Blocks	1,953,525,168
Seek Time	11 ms (Average)
Height	1.028 in/26.11 mm
Width (nominal)	4.0 in/101.6 mm
Operating Temperature	41° to 131° F (5° to 55° C)

NOTE: For hard drives and solid state drives, GB = 1 billion bytes. TB = 1 trillion bytes. Actual formatted capacity is less. Up to 36 GB (for Windows 10) of system disk is reserved for the system recovery software.



Technical Specifications – Storage

500 GB 7200RPM 2.5in SATA HDD

Capacity	500 GB
Rotational Speed	7,200 rpm
Interface	SATA 6 Gb/s
Buffer Size	32 MB
Logical Blocks	976,773,168
Seek Time	12 ms (Average)
Height	0.267 in/6.8 mm (nominal)
Width (nominal)	2.75 in/70 mm (nominal)
Operating Temperature	41° to 131° F (5° to 55° C)

NOTE: For hard drives and solid state drives, GB = 1 billion bytes. TB = 1 trillion bytes. Actual formatted capacity is less. Up to 36 GB (for Windows 10) of system disk is reserved for the system recovery software.

1 TB 7200RPM 2.5in SATA HDD

Capacity	1 TB
Rotational Speed	7,200 rpm
Interface	SATA 6 Gb/s
Buffer Size	32 MB
Logical Blocks	1,953,525,168
Seek Time	12 ms (Average)
Height	0.374 in/9.5 mm (nominal)
Width (nominal)	2.75 in/70 mm (nominal)
Operating Temperature	41° to 131° F (5° to 55° C)

NOTE: For hard drives and solid state drives, GB = 1 billion bytes. TB = 1 trillion bytes. Actual formatted capacity is less. Up to 36 GB (for Windows 10) of system disk is reserved for the system recovery software.

2 TB 5400RPM 2.5in SATA HDD

Capacity	2 TB
Rotational Speed	5,400 rpm
Interface	SATA 6 Gb/s
Buffer Size	128 MB
Logical Blocks	3,907,050,336
Seek Time	12 ms (Average)
Height	0.374 in/9.5 mm (nominal)
Width (nominal)	2.75 in/70 mm (nominal)
Operating Temperature	41° to 131° F (5° to 55° C)

NOTE: For hard drives and solid state drives, GB = 1 billion bytes. TB = 1 trillion bytes. Actual formatted capacity is less. Up to 36 GB (for Windows 10) of system disk is reserved for the system recovery software.

500 GB 7200RPM 2.5in Self Encrypted OPAL2 SATA HDD

Capacity



Technical Specifications – Storage

Architecture	Self-Encrypting (SED) Solid State Drive with SATA interface
Interface	SATA 6 Gb/s
Buffer Size	32 MB
Logical Blocks	976,773,168
Seek Time	12 ms (Average)
Height	0.267 in/6.8 mm (nominal)
Width	2.75 in/70 mm (nominal)
Operating Temperature	41° to 131° F (5° to 55° C)

NOTE: For hard drives and solid state drives, GB = 1 billion bytes. TB = 1 trillion bytes. Actual formatted capacity is less. Up to 36 GB (for Windows 10) of system disk is reserved for the system recovery software.

500 GB 7200RPM 2.5in Self Encrypted Federal Information Processing Standard SATA HDD

Capacity	500 GB
Architecture	Self-Encrypting (SED) Solid State Drive with SATA interface
Interface	SATA 6 Gb/s
Buffer Size	32 MB
Logical Blocks	976,773,168
Seek Time	12 ms (Average)
Height	0.267 in/6.8 mm (nominal)
Width	2.75 in/70 mm (nominal)
Operating Temperature	41° to 131° F (5° to 55° C)

NOTE: For hard drives and solid state drives, GB = 1 billion bytes. TB = 1 trillion bytes. Actual formatted capacity is less. Up to 36 GB (for Windows 10) of system disk is reserved for the system recovery software.



Technical Specifications – Storage

256 GB 2.5in SATA Three Layer Cell SSD

Drive Weight	<62g
Capacity	256 GB
Height	7mm
Length	100.45mm
Width	69.85mm
Interface	SATA 3.0 (6Gb/s)
Maximum Sequential Read	Up to 530MB/s
Maximum Sequential Write	Up to 450MB/s
Logical Blocks	500,118,192
Operating Temperature	0° to 70°C (32° to 158°F) [ambient temp]
Features	DIPM; TRIM

NOTE: For hard drives and solid state drives, GB = 1 billion bytes. TB = 1 trillion bytes. Actual formatted capacity is less. Up to 36 GB (for Windows 10) of system disk is reserved for the system recovery software.

512 GB 2.5in SATA Three Layer Cell SSD

Drive Weight	<50g
Capacity	512 GB
Height	7mm
Length	100.45mm
Width	69.85mm
Interface	SATA 3.0 (6Gb/s)
Maximum Sequential Read	Up to 530MB/s
Maximum Sequential Write	Up to 500MB/s
Logical Blocks	1,000,215,216
Operating Temperature	0° to 70°C (32° to 158°F) [ambient temp]
Features	DIPM; TRIM

NOTE: For hard drives and solid state drives, GB = 1 billion bytes. TB = 1 trillion bytes. Actual formatted capacity is less. Up to 36 GB (for Windows 10) of system disk is reserved for the system recovery software.

256 GB 2.5in SATA Self Encrypted OPAL2 Three Layer Cell SSD

<50g
256 GB
7mm
100.45mm
69.85mm
SATA 3.0 (6Gb/s)
Up to 530MB/s
Up to 500MB/s
500,118,192
0° to 70°C (32° to 158°F) [ambient temp]
DIPM; TRIM; TCG-OPAL2.0 security



Technical Specifications – Storage

NOTE: For hard drives and solid state drives, GB = 1 billion bytes. TB = 1 trillion bytes. Actual formatted capacity is less. Up to 36 GB (for Windows 10) of system disk is reserved for the system recovery software.

512 GB 2.5in SATA Self Encrypted OPAL2 Three Layer Cell SSD

Drive Weight	<50g
Capacity	512 GB
Height	7mm
Length	100.45mm
Width	69.85mm
Interface	SATA 3.0 (6Gb/s)
Maximum Sequential Read	Up to 530MB/s
Maximum Sequential Write	Up to 500MB/s
Logical Blocks	1,000,215,216
Operating Temperature	0° to 70°C (32° to 158°F) [ambient temp]
Features	DIPM; TRIM; TCG-OPAL2.0 security

NOTE: For hard drives and solid state drives, GB = 1 billion bytes. TB = 1 trillion bytes. Actual formatted capacity is less. Up to 36 GB (for Windows 10) of system disk is reserved for the system recovery software.

256 GB 2.5in SATA Self Encrypted Federal Information Processing Standard SSD

Drive Weight	<40g
Capacity	256 GB
Height	7mm
Length	100.45mm
Width	69.85mm
Interface	SATA 3.0 (6Gb/s)
Maximum Sequential Read	Up to 530MB/s
Maximum Sequential Write	Up to 500MB/s
Logical Blocks	500,118,192
Operating Temperature	0° to 70°C (32° to 158°F) [ambient temp]
Features	DIPM; TRIM; FIPS 140-2 security

NOTE: For hard drives and solid state drives, GB = 1 billion bytes. TB = 1 trillion bytes. Actual formatted capacity is less. Up to 36 GB (for Windows 10) of system disk is reserved for the system recovery software.

512 GB 2.5in SATA Self Encrypted Federal Information Processing Standard SSD

Drive Weight	<45g
Capacity	512 GB
Height	7mm
Length	100.45mm
Width	69.85mm
Interface	SATA 3.0 (6Gb/s)
Maximum Sequential Read	Up to 530MB/s
Maximum Sequential Write	Up to 500MB/s



Technical Specifications – Storage

Logical Blocks	1,000,215,216
Operating Temperature	0° to 70°C (32° to 158°F) [ambient temp]
Features	DIPM; TRIM; FIPS 140-2 security

NOTE: For hard drives and solid state drives, GB = 1 billion bytes. TB = 1 trillion bytes. Actual formatted capacity is less. Up to 36 GB (for Windows 10) of system disk is reserved for the system recovery software.

256 GB M.2 2280 PCIe NVMe SSD

Drive Weight	< 10g
Capacity	256 GB
Height	2.38mm
Length	80mm
Width	22mm
Interface	PCIE Gen3
Maximum Sequential Read	Up to 1600MB/s
Maximum Sequential Write	Up to 780MB/s
Logical Blocks	500,118,192
Operating Temperature	0° to 70°C (32° to 158°F) [ambient temp]
Features	APST; ASPM L1.2; NVME spec 1.2

NOTE: For hard drives and solid state drives, GB = 1 billion bytes. TB = 1 trillion bytes. Actual formatted capacity is less. Up to 36 GB (for Windows 10) of system disk is reserved for the system recovery software.

512 GB M.2 2280 PCIe NVMe SSD

Drive Weight	< 10g
Capacity	512 GB
Height	2.38mm
Length	80mm
Width	22mm
Interface	PCIE Gen3
Maximum Sequential Read	Up to 1600MB/s
Maximum Sequential Write	Up to 860MB/s
Logical Blocks	1,000,215,216
Operating Temperature	0° to 70°C (32° to 158°F) [ambient temp]
Features	APST; ASPM L1.2; NVME spec 1.2

NOTE: For hard drives and solid state drives, GB = 1 billion bytes. TB = 1 trillion bytes. Actual formatted capacity is less. Up to 36 GB (for Windows 10) of system disk is reserved for the system recovery software.

128 GB M.2 2280 PCIe NVMe Three Layer Cell SSD

Drive Weight	< 10g
Capacity	128 GB
Height	2.38mm
Length	80mm
Width	22mm



Technical Specifications – Storage

Interface	PCIE Gen3x4
Maximum Sequential Read	Up to 2800MB/s
Maximum Sequential Write	Up to 600MB/s
Logical Blocks	250,069,680
Operating Temperature	0° to 70°C (32° to 158°F) [ambient temp]
Features	APST; ASPM L1.2; NVME spec 1.2

NOTE: For hard drives and solid state drives, GB = 1 billion bytes. TB = 1 trillion bytes. Actual formatted capacity is less. Up to 36 GB (for Windows 10) of system disk is reserved for the system recovery software.

256 GB M.2 2280 PCIe NVMe Three Layer Cell SSD

Drive Weight	< 10g
Capacity	256GB
Height	2.38mm
Length	80mm
Width	22mm
Interface	PCIE Gen3x4
Maximum Sequential Read	Up to 2700MB/s
Maximum Sequential Write	Up to 1000MB/s
Logical Blocks	500,118,192
Operating Temperature	0° to 70°C (32° to 158°F) [ambient temp]
Features	APST; ASPM L1.2; NVME spec 1.2

NOTE: For hard drives and solid state drives, GB = 1 billion bytes. TB = 1 trillion bytes. Actual formatted capacity is less. Up to 36 GB (for Windows 10) of system disk is reserved for the system recovery software.

512 GB M.2 2280 PCIe NVMe Three Layer Cell SSD

< 10g
512 GB
2.38mm
80mm
22mm
PCIE Gen3x4
Up to 2900MB/s
Up to 1100MB/s
1,000,215,216
0° to 70°C (32° to 158°F) [ambient temp]
APST; ASPM L1.2; NVME spec 1.2

NOTE: For hard drives and solid state drives, GB = 1 billion bytes. TB = 1 trillion bytes. Actual formatted capacity is less. Up to 36 GB (for Windows 10) of system disk is reserved for the system recovery software.

1 TB M.2 2280 PCIe NVMe Three Layer Cell SSD

Drive Weight	< 10g
Capacity	1 TB



Technical Specifications – Storage

Height	2.38mm
Length	80mm
Width	22mm
Interface	PCIE Gen3x4
Maximum Sequential Read	Up to 3480MB/s
Maximum Sequential Write	Up to 3037MB/s
Logical Blocks	2,000,409,264
Operating Temperature	0° to 70°C (32° to 158°F) [ambient temp]
Features	TRIM; ASPM L1.2

NOTE: For hard drives and solid state drives, GB = 1 billion bytes. TB = 1 trillion bytes. Actual formatted capacity is less. Up to 36 GB (for Windows 10) of system disk is reserved for the system recovery software.

256 GB M.2 2280 PCIe NVMe Self Encrypted OPAL2 Three Layer Cell SSD

Drive Weight	< 10g
Capacity	256 GB
Height	2.38mm
Length	80mm
Width	22mm
Interface	PCIE Gen3x4
Maximum Sequential Read	Up to 2700MB/s
Maximum Sequential Write	Up to 1000MB/s
Logical Blocks	500,118,192
Operating Temperature	0° to 70°C (32° to 158°F) [ambient temp]
Features	APST; ASPM L1.2; NVME spec 1.2; TCG-OPAL2 security

NOTE: For hard drives and solid state drives, GB = 1 billion bytes. TB = 1 trillion bytes. Actual formatted capacity is less. Up to 36 GB (for Windows 10) of system disk is reserved for the system recovery software.

512 GB M.2 2280 PCIe NVMe Self Encrypted OPAL2 Three Layer Cell SSD

Drive Weight	< 10g
Capacity	512 GB
Height	2.38mm
Length	80mm
Width	22mm
Interface	PCIE Gen3x4
Maximum Sequential Read	Up to 2900MB/s
Maximum Sequential Write	Up to 1100MB/s
Logical Blocks	1,000,215,216
Operating Temperature	0° to 70°C (32° to 158°F) [ambient temp]
Features	APST; ASPM L1.2; NVME spec 1.2; TCG-OPAL2 security

NOTE: For hard drives and solid state drives, GB = 1 billion bytes. TB = 1 trillion bytes. Actual formatted capacity is less. Up to 36 GB (for Windows 10) of system disk is reserved for the system recovery software.



Technical Specifications – Storage

HP 9.5mm Slim DVD-ROM Drive

	-
Height	9.5 mm height
Orientation	Either horizontal or vertical
Interface type	SATA/ATAPI
Dimensions (W x H x D)	5.04 x 0.37 x 5.0 in (128 x 9.5 x 127 mm) without bezel
Weight (max)	Up to 0.31 lb (140g) without bezel
Read Speeds	DVD+R/-R/+RW/
	-RW/+R DL /-R DL Up to 8X
	DVD-ROM Up to 8X
	CD-ROM, CD-R Up to 24X
	CD-RW Up to 24X
Access time	
(typical reads, including	Random: DVD-ROM: 170 ms (typical), CD-ROM: 170 ms (typical)
settling)	Full stroke: DVD-ROM: 320 ms (typical), CD-ROM: 320 ms (typical)
Power	Source Slimline SATA DC power receptacle
	DC Power Requirement 5 VDC ± 5%-100 mV ripple p-p
	DC Current 5 VDC (< 1000 mA typical, 1600 mA maximum)
Environmental conditions	Temperature 41° to 122° F (5° to 50° C)
(operating - non-condensing)	Relative Humidity 10% to 80%
	Maximum Wet Bulb Temperature 84° F (29° C)

HP 9.5mm Slim DVD Writer Drive

AP 9.5mm Sum DVD Writer Drive			
Height	9.5 mm height		
Orientation	Either horizontal or vertical		
Interface type	SATA/ATAPI		
Disc recording capacity	Up to 8.5 GB DL or 4.7 GB standard		
Dimensions (W x H x D)	5.04 x 0.37 x 5.0 in (128 x 9.5 x 127 mm) without bezel		
Weight (max)	0.31 lb (140 g)		
Write Speeds	DVD-R DL - Up to 6X DVD+R - Up to 8X DVD+RW - Up to 8X DVD+R DL - Up to 6X DVD-R - Up to 6X DVD-RW - Up to 6X CD-R - Up to 24X CD-RW - Up to 10X		
Read Speeds	DVD-RW, DVD+RW - Up to 8X DVD-R DL, DVD+R DL - Up to 8X DVD+R, DVD-R - Up to 8X DVD-ROM DL, DVD-ROM - Up to 8X CD-ROM, CD-R - Up to 24X CD-RW - Up to 24X		
Access time (typical reads, including settling) Power	Random DVD-ROM: 170 ms (typical), CD-ROM: 170 ms (typical) Full Stroke DVD-ROM: 320 ms (typical), CD-ROM: 320 ms (typical) Stop Time 6 seconds (typical) Source Slimline SATA DC power receptacle DC Power Requirement 5 VDC ± 5%-100 mV ripple p-p DC Current 5 VDC (< 1000 mA typical, 1600 mA maximum)		



Technical Specifications – Storage

Environmental conditions	Temperature 41° to 122° F (5° to 50° C)
(operating - non-condensing)	Relative Humidity 10% to 80%
	Maximum Wet Bulb Temperature 84° F (29° C)

HP 9.5mm Slim Blu-Ray Writer Drive

nr 9.5mm Stim Dlu-Ray with			
Height	9.5 mm height		
Orientation	Either horizontal or vertical		
Interface type	SATA/ATAPI		
Disc recording capacity	Up to 128 GB QL, 100 GB TL, 50 GB DL or 25 GB standard SL		
Dimensions (W x H x D)	5.04 x 0.37 x 5.0 in (128 x 9.5 x 127 mm) without bezel		
Weight (max)	0.29 lb (132 g)		
Write Speeds	BD-R SL/DL Up to 6X BD-R TL/QL Up to 4X BD-RE Up to 2X DVD-R Up to 8X DVD-RW Up to 6X DVD+R Up to 8X DVD+RW Up to 8X DVD-RAM Up to 5X CD-R Up to 24X CD-RW Up to 10X		
Read Speeds	BD-ROM Up to 6X BD-R Up to 6X BD-RE SL/DL Up to 6X BD-RE TL Up to 4X DVD-ROM Up to 8X DVD-R Up to 8X DVD-RW Up to 8X DVD+R Up to 8X DVD+RW Up to 8X BDMV (AACS Compliant Disc) Up to 6x/2x (Read/Play) DVD-RAM Up to 5x DVD-Video (CSS Compliant Disc) Up to 8x/4x (Read/Play) CD-R/RW/ROM Up to 24x CD-DA (DAE) Up to 24X/10X (Read/Play)		
Access time (typical reads, including settling)	Random BD-ROM: 205 ms (typical), DVD-ROM: 185 ms (typical), CD-ROM: 165 ms (typical) Full Stroke BD-ROM: 350 ms (typical), DVD-ROM: 345 ms (typical), CD-ROM: 340 ms (typical)		
Power	Source Slimline SATA DC power receptacle DC Power Requirement 5 VDC ± 5%-100 mV ripple p-p DC Current 5 VDC -1200 mA typical, 2000 mA maximum		
Environmental conditions (operating - non-condensing)	Temperature 41° to 122° F (5° to 50° C) Relative Humidity 10% to 80% Maximum Wet Bulb Temperature 84° F (29° C)		



NETWORKING AND COMMUNICATIONS

Intel® I219-LM Gigabit Net	work Connection (standard)
Connector	RJ-45
System Interface	PCI (Intel proprietary) + SMBus
Data rates supported	10 Mbit/s operation (10BASE-T; IEEE 802.3i; IEEE 802.3 clauses 13-14)
	100 Mbit/s operation (100BASE-TX; IEEE 802.3u; IEEE 802.3 clauses 21-30)
	1000 Mbit/s operation (1000BASE-T; IEEE 802.3ab; IEEE 802.3 clauses 40)
	Auto-Negotiation (Automatic Speed Selection)
	Full Duplex Operation at all Speeds, Half Duplex operation at 10 and 100 Mbit/s
IEEE Compliance	IEEE 802.1p QoS (Quality of Service) Support
	IEEE 802.1q VLAN support
	IEEE 802.3x Flow Control (IEEE 802.3 clauses 31-32; configurable)
	IEEE 802.3az EEE (Energy Efficient Ethernet)
Performance	TCP/IP/UDP Checksum Offload (configurable)
	Protocol Offload (ARP & NS)
	Large send offload and Giant send offload
	Receiving Side Scaling
	Jumbo Frame 9K
Power consumption	Cable Disconnection: 25mW
	100Mbps Full Run: 450mW
	1000bp Full Run: 1000mW
	WoL Enable(S3/S4/S5): 50mW
	WoL Disable(S3/S4/S5): 25mW
Power	ACPI compliant – multiple power modes
Management	Situation-sensitive features reduce power consumption
	Advanced link down power saving for reducing link down power consumption
Management Interface	Auto MDI/MDIX Crossover cable detection
IT Manageability	Wake-on-LAN from standby and hibernation (Magic Packet and Microsoft Wake-Up Frame);
	Wake-on-LAN from off (Magic Packet only)
	PXE 2.1 Remote Boot
	Statistics Gathering (SNMP MIB II, Ethernet-like MIB, Ethernet MIB (802.3x, clause 30))
	Comprehensive diagnostic and configuration software suite
	Virtual Cable Doctor for Ethernet cable status
Security & Manageability	Intel [®] vPro™ support with appropriate Intel [®] chipset components

Intel® I210-T1 PCIe x1 Gigabit Network Interface Card (optional) Connector RJ-45 **System Interface** PCI (Intel proprietary) + SMBus 10 Mbit/s operation (10BASE-T; IEEE 802.3i; IEEE 802.3 clauses 13-14) **Data rates supported** 100 Mbit/s operation (100BASE-TX; IEEE 802.3u; IEEE 802.3 clauses 21-30) 1000 Mbit/s operation (1000BASE-T; IEEE 802.3ab; IEEE 802.3 clauses 40) Auto-Negotiation (Automatic Speed Selection) Full Duplex Operation at all Speeds, Half Duplex operation at 10 and 100 Mbit/s **IEEE Compliance** IEEE 802.1p QoS (Quality of Service) Support IEEE 802.1g VLAN support IEEE 802.3x Flow Control (IEEE 802.3 clauses 31-32; configurable) IEEE 802.3az EEE (Energy Efficient Ethernet) TCP/IP/UDP Checksum Offload (configurable) Performance Protocol Offload (ARP & NS) Large send offload and Giant send offload **Receiving Side Scaling** Jumbo Frame 9K



Power consumption	Cable Disconnetion: 25mW
	100Mbps Full Run: 450mW
	1000bp Full Run: 1000mW
	WoL Enable(S3/S4/S5): 50mW
	WoL Disable(S3/S4/S5): 25mW
Power	ACPI compliant – multiple power modes
Management	Situation-sensitive features reduce power consumption
	Advanced link down power saving for reducing link down power consumption
Management Interface	Auto MDI/MDIX Crossover cable detection
IT Manageability	Wake-on-LAN from standby and hibernation (Magic Packet and Microsoft Wake-Up Frame);
	Wake-on-LAN from off (Magic Packet only)
	PXE 2.1 Remote Boot
	Statistics Gathering (SNMP MIB II, Ethernet-like MIB, Ethernet MIB (802.3x, clause 30))
	Comprehensive diagnostic and configuration software suite
	Virtual Cable Doctor for Ethernet cable status
Security & Manageability	Intel [®] vPro [™] support with appropriate Intel [®] chipset components

Intel® 9560 802.11ac 2x2 with Bluetooth® M.2 Combo Card vPro™		
Wireless LAN Standards	IEEE 802.11a	
	IEEE 802.11b	
	IEEE 802.11g	
	IEEE 802.11n	
	IEEE 802.11ac	
Interoperability	Wi-Fi certified	
Frequency Band	802.11b/g/n	
	• 2.402 – 2.482 GHz	
	802.11a/n	
	• 4.9 – 4.95 GHz (Japan)	
	• 5.15 – 5.25 GHz	
	• 5.25 – 5.35 GHz	
	• 5.47 – 5.725 GHz	
	• 5.825 – 5.850 GHz	
Data Rates	• 802.11b: 1, 2, 5.5, 11 Mbps	
	• 802.11g: 6, 9, 12, 18, 24, 36, 48, 54 Mbps	
	• 802.11a: 6, 9, 12, 18, 24, 36, 48, 54 Mbps	
	• 802.11n: MCS 0 ~ MCS 15, (20MHz, and 40MHz)	
	• 802.11ac : MCS0 ~ MCS9, (1SS, and 2SS) (20MHz, 40MHz, ,80MHz & 160MHz)	
Modulation	Direct Sequence Spread Spectrum	
	BPSK, QPSK, CCK, 16-QAM, 64-QAM, 256-QAM	
Security	 IEEE and WiFi compliant 64 / 128 bit WEP encryption for a/b/g mode only 	
	AES-CCMP: 128 bit in hardware	
	802.1x authentication	
	 WPA, WPA2: 802.1x. WPA-PSK, WPA2-PSK, TKIP, and AES. 	
	WPA2 certification	
	• IEEE 802.11i	
	 Cisco Certified Extensions, all versions through CCX4 and CCX Lite 	
	• WAPI	
Network Architecture	Ad-hoc (Peer to Peer)	
Models	Infrastructure (Access Point Required)	
Roaming	IEEE 802.11 compliant roaming between access points	
Output Power	• 802.11b : +18.5dBm minimum	
	• 802.11g : +17.5dBm minimum	
	• 802.11a : +18.5dBm minimum	
	• 802.11n HT20(2.4GHz) : +15.5dBm minimum	

Not all configuration components are available in all regions/countries. c06336904 – DA-16477 – Worldwide — Version 6 — August 19, 2019

		•	
	-	.4GHz) : +14.5dBm minimum	
	• 802.11n HT20(5GHz) : +15.5dBm minimum		
	-	GHz): +14.5dBm minimum	
	 802.11ac VHT80(5GHz) : +11.5dBm minimum 802.11ac VHT160(5GHz) : +11.5dBm minimum 		
Power Consumption	Transmit mode a	-	
	Receive mode 1.	-	
		180 mW (WLAN Associated)	
		V (WLAN unassociated)	
	Connected Stand	-	
	Radio disabled 8	smw	
Power Management		ess compliant power management	
		power saving mode	
Receiver Sensitivity		-93.5dBm maximum	
		: -84dBm maximum	
		5 : -86dBm maximum	
		os : -72dBm maximum	
	-	-67dBm maximum	
	,	-64dBm maximum	
	-	-84dBm maximum	
	-	-59dBm maximum	
Antenna type	High efficiency antenna with spatial diversity, mounted in the display enclosure		
	Two embedded di	ual band 2.4/5 GHz antennas are provided to the card to support WLAN	
		tions and Bluetooth communications	
Form Factor	PCI-Express M.2 M		
Dimensions	Type 2230 : 2.3 x 22.0 x 30.0 mm		
Weight	Type 2230 : 2.3 x 22.0 x 50.0 mm		
Operating Voltage	3.3v +/- 9%		
Temperature	Operating	14° to 158° F (–10° to 70° C)	
	Non-operating	-40° to 176° F (-40° to 80° C)	
Humidity	Operating	10% to 90% (non-condensing)	
namaty	Non-operating	5% to 95% (non-condensing)	
Altitude	Operating	0 to 10,000 ft (3,048 m)	
Attract	Non-operating	0 to 50,000 ft (15,240 m)	
LED Activity		o OFF; LED White – Radio ON	
HP Integrated Module with Blu			
Bluetooth [®] Specification	4.0/4.1/4.2/5.0 Co		
Frequency Band	2402 to 2480 MHz		
Number of Available Channels	Legacy : 0~79 (1 M	Hz/(H)	
	BLE : 0~39 (2 MHz/		
Data Rates and Throughput		ta rate; throughput up to 2.17 Mbps	
	BLE : 1 Mbps data rate; throughput up to 0.2 Mbps		
	· · · · · · · · · · · · · · · · · · ·	bus Connection Oriented links up to 3, 64 kbps, voice channels	
		ious Connection Less links 2178.1 kbps/177.1 kbps asymmetric (3-DH5) or	
	864 kbps symmetr		
Transmit Power	The Bluetooth® component shall operate as a Class II Bluetooth® device with a maximum		
I I AIISIIIIL FUWCI		+4 dBm for BR and EDR.	
		TH UDITI OF AILU EUK.	
	Peak (Tx) 330 mW		
Power Consumption			
Power Consumption	Peak (Rx) 230 mW Selective Suspend	17	

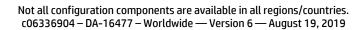


Bluetooth® Software Supported Link Topology	Microsoft Windows Bluetooth® Software
Power Management	Microsoft Windows ACPI, and USB Bus Support
Certifications	FCC (47 CFR) Part 15C, Section 15.247 & 15.249
	ETS 300 328, ETS 300 826
	Low Voltage Directive IEC950
	UL, CSA, and CE Mark
Bluetooth Profiles Supported	BT4.1-ESR 5/6/7 Compliance
	LE Link Layer Ping
	LE Dual Mode
	LE Link Layer
	LE Low Duty Cycle Directed Advertising
	LE L2CAP Connection Oriented Channels
	Train Nudging & Interlaced Scan
	BT4.2 ESR08 Compliance
	LE Secure Connection- Basic/Full
	LE Privacy 1.2 –Link Layer Privacy
	LE Privacy 1.2 –Extended Scanner Filter Policies
	LE Data Packet Length Extension
	FAX Profile (FAX)
	Basic Imaging Profile (BIP)2
	Headset Profile (HSP)
	Hands Free Profile (HFP)
	Advanced Audio Distribution Profile (A2DP)
Security & Manageability	Intel® vPro™ support with appropriate Intel® chipset components

Intel® 9560 802.11ac 2x2 with Bluetooth® M.2 Combo Card non-vPro™		
Wireless LAN Standards	IEEE 802.11a	
	IEEE 802.11b	
	IEEE 802.11g	
	IEEE 802.11n	
	IEEE 802.11ac	
Interoperability	Wi-Fi certified	
Frequency Band	802.11b/g/n	
	• 2.402 – 2.482 GHz	
	802.11a/n	
	• 4.9 – 4.95 GHz (Japan)	
	• 5.15 – 5.25 GHz	
	• 5.25 – 5.35 GHz	
	• 5.47 – 5.725 GHz	
	• 5.825 – 5.850 GHz	
Data Rates	• 802.11b: 1, 2, 5.5, 11 Mbps	
	• 802.11g: 6, 9, 12, 18, 24, 36, 48, 54 Mbps	
	• 802.11a: 6, 9, 12, 18, 24, 36, 48, 54 Mbps	
	 802.11n: MCS 0 ~ MCS 15, (20MHz, and 40MHz) 	
	• 802.11ac : MCS0 ~ MCS9, (1SS, and 2SS) (20MHz, 40MHz, , 80MHz & 160MHz)	
Modulation	Direct Sequence Spread Spectrum	
	BPSK, QPSK, CCK, 16-QAM, 64-QAM, 256-QAM	
Security	• IEEE and WiFi compliant 64 / 128 bit WEP encryption for a/b/g mode only	
-	• AES-CCMP: 128 bit in hardware	
	• 802.1x authentication	
	• WPA, WPA2: 802.1x. WPA-PSK, WPA2-PSK, TKIP, and AES.	
	WPA2 certification	



	• IEEE 802.11i			
	Cisco Certified Extensions, all versions through CCX4 and CCX Lite			
		• WAPI		
Network Architecture		Ad-hoc (Peer to Peer)		
Models	-	cess Point Required)		
Roaming		liant roaming between access points		
Output Power		• 802.11b : +18.5dBm minimum		
		• 802.11g : +17.5dBm minimum		
	• 802.11a : +18.50			
	• 802.11n HT20(2	.4GHz) : +15.5dBm minimum		
	• 802.11n HT40(2	.4GHz) : +14.5dBm minimum		
	• 802.11n HT20(5	GHz) : +15.5dBm minimum		
		GHz) : +14.5dBm minimum		
)(5GHz) : +11.5dBm minimum		
	• 802.11ac VHT16	iO(5GHz) : +11.5dBm minimum		
Power Consumption	 Transmit mode2 			
	Receive mode			
		180 mW (WLAN Associated)		
		V (WLAN unassociated)		
	Connected Stand			
	Radio disabled 8			
Power Management		ess compliant power management		
Dessiver Considivity		power saving mode		
Receiver Sensitivity		-93.5dBm maximum : -84dBm maximum		
		802.11a/g, 6Mbps : -86dBm maximum 802.11a/g, 54Mbps : -72dBm maximum		
		802.11n, MCS07 : -67dBm maximum		
		802.11n, MCS15 : -64dBm maximum		
		-84dBm maximum		
		-59dBm maximum		
Antenna type		tenna with spatial diversity, mounted in the display enclosure		
	5 5			
	Two embedded du	Two embedded dual band 2.4/5 GHz antennas are provided to the card to support WLAN		
	MIMO communica	MIMO communications and Bluetooth communications		
Form Factor	PCI-Express M.2 M	PCI-Express M.2 MiniCard		
Dimensions	Type 2230: 2.3 x 2	Type 2230: 2.3 x 22.0 x 30.0 mm		
Weight	Type 2230: 2.8g			
Operating Voltage	3.3v +/- 9%			
Temperature	Operating	14° to 158° F (–10° to 70° C)		
	Non-operating	-40° to 176° F (-40° to 80° C)		
Humidity	Operating	10% to 90% (non-condensing)		
	Non-operating	5% to 95% (non-condensing)		
Altitude	Operating	0 to 10,000 ft (3,048 m)		
	Non-operating	0 to 50,000 ft (15,240 m)		
LED Activity		io OFF; LED White – Radio ON		
HP Integrated Module with Blue	etooth [®] 4.0/4.1/4.2/	5.0 Wireless Technology		
Bluetooth [®] Specification	4.0/4.1/4.2/5.0 Co	mpliant		
Frequency Band	2402 to 2480 MHz			
Number of Available Channels	Legacy : 0~79 (1 M	Hz/CH)		
	BLE : 0~39 (2 MHz/			
Data Rates and Throughput		ta rate; throughput up to 2.17 Mbps		
		ate; throughput up to 0.2 Mbps		
	Legacy : Synchronous Connection Oriented links up to 3, 64 kbps, voice channels			
	Legacy: Synchrono	3 3 3 3 3 3 3 3 3 3		



	Legacy : Asynchronous Connection Less links 2178.1 kbps/177.1 kbps asymmetric (3-DH5)	
	or 864 kbps symmetric (3-EV5)	
Transmit Power	The Bluetooth® component shall operate as a Class II Bluetooth® device with a maximum transmit power of +4 dBm for BR and EDR.	
Power Consumption	Peak (Tx) 330 mW	
	Peak (Rx) 230 mW	
	Selective Suspend 17 mW	
Bluetooth® Software Supported Link Topology	Microsoft Windows Bluetooth® Software	
Power Management	Microsoft Windows ACPI, and USB Bus Support	
Certifications	FCC (47 CFR) Part 15C, Section 15.247 & 15.249	
	ETS 300 328, ETS 300 826	
	Low Voltage Directive IEC950	
	UL, CSA, and CE Mark	
Bluetooth Profiles Supported	BT4.1-ESR 5/6/7 Compliance	
	LE Link Layer Ping	
	LE Dual Mode	
	LE Link Layer	
	LE Low Duty Cycle Directed Advertising	
	LE L2CAP Connection Oriented Channels	
	Train Nudging & Interlaced Scan	
	BT4.2 ESR08 Compliance	
	LE Secure Connection- Basic/Full	
	LE Privacy 1.2 –Link Layer Privacy	
	LE Privacy 1.2 – Extended Scanner Filter Policies	
	LE Data Packet Length Extension	
	FAX Profile (FAX)	
	Basic Imaging Profile (BIP)2	
	Headset Profile (HSP)	
	Hands Free Profile (HFP)	
	Advanced Audio Distribution Profile (A2DP)	

Realtek RTL8822BE 802.11ac 2x2 with Bluetooth® M.2 Combo Card		
Wireless LAN Standards	IEEE 802.11a	
	IEEE 802.11b	
	IEEE 802.11g	
	IEEE 802.11n	
	IEEE 802.11ac	
Interoperability	Wi-Fi certified	
Frequency Band	802.11b/g/n	
	• 2.402 – 2.482 GHz	
	802.11a/n	
	• 4.9 – 4.95 GHz (Japan)	
	• 5.15 – 5.25 GHz	
	• 5.25 – 5.35 GHz	
	• 5.47 – 5.725 GHz	
	• 5.825 – 5.850 GHz	
Data Rates	• 802.11b: 1, 2, 5.5, 11 Mbps	
	• 802.11g: 6, 9, 12, 18, 24, 36, 48, 54 Mbps	
	• 802.11a: 6, 9, 12, 18, 24, 36, 48, 54 Mbps	
	• 802.11n: MCS 0 ~ MCS 15, (20MHz, and 40MHz)	
	• 802.11ac : MCS0 ~ MCS9, (1SS, and 2SS) (20MHz, 40MHz & 80MHz)	
Modulation	Direct Sequence Spread Spectrum	
	BPSK, QPSK, CCK, 16-QAM, 64-QAM, 256-QAM	



Convitu	a IEEE and WIEI compliant 64 / 120 bit WED answertian faw all / a words and		
Security	 IEEE and WiFi compliant 64 / 128 bit WEP encryption for a/b/g mode only AES-CCMP: 128 bit in hardware 		
	• 802.1x authentication		
	 WPA, WPA2: 802.1x. WPA-PSK, WPA2-PSK, TKIP, and AES. WPA2 certification 		
	• IEEE 802.11i		
	 Cisco Certified Extensions, all versions through CCX4 and CCX Lite WAPI 		
Network Architecture	Ad-hoc (Peer to Peer)		
Models	Infrastructure (Access Point Required)		
Roaming	IEEE 802.11 compliant roaming between access points		
Output Power	• 802.11b : +18.5dBm minimum		
output rower	• 802.11g : +17.5dBm minimum		
	• 802.11a : +18.5dBm minimum		
	• 802.11n HT20(2.4GHz) : +15.5dBm minimum		
	• 802.11n HT40(2.4GHz) : +14.5dBm minimum		
	• 802.11n HT20(5GHz) : +15.5dBm minimum		
	• 802.11n HT40(5GHz) : +14.5dBm minimum		
	• 802.11ac VHT80(5GHz) : +11.5dBm minimum		
	• 802.11ac VHT160(5GHz) : +11.5dBm minimum		
Power Consumption	• Transmit mode2.0 W		
• • • •	Receive mode 1.6 W		
	Idle mode (PSP) 180 mW (WLAN Associated)		
	Idle mode 50 mW (WLAN unassociated)		
	Connected Standby 10mW		
	• Radio disabled 8 mW		
Power Management	ACPI and PCI Express compliant power management		
_	802.11 compliant power saving mode		
Receiver Sensitivity	802.11b, 1Mbps : -93.5dBm maximum		
	802.11b, 11Mbps : -84dBm maximum		
	802.11a/g, 6Mbps : -86dBm maximum		
	802.11a/g, 54Mbps : -72dBm maximum		
	802.11n, MCS07 : -67dBm maximum		
	802.11n, MCS15 : -64dBm maximum		
	802.11ac, MCS0 : -84dBm maximum		
-	802.11ac, MCS9 : -59dBm maximum		
Antenna type	High efficiency antenna with spatial diversity, mounted in the display enclosure		
	Two embedded dual band 2.4/5 GHz antennas are provided to the card to support WLAN		
Farme Faratan	MIMO communications and Bluetooth communications		
Form Factor	PCI-Express M.2 MiniCard		
Dimensions	Type 2230: 2.3 x 22.0 x 30.0 mm		
Weight	Type 2230: 2.8g		
Operating Voltage	3.3v +/- 9%		
Temperature	Operating 14° to 158° F (-10° to 70° C)		
uumiditu	Non-operating -40° to 176° F (-40° to 80° C)		
Humidity	Operating 10% to 90% (non-condensing)		
	Non-operating 5% to 95% (non-condensing)		
Altitude	Operating 0 to 10,000 ft (3,048 m)		
	Non-operating 0 to 50,000 ft (15,240 m)		
LED Activity	LED Amber – Radio OFF; LED White – Radio ON		
	Bluetooth 4.0/4.1/4.2 Wireless Technology		
Bluetooth [®] Specification	4.0/4.1/4.2 Compliant		
Frequency Band	2402 to 2480 MHz		
	- I		



Number of Available Channels	Legacy : 0~79 (1 MHz/CH) BLE : 0~39 (2 MHz/CH)	
Data Rates and Throughput	Legacy : 3 Mbps data rate; throughput up to 2.17 Mbps	
	BLE : 1 Mbps data rate; throughput up to 0.2 Mbps	
	Legacy : Synchronous Connection Oriented links up to 3, 64 kbps, voice channels. Legacy : Asynchronous Connection Less links 2178.1 kbps/177.1 kbps asymmetric (3-DH5) or 864 kbps symmetric (3-EV5)	
Transmit Power	The Bluetooth component shall operate as a Class II Bluetooth device with a maximum transmit power of + 4 dBm for BR and EDR.	
Power Consumption	Peak (Tx) 330 mW Peak (Rx) 230 mW Selective Suspend 17 mW	
Electrical Interface	USB 2.0 compliant	
Bluetooth [®] Software Supported Link Topology	Microsoft Windows Bluetooth® Software	
Power Management	Microsoft Windows ACPI, and USB Bus Support	
Certifications	FCC (47 CFR) Part 15C, Section 15.247 & 15.249 ETS 300 328, ETS 300 826 Low Voltage Directive IEC950 UL, CSA, and CE Mark	
Bluetooth Profiles Supported	BT4.1-ESR 5/6/7 Compliance LE Link Layer Ping LE Dual Mode LE Link Layer LE Low Duty Cycle Directed Advertising LE L2CAP Connection Oriented Channels Train Nudging & Interlaced Scan BT4.2 ESR08 Compliance LE Secure Connection- Basic/Full LE Privacy 1.2 –Link Layer Privacy LE Privacy 1.2 –Extended Scanner Filter Policies LE Data Packet Length Extension FAX Profile (FAX) Basic Imaging Profile (BIP)2 Headset Profile (HSP) Hands Free Profile (HFP) Advanced Audio Distribution Profile (A2DP)	

Realtek RTL8821CE 802.11ac 1	altek RTL8821CE 802.11ac 1x1 with Bluetooth® M.2 Combo Card	
Wireless LAN Standards	IEEE 802.11a	
	IEEE 802.11b	
	IEEE 802.11g	
	IEEE 802.11n	
	IEEE 802.11ac	
Interoperability	Wi-Fi certified	
Frequency Band	802.11b/g/n	
	• 2.402 – 2.482 GHz	
	802.11a/n	
	• 4.9 – 4.95 GHz (Japan)	
	• 5.15 – 5.25 GHz	
	• 5.25 – 5.35 GHz	
	• 5.47 – 5.725 GHz	
	• 5.825 – 5.850 GHz	
Data Rates	• 802.11b: 1, 2, 5.5, 11 Mbps	
	• 802.11g: 6, 9, 12, 18, 24, 36, 48, 54 Mbps	



	- 002 11		
	• 802.11a: 6, 9, 12, 18, 24, 36, 48, 54 Mbps		
	• 802.11n: MCS 0 ~ MCS 15, (20MHz, and 40MHz)		
	• 802.11ac : MCS0 ~ MCS9, (1SS, and 2SS) (20MHz, 40MHz, and 80MHz)		
Modulation	Direct Sequence Spread Spectrum		
6	BPSK, QPSK, CCK, 16-QAM, 64-QAM, 256-QAM		
Security	• IEEE and WiFi compliant 64 / 128 bit WEP encryption for a/b/g mode only		
	AES-CCMP: 128 bit in hardware		
	• 802.1x authentication		
	WPA, WPA2: 802.1x. WPA-PSK, WPA2-PSK, TKIP, and AES.		
	WPA2 certification IEEE 802.11i		
	Cisco Certified Extensions, all versions through CCX4 and CCX Lite		
Notwork Architecture	• WAPI		
Network Architecture	Ad-hoc (Peer to Peer)		
Models	Infrastructure (Access Point Required)		
Roaming	IEEE 802.11 compliant roaming between access points		
Output Power	• 802.11b : +14dBm minimum		
	• 802.11g : +12dBm minimum • 802.11a : +12dBm minimum		
	• 802.11n HT20(2.4GHz) : +12dBm minimum		
	• 802.11n HT40(2.4GHz) : +12dBm minimum		
	• 802.11n HT20(5GHz) : +10dBm minimum • 802.11n HT40(5GHz) : +10dBm minimum		
Dower Consumption	• 802.11ac VHT80(5GHz) : +10dBm minimum • Transmit mode2.0 W		
Power Consumption			
	Receive mode 1.6 W		
	Idle mode (PSP) 180 mW (WLAN Associated)		
	 Idle mode 50 mW (WLAN unassociated) Connected Standby 10mW 		
Power Management	Radio disabled 8 mW ACRI and PCI Express compliant power management		
Power Management	ACPI and PCI Express compliant power management		
Receiver Sensitivity	802.11 compliant power saving mode 802.11b, 1Mbps : -93.5dBm maximum		
Receiver Sensitivity	802.11b, 11Mbps : -93.5dbirinaximum 802.11b, 11Mbps : -84dBm maximum		
	802.11a/g, 6Mbps : -86dBm maximum		
	802.11a/g, 54Mbps : -72dBm maximum		
	802.11n, MCS07 : -67dBm maximum		
	802.11n, MCS15 : -64dBm maximum		
	802.11ac, MCS0 : -84dBm maximum		
	802.11ac, MCS9 : -59dBm maximum		
Antenna type	High efficiency antenna.		
·····ciiiia cype	One embedded dual band 2.4/5 GHz antenna is provided to the card to support WLAN		
	communications and Bluetooth communications		
Form Factor	PCI-Express M.2 MiniCard		
Dimensions	Type 2230 : 2.3 x 22.0 x 30.0 mm		
Weight	Type 2230 : 2.8g		
Operating Voltage	3.3v +/- 9%		
Temperature	Operating 14° to 158° F (–10° to 70° C)		
i cinperatare	Non-operating -40° to 176° F (-40° to 80° C)		
Humidity	Operating 10% to 90% (non-condensing)		
manuary	Non-operating 5% to 95% (non-condensing)		
Altitude	Operating 0 to 10,000 ft (3,048 m)		
AUTUUE	Non-operating 0 to 50,000 ft (15,240 m)		
LED Activity	LED Amber – Radio OFF; LED White – Radio ON		
HP Integrated Module with E	Bluetooth® 4.0/4.1/4.2 Wireless Technology		



Bluetooth [®] Specification	4.0/4.1/4.2 Compliant		
Frequency Band	2402 to 2480 MHz		
Number of Available Channels	Legacy : 0~79 (1 MHz/CH) BLE : 0~39 (2 MHz/CH)		
Data Rates and Throughput	Legacy : 3 Mbps data rate; throughput up to 2.17 Mbps		
	BLE : 1 Mbps data rate; throughput up to 0.2 Mbps		
	Legacy : Synchronous Connection Oriented links up to 3, 64 kbps, voice channels Legacy : Asynchronous Connection Less links 2178.1 kbps/177.1 kbps asymmetric (3-DH5) or 864 kbps symmetric (3-EV5)		
Transmit Power	The Bluetooth® component shall operate as a Class II Bluetooth® device with a maximum transmit power of +4 dBm for BR and EDR.		
Power Consumption	Peak (Tx) 330 mW		
	Peak (Rx) 230 mW		
	Selective Suspend 17 mW		
Electrical Interface	USB 2.0 compliant		
Bluetooth® Software Supported Link Topology	Microsoft Windows Bluetooth® Software		
Power Management	Microsoft Windows ACPI, and USB Bus Support		
Certifications	ETS 300 328, ETS 300 826		
	Low Voltage Directive IEC950		
	UL, CSA, and CE Mark		
Bluetooth Profiles Supported	BT4.1-ESR 5/6/7 Compliance		
	LE Link Layer Ping		
	LE Dual Mode		
	LE Link Layer LE Low Duty Cycle Directed Advertising		
	LE LOW Duty Cycle Directed Advertising LE L2CAP Connection Oriented Channels		
	Train Nudging & Interlaced Scan		
	BT4.2 ESR08 Compliance		
	LE Secure Connection- Basic/Full		
	LE Privacy 1.2 –Link Layer Privacy		
	LE Privacy 1.2 – Extended Scanner Filter Policies		
	LE Data Packet Length Extension		
	FAX Profile (FAX)		
	Basic Imaging Profile (BIP)2		
	Headset Profile (HSP)		
	Hands Free Profile (HFP)		
	Advanced Audio Distribution Profile (A2DP)		

Technical Specifications – Input/Output Devices

I/O DEVICES

HP Business Slim Standalone Wired Keyboard				
Physical Characteristics	Keys	104, 105, 106, 107, 109 layout (depending upon country)		
	Dimensions (L x W x H)	171.97 x 68.35 x 8.27 in (436.8± 1.5 x 137.6± 1.0 x 21.0± 1.0 cm)		
	Weight	1.32 lb (0.6± 0.08 kg)		
	Operating voltage	4.4-5.25VDC		
	Power consumption	50-mA maximum (with 5 VDC power supplied and three LEDs ON)		
Electrical	System interface	USB or PS/2		
	ESD	Contact Discharge: 2, 4,6,8KV Air Discharge: 2, 4, 8,10,12.5KV		
	EMI - RFI	Conforms to FCC rules for a Class B computing device		
	Keycaps	Low-profile design		
	Switch actuation	60±12.5g nominal peak force with tactile feedback		
Mechanical	Switch life	10 million keystrokes (Life tester)		
Mechanical	Switch type	Contamination-resistant switch membrane		
	Key-leveling mechanisms	For all double-wide and greater-length keys		
	Cable length	6 ft (1.8 m)		
	Acoustics	43-dBA maximum sound pressure level		
	Operating temperature	50° to 122° F (10° to 50° C)		
	Non-operating temperature	Minus 30 degrees to 60 degrees Celsius		
	Operating humidity	10% to 90% (non-condensing at ambient)		
	Non-operating humidity	20% to 80% (non-condensing at ambient)		
Environmental	Operating shock	40 g, six surfaces		
	Non-operating shock	80 g, six surfaces		
	Operating vibration	2-g peak acceleration		
	Non-operating vibration	4-g peak acceleration		
	Drop (out of box)	26 in (66 cm) on carpet, six-drop sequence		
	Drop (in box)	30 in (76.2 cm) on concrete, 16-drop sequence		
Approvals	UL, FCC, CE Mark, TUV GS, VCCI	UL, FCC, CE Mark, TUV GS, VCCI, BSMI, C-Tick, KC		
Ergonomic compliance	ANSI HFS 100, ISO 9241-4, and	ANSI HFS 100, ISO 9241-4, and TUVGS		

HP USB Business Slim Wired SmartCard CCID Keyboard			
Physical Characteristics	Keys	104, 105, 109 layout (depending upon country)	
	Dimensions (L x W x H)	17.34 x 5.68 x 0.78in (440.6 x 144.5 x 1.98 cm)	
	Weight	1.32 lb (598g)	
-	Operating voltage	5 VDC, +/-5%	
	Power consumption	100mA (All LED on)	
Electrical	System interface	USB Type A plug connector	
	ESD	Contact Discharge: 8 KV Air Discharge: 12.5 KV	
	EMI - RFI	Conforms to FCC rules for a Class B computing device	
	Keycaps	Low-profile design	
	Switch actuation	60±10g nominal peak force with tactile feedback	
Mechanical	Switch life	10 million keystrokes (Life tester)	
Mechanical	Switch type	Contamination-resistant switch membrane	
	Key-leveling mechanisms	For all double-wide and greater-length keys	
	Cable length	6 ft (1.8 m)	
	Acoustics	43-dBA maximum sound pressure level	
	Operating temperature	50° to 122° F (10° to 50° C)	
	Non-operating temperature	-22° to 140° F (-30° to 60° C)	
	Operating humidity	10% to 90% (non-condensing at ambient)	
	Non-operating humidity	20% to 80% (non-condensing at ambient)	
Environmental	Operating shock	40 g, six surfaces	
	Non-operating shock	80 g, six surfaces	
	Operating vibration	2-g peak acceleration	
	Non-operating vibration	4-g peak acceleration	
	Drop (out of box)	26 in (66 cm) on carpet, six-drop sequence	
	Drop (in box)	30 in (76.2 cm) on concrete, 16-drop sequence	
Approvals	CE Marking, TUV, EAC, FCC, cUL	CE Marking, TUV, EAC, FCC, cULus/CSAus, ICES, RCM, VCCI, KCC, BSMI, KCC, EAC, ICES, RCM	
Ergonomic compliance	ISO 9241-4, TUVGS	ISO 9241-4, TUVGS	

HP USB & PS/2 Washable Standalone Wired Keyboard			
	Keys	104, 105 layout (depending upon country)	
Physical Characteristics	Dimensions (L x W x H)	17.68 x 6.68 x 1.22 in (449.18 x 169.66 x31.2 mm)	
	Weight	1.57 lb (710g)	
	Operating voltage	5V +- 5%	
	Power consumption	50mA	
Electrical	System interface	USB Type A plug connector	
	ESD	Contact Discharge: 8 KV Air Discharge: 15 KV	
	EMI - RFI	Conforms to FCC rules for a Class B computing device	
	Keycaps	Low-profile design	
	Switch actuation	55±10g nominal peak force with tactile feedback	
Mechanical	Switch life	20 million keystrokes (Life tester)	
riechanicat	Switch type	Contamination-resistant switch membrane	
	Key-leveling mechanisms	For all double-wide and greater-length keys	
	Cable length	7.2 ft (2.2 m)	
	Acoustics	43-dBA maximum sound pressure level	
	Operating temperature	50° to 122° F (10° to 50° C)	
	Non-operating temperature	-4° to 149° F (-20° to 65° C)	
	Operating humidity	10% to 95% (non-condensing at ambient)	
	Non-operating humidity	0% to 95% (non-condensing at ambient)	
Environmental	Operating shock	40 g, six surfaces	
	Non-operating shock	80 g, six surfaces	
	Operating vibration	2-g peak acceleration	
	Non-operating vibration	4-g peak acceleration	
	Drop (out of box)	26 in (66 cm) on carpet, six-drop sequence	
	Drop (in box)	30 in (76.2 cm) on concrete, 16-drop sequence	
Approvals	UL, cUL, FCC, CE, TUV GS, VCCI,	UL, cUL, FCC, CE, TUV GS, VCCI, BSMI, C-Tick, KCC, USB-IF, WHQL, EN/IEC 60601-1, IP66/NEMA4X	
Ergonomic compliance	ANSI HFS 100, ISO 9241-4, and	ANSI HFS 100, ISO 9241-4, and TUVGS	

HP Premium Standalone Wireless Keyboard			
Physical Characteristics	Keys	104, 105 layout (depending upon country)	
	Dimensions (L x W x H)	17.04 x 5.55 x 0.52 in (433 x 141 x13.2 mm)	
	Weight	1.54 lb (698g)	
	Operating voltage	5 VDC, +/-5%	
	Power consumption	35mA (All LED on)	
Electrical	System interface	USB Type A plug connector	
	ESD	Contact Discharge: 8 KV Air Discharge: 15 KV	
	EMI - RFI	Conforms to FCC rules for a Class B computing device	
	Keycaps	Low-profile design	
	Switch actuation	60±10g nominal peak force with tactile feedback	
Mechanical	Switch life	10 million keystrokes (Life tester)	
methanitat	Switch type	Contamination-resistant switch membrane	
	Key-leveling mechanisms	For all double-wide and greater-length keys	
	Cable length	6 ft (1.8 m)	
	Acoustics	43-dBA maximum sound pressure level	
	Operating temperature	50° to 122° F (10° to 50° C)	
	Non-operating temperature	-22° to 140° F (-30° to 60° C)	
	Operating humidity	10% to 90% (non-condensing at ambient)	
	Non-operating humidity	20% to 80% (non-condensing at ambient)	
Environmental	Operating shock	40 g, six surfaces	
	Non-operating shock	80 g, six surfaces	
	Operating vibration	2-g peak acceleration	
	Non-operating vibration	4-g peak acceleration	
	Drop (out of box)	26 in (66 cm) on carpet, six-drop sequence	
	Drop (in box)	30 in (76.2 cm) on concrete, 16-drop sequence	
Approvals	UL, FCC, CE Mark, TUV GS, VCCI	UL, FCC, CE Mark, TUV GS, VCCI, BSMI, C-Tick, KC	
Ergonomic compliance	TUVGS	TUVGS	

HP USB Premium Wired Keyboard			
Physical Characteristics	Keys	104, 105 layout (depending upon country)	
	Dimensions (L x W x H)	17.04 x 5.55 x 0.52 in (433 x 141 x13.2 mm)	
	Weight	1.54 lb (698g)	
	Operating voltage	5 VDC, +/-5%	
	Power consumption	35mA (All LED on)	
Electrical	System interface	USB Type A plug connector	
	ESD	Contact Discharge: 8 KV Air Discharge: 15 KV	
	EMI - RFI	Conforms to FCC rules for a Class B computing device	
	Keycaps	Low-profile design	
	Switch actuation	60±10g nominal peak force with tactile feedback	
Mechanical	Switch life	10 million keystrokes (Life tester)	
riechanicat	Switch type	Contamination-resistant switch membrane	
	Key-leveling mechanisms	For all double-wide and greater-length keys	
	Cable length	6 ft (1.8 m)	
	Acoustics	43-dBA maximum sound pressure level	
	Operating temperature	50° to 122° F (10° to 50° C)	
	Non-operating temperature	-22° to 140° F (-30° to 60° C)	
	Operating humidity	10% to 90% (non-condensing at ambient)	
	Non-operating humidity	20% to 80% (non-condensing at ambient)	
Environmental	Operating shock	40 g, six surfaces	
	Non-operating shock	80 g, six surfaces	
	Operating vibration	2-g peak acceleration	
	Non-operating vibration	4-g peak acceleration	
	Drop (out of box)	26 in (66 cm) on carpet, six-drop sequence	
	Drop (in box)	30 in (76.2 cm) on concrete, 16-drop sequence	
Approvals	UL, FCC, CE Mark, TUV GS, VCCI	UL, FCC, CE Mark, TUV GS, VCCI, BSMI, C-Tick, KC	
Ergonomic compliance	TUVGS	TUVGS	

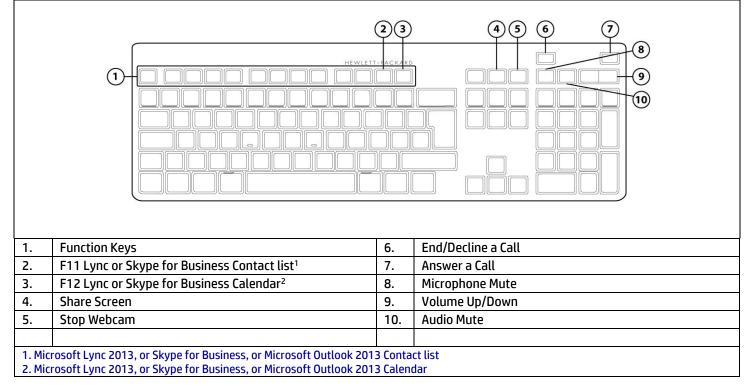


HP Collaboration Wireless Keyboard			
	Keys	109,110 layout (depending upon country)	
Physical Characteristics	Dimensions (L x W x H)	17.04 x 5.55 x 0.52 in (433 x 141 x13.2 mm)	
	Weight	1.54lb (700g)	
	Operating voltage	4.2VDC, +/-5%	
	Power consumption	70mA (All LED on)	
Electrical	System interface	USB Type A plug connector	
	ESD	Contact Discharge: 8 KV Air Discharge: 15 KV	
	EMI - RFI	Conforms to FCC rules for a Class B computing device	
	Keycaps	Low-profile design	
	Switch actuation	60±10g nominal peak force with tactile feedback	
Mechanical	Switch life	10 million keystrokes (Life tester)	
mechanical	Switch type	Contamination-resistant switch membrane	
	Key-leveling mechanisms	For all double-wide and greater-length keys	
	Cable length	6 ft (1.8 m)	
	Acoustics	43-dBA maximum sound pressure level	
	Operating temperature	50° to 122° F (10° to 50° C)	
	Non-operating temperature	-22° to 140° F (-30° to 60° C)	
	Operating humidity	10% to 85% (non-condensing at ambient)	
	Non-operating humidity	20% to 80% (non-condensing at ambient)	
Environmental	Operating shock	40 g, six surfaces	
	Non-operating shock	80 g, six surfaces	
	Operating vibration	2-g peak acceleration	
	Non-operating vibration	4-g peak acceleration	
	Drop (out of box)	26 in (66 cm) on carpet, six-drop sequence	
	Drop (in box)	30 in (76.2 cm) on concrete, 16-drop sequence	
Approvals	UL, FCC, CE Mark, VCCI, BSMI, K	UL, FCC, CE Mark, VCCI, BSMI, KCC, EAC, ICES, RCM, EMC	
Ergonomic compliance	TUVGS	TUVGS	



HP USB Collaboration Wired Keyboard			
	Keys	109,110 layout (depending upon country)	
Physical Characteristics	Dimensions (L x W x H)	17.04 x 5.55 x 0.52 in (433 x 141 x13.2 mm)	
	Weight	1.48 lb (670g)	
	Operating voltage	5 VDC, +/-5%	
	Power consumption	70mA (All LED on)	
Electrical	System interface	USB Type A plug connector	
	ESD	Contact Discharge: 8 KV Air Discharge: 15 KV	
	EMI - RFI	Conforms to FCC rules for a Class B computing device	
	Keycaps	Low-profile design	
	Switch actuation	60±10g nominal peak force with tactile feedback	
Machanical	Switch life	10 million keystrokes (Life tester)	
Mechanical	Switch type	Contamination-resistant switch membrane	
	Key-leveling mechanisms	For all double-wide and greater-length keys	
	Cable length	6 ft (1.8 m)	
	Acoustics	43-dBA maximum sound pressure level	
	Operating temperature	50° to 122° F (10° to 50° C)	
	Non-operating temperature	-22° to 140° F (-30° to 60° C)	
	Operating humidity	10% to 85% (non-condensing at ambient)	
	Non-operating humidity	20% to 80% (non-condensing at ambient)	
Environmental	Operating shock	40 g, six surfaces	
	Non-operating shock	80 g, six surfaces	
	Operating vibration	2-g peak acceleration	
	Non-operating vibration	4-g peak acceleration	
	Drop (out of box)	26 in (66 cm) on carpet, six-drop sequence	
	Drop (in box)	30 in (76.2 cm) on concrete, 16-drop sequence	
Approvals	UL, FCC, CE Mark, VCCI, BSMI, K	UL, FCC, CE Mark, VCCI, BSMI, KCC, EAC, ICES, RCM, EMC	
Ergonomic compliance	TUVGS	TUVGS	

HP USB Conferencing Wired Keyboard



HP USB Wired Keyboard		
Physical Characteristics	Keys	104, 105, 106, 108, 109 layouts
	Dimensions (L x W x H)	18.12 x 6.47 x 1.10 in (460.28 x 164.31 x 27.88 mm)
	Weight	1.98 lb (900g) min
Electrical	Operating voltage	5 VDC, +/-5%
	Power consumption	50mA Max (All LED on)
	System interface	USB Type A plug connector
	ESD	Contact Discharge: 8 KV Air Discharge: 15 KV
	EMI - RFI	Conforms to FCC rules for a Class B computing device
Mechanical	Keycaps	Low-profile design
	Switch actuation	60±14g nominal peak force with tactile feedback
	Switch life	20 million keystrokes (Life tester)
	Switch type	Contamination-resistant switch membrane
	Key-leveling mechanisms	For all double-wide and greater-length keys
	Cable length	6 ft (1.8 m)
Environmental	Acoustics	43-dBA maximum sound pressure level
	Operating temperature	50° to 122° F (10° to 50° C)
	Non-operating temperature	-22° to 140° F (-30° to 60° C)

Ergonomic compliance	TUVGS	
Approvals	CUL, FCC, CE Mark, TUV GS, VCCI, BSMI, RCM, KCC, EAC	
	Drop (in box)	30 in (76.2 cm) on concrete, 16-drop sequence
	Drop (out of box)	26 in (66 cm) on carpet, six-drop sequence
	Non-operating vibration	4-g peak acceleration
	Operating vibration	2-g peak acceleration
	Non-operating shock	80 g, six surfaces
	Operating shock	40 g, six surfaces
	Non-operating humidity	20% to 80% (non-condensing at ambient)
	Operating humidity	10% to 90% (non-condensing at ambient)

HP USB Value Keyboard Keys 104, 105 layout (depending upon country) Dimensions 18.15 x 6.02 x 1.08 in (461 x 153 x 27.4 mm) **Physical Characteristics** $(L \times W \times H)$ Weight 1.32 lb (600g) min **Operating voltage** 5 VDC, +/-5% Power consumption 50mA Max (All LED on) Electrical System interface USB Type A plug connector ESD Contact Discharge: 8 KV Air Discharge: 15 KV EMI - RFI Conforms to FCC rules for a Class B computing device Keycaps Mid-profile design Switch actuation 60±10g nominal peak force with tactile feedback Switch life 10 million keystrokes (Life tester) Mechanical Switch type Contamination-resistant switch membrane Key-leveling mechanisms For all double-wide and greater-length keys Cable length 6 ft (1.8 m) Acoustics 43-dBA maximum sound pressure level 50° to 122° F (10° to 50° C) Operating temperature -22° to 140° F (-30° to 60° C) Non-operating temperature **Operating humidity** 10% to 90% (non-condensing at ambient) Environmental Non-operating humidity 20% to 80% (non-condensing at ambient) **Operating shock** 40 g, six surfaces Non-operating shock 80 g, six surfaces **Operating vibration** 2-g peak acceleration Non-operating vibration 4-g peak acceleration



	Drop (out of box)	26 in (66 cm) on carpet, six-drop sequence
	Drop (in box)	30 in (76.2 cm) on concrete, 16-drop sequence
Approvals	UL, FCC, CE Mark, TUV GS, VCCI, BSMI, RCM, KCC, EAC	
Ergonomic compliance	TUVGS	

HP USB Keyboard Health	care Edition	
Physical Characteristics	Keys	98 (US Layout), 99(EU Layout)
	Dimensions (L x W x H)	13.6x4.5x1.0 in (345x115x25 mm) (L x W x H)
	Weight	0.7 lbs (307 g)
Electrical	Operating voltage	4.75 to 5.25VDC
	Power consumption	100-mA maximum
	System interface	USB Type A plug connector
	ESD	Contact Discharge: ±4 KV Air Discharge: ±8KV
	EMI - RFI	Conforms to FCC rules for a Class B computing device
	Keycaps	Low-profile design
	Switch actuation	55±10g nominal peak force with tactile feedback
	Switch life	8 million keystrokes (Life tester)
Mechanical	Switch type	Membrane switch
	Key-leveling mechanisms	N/A
	Cable length	1820+30/-20mm 6 ft (1.8 m)
Environmental	Acoustics	<40-dBA maximum sound pressure level
	Operating temperature	32° to 122° F (0° to 50° C)
	Non-operating temperature	23° to 131° F (-5° to 55° C)
	Operating humidity	10% to 90% (non-condensing at ambient)
	Non-operating humidity	20% to 90% (non-condensing at ambient)
	Operating shock	NA
	Non-operating shock	NA
	Operating vibration	NA
	Non-operating vibration	NA
	Drop (out of box)	30 in (76 cm) on carpet, six-drop sequence
	Drop (in box)	30 in (76 cm) on steel, 10-drop sequence
Approvals	FCC, CE Mark, C-Tick, ICES-003 and IP65.	
Ergonomic compliance	N/A	



Technical Specifications – Input/Output Devices

HP USB Universal Wired Mouse

HP 03B UNIVEISAL WITEU		
Dimensions (H x L x W)	4.53 x 2.50 x 1.40 in (115 x 63.46 x 35.48 mmm)	
Weight	0.18lb (80g)	
Environmental	Operating temperature	50° to 122° F (10° to 50° C)
	Non-operating temperature	-22° to 140° F (-30° to 60° C)
	Operating humidity	10% to 90% (non-condensing at ambient)
	Non-operating humidity	20% to 80% (non-condensing at ambient)
	Operating shock	40 g, six surfaces
	Non-operating shock	80 g, six surfaces
	Operating vibration	2-g peak acceleration
	Non-operating vibration	4-g peak acceleration
Electrical	Operating voltage	5 VDC, +/-5%
	Power consumption (typical)	50mA Max
	Resolution	1,000 DPI
	Sensor	Pixart PAN3606DL
	Tracking speed	30 inch/sec (max)
	Tracking acceleration	9G(max), 1G=9.8m/s2
Mechanical	Connector	USB 2.0
	Cable length	6 ft (1.8 m)
	Color	Jack Black
Regulatory approvals	Compliant	UL, FCC, CE Mark, TUV GS, VCCI, BSMI, RCM, KCC, EAC

HP Optical Mouse Dimensions (H x L x W) 4.53 x 2.48 x1.46 in (115.2x 63 x37 mm) Weight 0.22lb (101.6g) Environmental 41° to 122° F (5° to 50° C) Operating temperature (-4° to 140° F)(-20° to 60° C) Non-operating temperature Operating humidity 10% to 85% (non-condensing at ambient) Non-operating humidity 5% to 95% (non-condensing at ambient) Operating shock 40 g, six surfaces Non-operating shock 80 g, six surfaces Operating vibration 2-g peak acceleration Non-operating vibration 4-g peak acceleration Electrical Tracking speed 30 inch/sec (max) 8G(max). 1G=9.8m/s2 Tracking acceleration System interface USB or PS/2 Mechanical Switch actuation 60±15g nominal peak force with tactile feedback Switch life 3 million keystrokes (Life tester) Switch type Contamination-resistant switch membrane



Technical Specifications – Input/Output Devices

	Key-leveling mechanisms	For all double-wide and greater-length keys
	Cable length	6 ft (1.8 m)
	Color	Jack Black
Regulatory approvals	Compliant	UL, FCC, CE Mark, TUV GS, VCCI, BSMI, C-Tick, KC

HP USB 1000dpi Laser M	ouse	
Dimensions (H x L x W)	115 * 62.9 * 37 mm (L * W * H)	
Weight	0.22lb (101.6g)	
Environmental	Operating temperature	50° to 122° F (10° to 50° C)
	Non-operating temperature	-22° to 140° F (-30° to 60° C)
	Operating humidity	10% to 90% (non-condensing at ambient)
	Non-operating humidity	20% to 80% (non-condensing at ambient)
	Operating shock	40 g, six surfaces
	Non-operating shock	80 g, six surfaces
	Operating vibration	2-g peak acceleration
	Non-operating vibration	4-g peak acceleration
Electrical	Operating voltage	5 VDC, +/-5%
	Power consumption (typical)	100mA
	Resolution	1,000 DPI
	Sensor	PixArt vendor Laser USB mouse sensor
	Tracking speed	30 inch/sec (max)
	Tracking acceleration	8G(max), 1G=9.8m/s2
Mechanical	Connector	USB 2.0
	Cable length	6 ft (1.8 m)
	Color	Jack Black
Regulatory approvals	Compliant	UL, FCC, CE Mark, TUV GS, VCCI, BSMI, RCM, KCC, EAC

HP USB Premium Wired Mouse

Dimensions (H x L x W)	4.21 x 2.64 x 1.52 in (107 x 67 x 38.7 mmm)		
Weight	0.19lb (90g)		
Environmental	Operating temperature	50° to 122°F (10° to 50° C)	
	Non-operating temperature	-22° to 140°F (-30° to 60° C)	
	Operating humidity	10% to 90% (non-condensing at ambient)	
	Non-operating humidity	20% to 80% (non-condensing at ambient)	
Operating shock50 g, 6 surfacesNon-operating shock80 g, 6 surfaces	50 g, 6 surfaces		
	Non-operating shock	80 g, 6 surfaces	
	Operating vibration	Operating vibration 2 g peak acceleration	
	Non-operating vibration	4 g peak acceleration	
Electrical	Operating voltage	5 VDC, +/-5%	



Technical Specifications – Input/Output Devices

	Power consumption (typical)	12mA
	Resolution	800, 1200, 1600 DPI
	Sensor	Pixart PAN3606DL
	Tracking speed	30 inch/sec (max)
	Tracking acceleration	8G(max), 1G=9.8m/s2
Mechanical	Connector	USB 2.0
	Cable length	6 ft (1.8 m)
	Color	Jack Black
Regulatory approvals	Compliant	UL, FCC, CE Mark, TUV GS, VCCI, BSMI, C-Tick, KC

HP USB Finger Printer Mo	ouse	
Dimensions (H x L x W)	107 x 67 x 38.7 mm	
Weight	85 g	
Environmental	Operating temperature	50° to 122° F (10° to 50° C)
	Non-operating temperature	-22° to 140° F (-30° to 60° C)
	Operating humidity	10% to 90% (non-condensing at ambient)
	Non-operating humidity	20% to 80% (non-condensing at ambient)
	Operating shock	40 g, six surfaces
	Non-operating shock	80 g, six surfaces
	Operating vibration	2-g peak acceleration
	Non-operating vibration	4-g peak acceleration
Electrical	Operating voltage	5 VDC, +/-5%
	Power consumption (typical)	130mA
	Resolution	1,200 DPI
	Sensor	PixArt vendor Laser USB mouse sensor
	Tracking speed	30 inch/sec (max)
	Tracking acceleration	8G(max), 1G=9.8m/s2
Mechanical	Connector	USB 2.0
	Cable length	6 ft (1.8 m)
	Color	Jack Black
Regulatory approvals	Compliant	UL, FCC, CE Mark, TUV GS, VCCI, BSMI, RCM, KCC, EAC

Technical Specifications – Audio/Multimedia

AUDIO/MULTIMEDIA

HP ProDesk 600 G5 Desktop Mini Business PC

Туре	Integrated
HD Stereo Codec	Conexant CX20632
Audio I/O Ports	Front: 1 - Headset connector supports a CTIA style headset and is re-taskable as a Line-in, Line- out, Microphone-in or Headphone-out port 1 - Headphone port All ports are 3.5mm and support stereo
Internal Speaker Amplifier	2W class D mono amplifier for the internal speaker only. External speakers must be powered
Multi-streaming Capable	Playback multi-streaming can be enabled in the audio control panel to allow independent audio streams to be sent to/from the front and rear jacks or integrated speaker.
Sampling	Independent sampling rates for DAC's and ADC's; supports resolutions from 16 to 24-bit; 44.1 kHz to 192 kHz for DAC and 44.1 kHz to 96 kHz for ADC
Wavetable Syntheses	Yes - Uses OS soft wavetable
Analog Audio	Yes
# of Channels on Line-Out	Stereo (Left & Right channels)
Internal Speaker	Yes

HP ProDesk 600 G5 Small Form Factor Business PC

Туре	Integrated
HD Stereo Codec	Conexant CX20632
Audio I/O Ports	Front: 1 - Headset connector supports a CTIA style headset and is re-taskable as a Line-in, Line- out, Microphone-in or Headphone-out port 1 - Headphone port Rear: Line-out Line-in All ports are 3.5mm and support stereo
Internal Speaker Amplifier	2W class D mono amplifier for the internal speaker only. External speakers must be powered
Multi-streaming Capable	Playback multi-streaming can be enabled in the audio control panel to allow independent audio streams to be sent to/from the front and rear jacks or integrated speaker
Sampling	Independent sampling rates for DAC's and ADC's; supports resolutions from 16 to 24-bit; 44.1 kHz to 192 kHz for DAC and 44.1 kHz to 96 kHz for ADC
Wavetable Syntheses	Yes – Uses OS soft wavetable
Analog Audio	Yes
# of Channels on Line-Out	Stereo (Left & Right channels)
Internal Speaker	Yes

Technical Specifications – Audio/Multimedia

HP ProDesk 600 G5 Microtower Business PC

Туре	Integrated
HD Stereo Codec	Conexant CX20632
Audio I/O Ports	Front: 1 - Headset connector supports a CTIA style headset and is re-taskable as a Line-in, Line- out, Microphone-in or Headphone-out port Rear: Line-Out Line-in which is retaskable as a Microphone Input All ports are 3.5mm and support stereo
Internal Speaker Amplifier	2W class D mono amplifier for the internal speaker only. External speakers must be powered
Multi-streaming Capable	Playback multi-streaming allows independent audio streams to be sent to/from the front and rear jacks or integrated speaker.
Sampling	Independent sampling rates for DAC's and ADC's; supports resolutions from 16 to 24-bit; 44.1 kHz to 192 kHz for DAC and 44.1 kHz to 96 kHz for ADC
Wavetable Syntheses	Yes - Uses OS soft wavetable
Analog Audio	Yes
# of Channels on Line-Out	Stereo (Left & Right channels)
Internal Speaker	Yes
HP ProOne 600 G5 AlO PC	
·	Integrated
HP ProOne 600 G5 AlO PC	
HP ProOne 600 G5 AlO PC Type	Integrated
HP ProOne 600 G5 AlO PC Type HD Stereo Codec	Integrated Conexant CX3601 Side 3.5mm headset connector supports an OMTP or CTIA style headset and is re-taskable as a
HP ProOne 600 G5 AlO PC Type HD Stereo Codec Audio I/O Ports	Integrated Conexant CX3601 Side 3.5mm headset connector supports an OMTP or CTIA style headset and is re-taskable as a Line-in, Line-out, Microphone-in or Headphone-out port
HP ProOne 600 G5 AlO PC Type HD Stereo Codec Audio I/O Ports Internal Speaker Amplifier	Integrated Conexant CX3601 Side 3.5mm headset connector supports an OMTP or CTIA style headset and is re-taskable as a Line-in, Line-out, Microphone-in or Headphone-out port 2W per channel class D stereo amplifier for the internal speakers only Playback multi-streaming allows independent audio streams to be sent to/from the side jack and
HP ProOne 600 G5 AlO PC Type HD Stereo Codec Audio I/O Ports Internal Speaker Amplifier Multi-streaming Capable	Integrated Conexant CX3601 Side 3.5mm headset connector supports an OMTP or CTIA style headset and is re-taskable as a Line-in, Line-out, Microphone-in or Headphone-out port 2W per channel class D stereo amplifier for the internal speakers only Playback multi-streaming allows independent audio streams to be sent to/from the side jack and integrated speakers. Independent sampling rates for DAC's and ADC's; supports resolutions from 16 to 24-bit; 44.1 kHz
HP ProOne 600 G5 AlO PC Type HD Stereo Codec Audio I/O Ports Internal Speaker Amplifier Multi-streaming Capable Sampling	Integrated Conexant CX3601 Side 3.5mm headset connector supports an OMTP or CTIA style headset and is re-taskable as a Line-in, Line-out, Microphone-in or Headphone-out port 2W per channel class D stereo amplifier for the internal speakers only Playback multi-streaming allows independent audio streams to be sent to/from the side jack and integrated speakers. Independent sampling rates for DAC's and ADC's; supports resolutions from 16 to 24-bit; 44.1 kHz to 192 kHz for DAC and 44.1 kHz to 96 kHz for ADC
HP ProOne 600 G5 AlO PC Type HD Stereo Codec Audio I/O Ports Internal Speaker Amplifier Multi-streaming Capable Sampling Wavetable Syntheses	Integrated Conexant CX3601 Side 3.5mm headset connector supports an OMTP or CTIA style headset and is re-taskable as a Line-in, Line-out, Microphone-in or Headphone-out port 2W per channel class D stereo amplifier for the internal speakers only Playback multi-streaming allows independent audio streams to be sent to/from the side jack and integrated speakers. Independent sampling rates for DAC's and ADC's; supports resolutions from 16 to 24-bit; 44.1 kHz to 192 kHz for DAC and 44.1 kHz to 96 kHz for ADC Yes - Uses OS soft wavetable
HP ProOne 600 G5 AIO PC Type HD Stereo Codec Audio I/O Ports Internal Speaker Amplifier Multi-streaming Capable Sampling Wavetable Syntheses Analog Audio	Integrated Conexant CX3601 Side 3.5mm headset connector supports an OMTP or CTIA style headset and is re-taskable as a Line-in, Line-out, Microphone-in or Headphone-out port 2W per channel class D stereo amplifier for the internal speakers only Playback multi-streaming allows independent audio streams to be sent to/from the side jack and integrated speakers. Independent sampling rates for DAC's and ADC's; supports resolutions from 16 to 24-bit; 44.1 kHz to 192 kHz for DAC and 44.1 kHz to 96 kHz for ADC Yes - Uses OS soft wavetable Yes



Technical Specifications – Integrated Webcam and Microphone

INTEGRATED WEBCAM AND MICROPHONE

Optional integrated 1 MP HD RGB webcam & microphone; maximum resolution of 1280 x 720 Optional integrated 2 MP Full HD RGB webcam & microphone; maximum resolution of 1920 x 1080 Optional integrated 2 MP Full HD RGB webcam with IR sensor & microphone; maximum resolution of 1920 x 1080

Technical Specifications – Power

POWER

HP ProDesk 600 G5 Desktop Mini Business PC UNIT ENVIRONMENT AND OPERATING CONDITIONS

General Unit Operating Guidelines

- Keep the computer away from excessive moisture, direct moisture and the extremes of heat and cold, to ensure that unit is operated within the specified operating range.
- Leave a 10.2 cm (4 in) clearance on all vented sides of the computer to permit the required airflow.
- Never restrict airflow into the computer by blocking any vents or air intakes.
- Do not stack computers on top of each other or place computers so near each other that they are subject to each other's re-circulated or preheated air.
- Occasionally clean the air vents on the front, back, and any other vented side of the computer. Lint, dust and other foreign
 matter can block the vents and limit the airflow.
- If the computer is to be operated within a separate enclosure, intake and exhaust ventilation must be provided on the
 enclosure, and the same operating guidelines listed above will still apply.

Temperature Range	Operating: 5°C ~35°C Non-Operating: -40°C ~66°C
Relative Humidity	Operating 5% to 90% relative humidity at max inlet temperature Non Operating 5% to 90% relative humidity at max inlet temperature
Maximum Altitude (unpressurized)	Operating: 5000m Non-operating: 50000ft (15240 m)

HP ProDesk 600 G5 Small Form Factor Business PC

Unit Environment and Operating Conditions

General Unit Operating Guidelines

- Keep the computer away from excessive moisture, direct moisture and the extremes of heat and cold, to ensure that unit is operated within the specified operating range.
- Leave a 10.2 cm (4 in) clearance on all vented sides of the computer to permit the required airflow.
- Never restrict airflow into the computer by blocking any vents or air intakes.
- Do not stack computers on top of each other or place computers so near each other that they are subject to each other's re-circulated or preheated air.
- Occasionally clean the air vents on the front, back, and any other vented side of the computer. Lint, dust and other foreign matter can block the vents and limit the airflow.
- If the computer is to be operated within a separate enclosure, intake and exhaust ventilation must be provided on the enclosure, and the same operating guidelines listed above will still apply.

Temperature Range	Operating : 5°C ~35°C Non-Operating : -40°C ~66°C
Relative Humidity	Operating 5% to 90% relative humidity at max inlet temperature Non Operating 5% to 90% relative humidity at max inlet temperature
Maximum Altitude (unpressurized)	Operating: 5000m Non-operating: 50,000 ft (15240 m)



Technical Specifications – Power

HP ProDesk 600 G5 Microtower Business PC UNIT ENVIRONMENT AND OPERATING CONDITIONS

General Unit Operating Guidelines

- Keep the computer away from excessive moisture, direct moisture and the extremes of heat and cold, to ensure that unit is operated within the specified operating range.
- Leave a 10.2 cm (4 in) clearance on all vented sides of the computer to permit the required airflow.
- Never restrict airflow into the computer by blocking any vents or air intakes.
- Do not stack computers on top of each other or place computers so near each other that they are subject to each other's re-circulated or preheated air.
- Occasionally clean the air vents on the front, back, and any other vented side of the computer. Lint, dust and other foreign
 matter can block the vents and limit the airflow.
- If the computer is to be operated within a separate enclosure, intake and exhaust ventilation must be provided on the enclosure, and the same operating guidelines listed above will still apply.

Temperature Range	Operating: 5°C ~35°C Non-Operating: -40°C ~66°C
Relative Humidity	Operating 5% to 90% relative humidity at max inlet temperature Non Operating 5% to 90% relative humidity at max inlet temperature
Maximum Altitude (unpressurized)	Operating: 5000m Non-operating: 50,000 ft (15240 m)

HP ProOne 600 G5 AIO PC UNIT ENVIRONMENT AND OPERATING CONDITIONS

General Unit Operating Guidelines

- Keep the computer away from excessive moisture, direct moisture and the extremes of heat and cold, to ensure that unit is operated within the specified operating range.
- Leave a 10.2 cm (4 in) clearance on all vented sides of the computer to permit the required airflow.
- Never restrict airflow into the computer by blocking any vents or air intakes.
- Do not stack computers on top of each other or place computers so near each other that they are subject to each other's re-circulated or preheated air.
- Occasionally clean the air vents on the front, back, and any other vented side of the computer. Lint, dust and other foreign
 matter can block the vents and limit the airflow.
- If the computer is to be operated within a separate enclosure, intake and exhaust ventilation must be provided on the enclosure, and the same operating guidelines listed above will still apply.

Temperature Range	Operating: 5°C ~35°C Non-Operating: -40°C ~66°C
Relative Humidity	Operating 5% to 90% relative humidity at max inlet temperature Non Operating 5% to 90% relative humidity at max inlet temperature
Maximum Altitude (unpressurized)	Operating: 5000m Non-operating: 50,000 ft (15240 m)



Technical Specifications – Power

	DM	<u>SFF</u>	<u>MT</u>	AiO
External Power Supplies	65W EPS, 88% average efficiency at 115V & 89% at 230Vac	N/A	N/A	90W EPS, active PFC, 88% efficiency in 115Vac / 89% efficiency in 230Vac 120W EPS, active PFC, 88% efficiency in 115Vac / 89% efficiency in 230Vac
80 PLUS Platinum	N/A	180W active PFC 90/92/89% efficient at 20/50/100% load (115V) 91/93/90% efficient at 20/50/100% load (230V)	250W active PFC / 80 PLUS Platinum 400W active PFC / 80 PLUS Platinum 90/92/89% efficient at 20/50/100% load (115V) 91/93/90% efficient at 20/50/100% load (230V)	N/A
Operating Voltage Range	90Vac~264Vac	90Vac~264Vac	90Vac~264Vac	90Vac~264Vac
Rated Voltage Range	100Vac~240Vac	100Vac~240Vac	100Vac~240Vac	100Vac~240Vac
Rated Line Frequency	50HZ~60HZ	50HZ~60HZ	50HZ~60HZ	50HZ~60HZ
Operating Line Frequency	47HZ~63HZ	47HZ~63HZ	47HZ~63HZ	47HZ~63HZ
Rated Input Current	≦1.6A	≦2.3A	250W≦3A 400W≦5.2A	90W≦1.2A 120W≦2.2A
Rated Input Current with Energy Efficient* Power Supply	≦1.6A	≦2.3A	250W≦3A 400W≦5.2A	90W≦1.2A 120W≦2.2A
DC Output	+19.5V	+12V	+12V	+19.5V



Technical Specifications – Power

	DM	<u>SFF</u>	<u>MT</u>	<u>Ai0</u>
Current Leakage (NFPA 99: 2102)	Less than 500 microamps of leakage current at 264 Vac with the ground wire disconnected, as required for Non-patient Electrical Appliances and Equipment used in a patient care facility or that contact patients in normal use. Per section 10.3.5.1. Less than 100 microamps of leakage current at 264 Vac with the ground wire intact with normal polarity, as required for Non-patient Electrical Appliances and Equipment used in a patient care facility or that contact patients in normal use. Per section	Less than 500 microamps of leakage current at 264 Vac with the ground wire disconnected, as required for Non- patient Electrical Appliances and Equipment used in a patient care facility or that contact patients in normal use. Per section 10.3.5.1. Less than 100 microamps of leakage current at 264 Vac with the ground wire intact with normal polarity, as required for Non- patient Electrical Appliances and Equipment used in a patient care facility or	Less than 500 microamps of leakage current at 264 Vac with the ground wire disconnected, as required for Non- patient Electrical Appliances and Equipment used in a patient care facility or that contact patients in normal use. Per section 10.3.5.1. Less than 100 microamps of leakage current at 264 Vac with the ground wire intact with normal polarity, as required for Non- patient Electrical Appliances and Equipment used in a patient care facility or	<u>Aio</u> Less than 500 microamps of leakage current at 264 Vac with the ground wire disconnected, as required for Non-patient Electrical Appliances and Equipment used in a patient care facility or that contact patients in normal use. Per section 10.3.5.1. Less than 100 microamps of leakage current at 264 Vac with the ground wire intact with normal polarity, as required for Non-patient Electrical Appliances and Equipment used in a patient care facility or that contact patients in normal use. Per section 10.3.5.1.
	10.3.5.1.	•	that contact patients in normal use. Per section 10.3.5.1.	
Power Supply Fan	N/A	50 mm variable speed	70 mm variable speed	N/A
Power cord length	6.0 ft. (1.83 m)	6.0 ft. (1.83 m)	6.0 ft. (1.83 m)	6.0 ft. (1.83 m)
Dimensions	102 x 55 x 30 mm	200 x 85 x 53 mm	165 x 95 x 73 mm	90W : 127 x 50 x 30 mm 120W : 148 x 75.5 x 25.4 mm

Technical Specifications – Weights and Dimensions

WEIGHTS & DIMENSIONS¹

DM	<u>SFF</u>	<u>MT</u>
6.97 x 6.89 x 1.35 in 177 x 175 x 34.2 mm	3.74 x 11.7 x 10.6 in 95 x 296 x 270 mm	6.69 x 10.79 x 13.3 in 170 x 274 x 338 mm
64 cu in 1.05 L		960 cu in 15.74 L
2.74 lbs 1.25 kg		15.77 lbs 7.14 kg
N/A		77 lb 35 kg
19.57 x 5.04 x 8.78 in (497 x 128 x 223 mm)	15.71 x 9.06 x 19.65 in (399 x 230 x 499 mm)	15.35 x 11.73 x 19.65 in (390 x 298 x 499 mm)
MPP: 19.61 x 9.25 x 5.20 in (498 x 235 x 132 mm)	MPP: 15.71 x 9.06 x 19.65 in (399 x 230 x 499 mm)	MPP: 15.35 x 11.73 x 19.65 in (390 x 298 x 499 mm)
6.52 lbs (2.97 kg)	15.59 lbs (7.08 kg)	20.26 lbs (9.2 kg)
MPP : 7.50 lbs (3.40 kg)	MPP : 16.09 lbs (7.30 kg)	MPP : 20.77 lbs (9.42 kg)
freight 90 or 108 units per pallet	47.24 x 39.37 x 95.95 in, 1200	6-units per layer 7 layer max 42 per pallet 47.24 x 39.37 x 87.79 in, 1200 x 1000 x 2230 mm (including pallet)
10 to 19 layers max depending on details of freight	47.24 x 39.37 x 95.95 in, 1200	6-units per layer 7 layer max 42 per pallet 47.24 x 39.37 x 87.79 in, 1200 x 1000 x 2230 mm (including pallet)
	177 x 175 x 34.2 mm 64 cu in 1.05 L 2.74 lbs 1.25 kg N/A 19.57 x 5.04 x 8.78 in (497 x 128 x 223 mm) MPP: 19.61 x 9.25 x 5.20 in (498 x 235 x 132 mm) 6.52 lbs (2.97 kg) MPP: 7.50 lbs (3.40 kg) 18-units per layer 5 or 6 layers max depending on details of air freight 90 or 108 units per pallet depending on details of air freight 45.354 x 39.13 x 57.80 in, 1152 x 994 x 1468 mm (include pallet) 10-units per layer 10 to 19 layers max depending on details of freight 100 or 190 units per pallet depending on details of freight 100 or 190 units per pallet depending on details of freight 100 or 190 units per pallet depending on details of freight 100 or 190 units per pallet depending on details of freight 46.26 x 39.21 x 10	177 x 175 x 34.2 mm 95 x 296 x 270 mm 64 cu in 463 cu in 1.05 L 7.6 L 2.74 lbs 9.98 lbs 1.25 kg 4.54 kg N/A 77 lb 35 kg 15.71 x 9.06 x 19.65 in (497 x 128 x 223 mm) 15.71 x 9.06 x 19.65 in (497 x 128 x 223 mm) (399 x 230 x 499 mm) MPP: 19.61 x 9.25 x 5.20 in (399 x 230 x 499 mm) 6.52 lbs (2.97 kg) 15.59 lbs (7.08 kg) MPP: 7.50 lbs (3.40 kg) MPP: 16.09 lbs (7.30 kg) 18-units per layer 6-units per layer 5 or 6 layers max 6-units per layer 10 layer max 60 per pallet 47.24 x 39.37 x 95.95 in, 1200 x 1000 x 2438 mm (including 90 or 108 units per pallet 6-units per layer 10 to 19 layers max 60 per pallet 45.354 x 39.13 x 57.80 in, 110 layer max 60 per pallet 47.24 x 39.37 x 95.95 in, 1200 10 or 190 units per pallet 6-units per layer 10 layer max 60 per pallet 47.24 x 39.37 x 95.95 in, 1200 x 1000 x 2438 mm (including 100 or 190 units per pallet 47.24 x 39.37 x 95.95



Technical Specifications – Weights and Dimensions

All in One Dimensions

Weight	
21.5 Non-Touch Product Weight (Unboxed)	Without Stand: 8.61 ~ 10.36 lbs, 3.91 ~ 4.7 kg Cantilever Stand: 10.93 ~ 12.68 lbs, 4.96 ~ 5.75 lbs Height Adjustable Stand: 12.74 ~ 14.48 lbs, 5.78 ~ 6.57 kg
21.5 Touch Product Weight (Unboxed)	Without Stand: 8.64 ~ 10.19 lbs, 3.92 ~ 4.62 kg Cantilever Stand: 10.96 ~ 12.5 lbs, 4.97 ~ 5.67 kg Height Adjustable Stand: 12.76 ~ 14.31 lbs, 5.79 ~ 6.49 kg
21.5 Shipping Weight (Boxed)	Without Stand: 16.17 ~ 20.0 lbs, 7.34 ~ 9.08 kg Cantilever Stand: 18.85 ~ 22.69 lbs, 8.55 ~ 10.29 kg Height Adjustable Stand: 20.66 ~ 24.67 lbs, 9.37 ~ 11.19 kg
21.5 Shipping Weight (Pallet) - Aiı Ship Container	r Without Stand: 485.2 ~ 605.44 lbs, 220.08 ~ 274.62kg Cantilever Stand: 452.5 ~ 548.69 lbs, 205.25 ~ 248.88 kg Height Adjustable Stand: 495.49 ~ 591.61 lbs, 224.93 ~ 268.56
Dimensions (W x D x H)	
21.5 System Dimensions (including Touch, Non-Touch)	Without Stand: 19.26 x 2.04 x 12.64 in, 489.1 x 51.9 x 321 mm Cantilever Stand: 19.26 x 5.9 x 14.35 in, 489.1 x 149.97 x 364.4 mm Height Adjustable Stand: 19.26 x 8.21 x 14.32 in, 489.1 x 208.47 x 363.69 mm
21.5 Shipping Dimensions (Boxed)	Without Stand: 24.88 x 7.17 x 18.31 in, 632 x 182 x 465 mm Cantilever Stand: 23.46 x 9.69 x 18.43 in, 596 x 246 x 468 mm Height Adjustable Stand: 23.46 x 9.69 x 18.43 in, 596 x 246 x 468 mm
21.5 Shipping Dimensions (Pallet) - Air Ship Container	Without Stand: 47.24 x 39.37 x 60.59 in, 1200 x 1000 x 1539 mm Cantilever Stand: 47.24 x 39.37 x 60.94 in, 1200 x 1000 x 1548 mm Height Adjustable Stand: 47.24 x 39.37 x 60.94 in, 1200 x 1000 x 1548 mm
21.5 Pallet Quantity (including Touch, Non-Touch)	Without Stand: 30 Cantilever Stand: 24 Height Adjustable Stand: 24



Technical Specifications – Miscellaneous Features

MISCELLANEOUS FEATURES

Management Features

- Advanced Configuration and Power Management Interface (ACPI). Allows the system to wake from a low power mode. Controls system power consumption, making it possible to place individual cards and peripherals in a low-power or powered-off state without affecting other elements of the system.
- Intel[®] Wired for Management support; industry wide initiative to make Intel[®] architecture based PCs, servers and mobile computers more inherently manageable out-of-the-box and over the network
- Dual State Power Button; acts as both an on/off button and a suspend-to-sleep button

Serviceability Features

- Dual colored power LED on front of computer to indicate either normal or fault condition
- Diagnostic LED Explanation Table:
 - Power LED will blink red 2 to 5 times, then blink white 2 or more times, then repeat (with beep tones for each blink initially):
 - 2 red + 2 white User must provide file for BIOS recovery (USB storage typically)
 - 2 red + 3 white User must enter a key sequence to proceed with recovery by policy
 - 2 red + 4 white BIOS recovery is in progress
 - 3 red + 2 white Memory could not be initialized
 - 3 red + 3 white Graphics adaptor could not be found
 - 3 red + 4 white Power supply failure / not connected
 - 3 red + 5 white Processor not installed
 - 3 red + 6 white Current processor does not support an enabled feature
 - 4 red + 2 white Processor has exceeded its temperature threshold / system thermal shutdown
 - 4 red + 3 white System internal temperature has exceeded its threshold
 - 5 red + 2 white System controller firmware is not valid
 - 5 red + 3 white System controller detected BIOS is not executing
 - 5 red + 4 white BIOS could not complete initialization / PCA failure
 - 5 red + 5 white System controller rebooted the system after a health or recovery timer triggered
- HP PC Hardware Diagnostics UEFI:
 - This utility enables hardware level testing outside the operating system on many components. The diagnostics can be invoked by pressing F2 at POST, and is available as a download from HP Support
- System/Emergency ROM
- Flash ROM
- CMOS Battery Holder for easy replacement
- Flash Recovery with Video Configuration Record Software5
- 5 Aux Power LED on System PCA
- Processor ZIF Socket for easy Upgrade
- Over-Temp Warning on Screen (Requires IM Agents)
- Clear Password Jumper
- DIMM Connectors for easy Upgrade
- Clear CMOS Button
- NIC LEDs (integrated) (Green & Amber)
- Dual Color Power and HD LED To Indicate Normal Operations and Fault Conditions
- Color coordinated cables and connectors
- Tool-less Hood Removal
- Front power switch
- System memory can be upgraded without removing the system board or any internal components
- Tool-less Hard Drive, CD & Diskette Removal (For MT, SFF, and DM only)
- Green Pull Tabs, and Quick Release Latches for easy Identification



Technical Specifications – Miscellaneous Features

Additional Features

Tower Orientation	Product can be oriented as either a desktop (horizontal) or a tower (vertical) for MT, SFF, and DM only
Drive Protection System	DPS Access through F10 Setup during Boot
	A diagnostic hard drive self- test. It scans critical physical components and every sector of the hard drive for physical faults and then reports any faults to the user
	Running independently of the operating system, it can be accessed through a Windows-based diagnostics utility or through the computer's setup procedure. It produces an evaluation on whether the hard drive is the source of the problem and needs to be replaced
	The system expands on the Self-Monitoring, Analysis, and Reporting Technology (SMART), a continuously running systems diagnostic that alerts the user to certain types of failures
SMART Technology (Self-Monitoring, Analysis and Reporting Technology)	Allows hard drives to monitor their own health and to raise flags if imminent failures were predicted
SMART I - Drive Failure Prediction	Predicts failures before they occur. Tracks fault prediction and failure indication parameters such as re-allocated sector count, spin retry count, calibration retry count
SMART II - Off-Line Data Collection	By avoiding actual hard drive failures, SMART hard drives act as "insurance" against unplanned user downtime and potential data loss from hard drive failure
SMART III - Off-Line Read Scanning with Defect Reallocation	IOEDC: I/O Error Detection Circuitry
SMART IV - End-to-End CRC for hard drives	Detects errors in Read/Write buffers on HDD cache RAM



After Market Options

AFTER MARKET OPTIONS

Graphics Solutions	DM	<u>SFF</u>	MT	<u>Ai0</u>	<u>Part Number</u>
AMD Radeon RX 550X 4GB Display Card		X	X		5LH79AA
AMD Radeon R7 430 2GB 2DP Card		X	X		5JW82AA
AMD Radeon R7 430 2GB DP+VGA Card		X	X		5JW81AA
NVIDIA [®] GeForce [®] GT 730 2GB DP DVI Card		X	X		Z9H51AA
HP DisplayPort To HDMI True 4k Adapter	X	X	X	X	2JA63AA
HP DVI Cable Kit	X	X	X	X	DC198A
HP HDMI Standard Cable Kit	X	X	X	X	T6F94AA
HP DisplayPort Cable Kit	X	X	X	X	VN567AA
HP DisplayPort To VGA Adapter	X	X	X	X	AS615AA
HP DisplayPort To DVI-D Adapter	X	X	X	X	FH973AA
	-1	10			
Desktop Mini Accessories	DM	<u>SFF</u>	<u>MT</u>	<u>Ai0</u>	Part Number
HP Desktop Mini G3 Port Cover Kit	X				1ZE52AA
HP G4 Mini 2.5-inch SATA Drive Bay Kit	X				3TK91AA
HP Desktop Mini LockBox V2	X				3EJ57AA
HP Desktop Mini DVD-Writer ODD Expansion Module	X (Either one)				K9Q83AA
HP Desktop Mini I/O Expansion Module					K9Q84AA
HP Desktop Mini Security/Dual VESA Sleeve v2	X				2JA32AA
HP Desktop Mini Security/Dual VESA Sleeve v2 with Power Supply Holder	X				7DB36AA
HP B300 PC Mounting Bracket with Power Supply Holder	X				7DB37AA
HP Desktop Mini Vertical Chassis Stand	X				G1K23AA
HP DM VESA Power Supply Holder Kit v2	X				7DB38AA
r	7				
Data Storage Drives	<u>DM</u>	<u>SFF</u>	<u>MT</u>	<u>Ai0</u>	Part Number
HP 256GB SATA TLC Non-SED Solid State Drive	X	Х	X	Х	P1N68AA
HP PCIe NVME TLC 256GB SSD M.2 Drive	X	X	X	X	1CA51AA
HP PCIe NVME TLC 512GB SSD M.2 Drive	X	Х	X	Х	X8U75AA
HP PCIe NVME TLC 512GB SSD PCIe Drive		X	X		Z4L70AA
HP 500GB 7200PRM SATA 6.0Gb/s 3.5" Hard Drive		Х	X		QK554AA
HP 1TB 7200rpm SATA 6Gb/s 3.5" Hard Drive		X	X		QK555AA
HP SATA JB Drive			X		QS208AA
HP 9.5mm Slim Removable SATA 500GB		Х	X		T7G14AA
HP 9.5mm G3 8/6/4 SFF G4 400 SFF/MT DVD Writer		Х			1CA53AA
HP 9.5mm G3 800/600 Tower DVD-Writer			X		1CA52AA

After Market Options

Input Devices	DM	<u>SFF</u>	MT	<u>Ai0</u>	Part Number
HP USB Grey SmartCard CCID Keyboard (EMEA Only)		X	X		J7H70AA
HP USB Antimicrobial Business Slim Keyboard and Mouse (China Only)	X	X	X	X	Z9H50AA
HP USB Business Slim CCID SmartCard Keyboard	X	X	X	X	Z9H48AA
HP USB Business Slim (Grey) Keyboard (EMEA Only)	Х	X	X	X	Z9H49AA
HP USB Business Slim Keyboard	X	X	X	X	N3R87AA
HP USB Business Slim Keyboard and Mouse and Mousepad		X	X	X	T4E63AA
HP USB Collaboration Keyboard		X	X		Z9N38AA
HP USB Conferencing Keyboard	X	X	X	X	K8P74AA
HP USB Keyboard	X	X	X	X	QY776AA
HP USB Keyboard and Mouse Healthcare Edition	Х	X	X	X	1VD81AA
HP USB Premium Keyboard	X	X	X		Z9N40AA
HP USB PS/2 Washable Keyboard & Mouse	Х	X	X	X	BU207AA
HP Wireless Business Slim Keyboard and Mouse	Х	X	X	X	N3R88AA
HP Wireless Collaboration Keyboard		X	X		Z9N39AA
HP Wireless Premium Keyboard		X	X		Z9N41AA
HP PS/2 Business Slim Keyboard		X	X		N3R86AA
HP USB Grey v2 Mouse (EMEA only)	Х	X	X	X	Z9H74AA
HP USB Premium Mouse	Х	X	X	X	1JR32AA
HP PS/2 Mouse		X	X		QY775AA
HP USB 1000dpi Laser Mouse	Х	X	X	X	QY778AA
HP USB Mouse	Х	X	X	X	QY777AA
			-	-	
Communication Devices	<u>DM</u>	<u>SFF</u>	<u>MT</u>	<u>Ai0</u>	<u>Part Number</u>
Intel 9260 802.11ac non-vPro™ PCIe x1 Card		X	X		3TK89AA
Realtek 8822BE 802.11ac PCIe x1 Card		X	X		3TK90AA
System Memory	DM	<u>SFF</u>	MT	AiO	Part Number
HP 4GB DDR4-2666 DIMM		X	X		3TK85AA
HP 8GB DDR4-2666 DIMM		X	X		3TK87AA
HP 16GB DDR4-2666 DIMM		X	X		3TK83AA
HP 4GB DDR4-2666 SODIMM	X			X	3TK86AA
HP 8GB DDR4-2666 SODIMM	X			X	3TK88AA
HP 16GB DDR4-2666 SODIMM	X			X	3TK84AA



After Market Options

	0.4	CEE		A:0	Do at Name have
Multimedia Devices	<u>DM</u>	<u>SFF</u>	<u>MT</u>	<u>AiO</u>	Part Number
HP Business Headset v2	<u> </u>	X	X	X	T4E61AA
HP USB Business Speakers v2	X	X	X		N3R89AA
Г		1	71	1	
Security Devices	<u>DM</u>	<u>SFF</u>	<u>MT</u>	<u>AiO</u>	<u>Part Number</u>
HP Business PC Security Lock v3 Kit		X	X		3XJ17AA
HP Dual Head Keyed Cable Lock	X	X	X		T1A64AA
HP Keyed Cable Lock 10mm	X	X	X	X	T1A62AA
HP Master Keyed Cable Lock 10mm	X	X	X	X	T1A63AA
Stands and Accessories	DM	<u>SFF</u>	MT	<u>Ai0</u>	Part Number
HP B300 PC Mounting Bracket	Х				2DW53AA
HP B500 PC Mounting Bracket	X				2DW52AA
HP Quick Release Bracket 2	X			X	6KD15AA
HP Single Monitor Arm	X			X	BT861AA
HP ProOne 600/400 G4 VESA Plate				X	4CX33AA
HP ProOne G4 Height Adjustable Stand				X	4CX34AA
I/O Devices	DM	CEE	MT	A:0	Davt Number
	<u>DM</u>	<u>SFF</u>	<u>MT</u>	<u>AiO</u>	Part Number
HP DisplayPort Port Flex IO	<u> </u>	X	X		3TK72AA
HP HDMI Port Flex IO (400/600/800)	X	X	X		3TK74AA
HP Type-C USB 3.1 Gen2 Port Flex IO	X	X	X		3TK78AA
HP Type C USB 3.1 Gen2 Port Flex IO with 100W PD	X				6VF54AA
HP VGA Port Flex IO	X	X	X		3TK80AA
HP Serial Port Flex IO	X				3TK76AA
HP Internal Serial Port (600/705/800)		X	X		3TK82AA
HP PCIe x1 Parallel Port Card		X	X		N1M40AA

NOTE: For more detail on HP I/O Devices please refer to the HP FLEX IO Option Cards QuickSpecs. URL is: http://h20195.www2.hp.com/v2/GetDocument.aspx?docname=c06042607

Intel Optane Memory	DM	<u>SFF</u>	<u>MT</u>	<u>AiO</u>	Part Number
Intel Optane Memory 16GB (Cache)	X	Х	X	X	1WV97AA



Change Log

© Copyright 2019 HP Development Company, L.P. All rights reserved.

The information contained herein is subject to change without notice. The only warranties for HP products are set forth in the express limited warranty statements accompanying such products. Nothing herein should be construed as constituting an additional warranty. HP shall not be liable for technical or editorial errors or omissions contained herein. Microsoft and Windows are registered trademarks or trademarks of Microsoft Corporation in the U.S. and/or other countries. Intel, Celeron, Core, Pentium are registered trademarks of Intel Corporation or its subsidiaries in the U.S. and/or other countries. Bluetooth[®] is a trademark of its proprietor, used by HP, Inc. under license. USB Type-C[™] and USB-C[™] are trademarks of USB Implementers Forum. NVIDIA, GeForce and NVS are trademarks and/or registered trademarks of NVIDIA Corporation in the U.S. and other countries. AMD and Radeon are trademarks of Advanced Micro Devices, Inc. ENERGY STAR is a registered trademark owned by the U.S. Environmental Protection Agency. DisplayPort[™] and the DisplayPort[™] logo are trademarks owned by the Video Electronics Standards Association (VESA[®]) in the United States and other countries.

Date	Version History	Action	Description of Change
July 11, 2019	From v1 to v2	Update	Environmental tables for AiO/DM/MT update
July 17, 2019	From v2 to v3	Update	Intel [®] Core™ i5-9500 Processor removed from DM
July 30, 2019	From v3 to v4	Update	Trusted Platform Module (TPM) reference updated @ Security section
August 16, 2019	From v4 to v5	Update	Cable lock slot updated to Standard cable losck slot @ Call outs images Note added in AMO @ I/O devices section
August 19, 2019	From v5 to v6	Update	Bays specs, and references updated Disclaimer added to SFF call outs back image