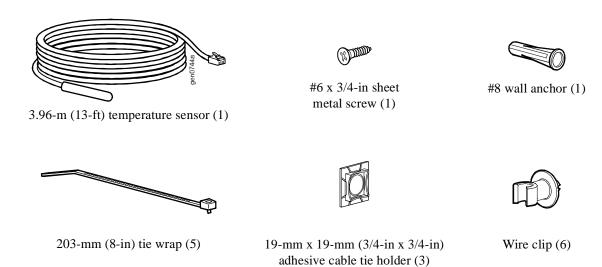


Temperature Sensor (AP9335T) Installation Instructions

Inventory



Installation

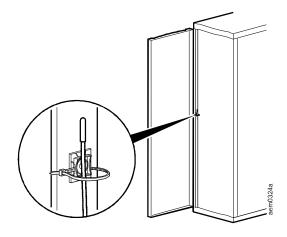


Caution: To avoid damaging the sensor, do not use a tie wrap or wire clip directly on the sensor when securing it. Use a tie wrap or wire clip, as shown in these instructions, about half an inch from the end of the sensor.

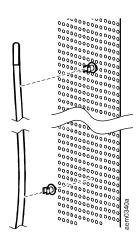


Note: Use adhesive cable tie holders, tie wraps, and wire clips to secure the sensor cable.

Vertical rail



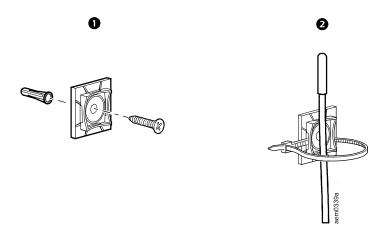
Door



Wall



Note: Drill a 4.76-mm (3/16-in) pilot hole for the wall anchor.





990-3505 11/2008